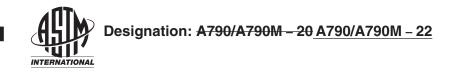
This document is not an ASTM standard and is intended only to provide the user of an ASTM standard an indication of what changes have been made to the previous version. Because it may not be technically possible to adequately depict all changes accurately, ASTM recommends that users consult prior editions as appropriate. In all cases only the current version of the standard as published by ASTM is to be considered the official document.



Standard Specification for Seamless and Welded Ferritic/Austenitic Stainless Steel Pipe¹

This standard is issued under the fixed designation A790/A790M; the number immediately following the designation indicates the year of original adoption or, in the case of revision, the year of last revision. A number in parentheses indicates the year of last reapproval. A superscript epsilon (ε) indicates an editorial change since the last revision or reapproval.

1. Scope*

1.1 This specification² covers seamless and straight-seam welded ferritic/austenitic steel pipe intended for general corrosive service, with particular emphasis on resistance to stress corrosion cracking. These steels are susceptible to embrittlement if used for prolonged periods at elevated temperatures.

1.2 Optional supplementary requirements are provided for pipe when a greater degree of testing is desired. These supplementary requirements call for additional tests to be made and, when desired, one or more of these may be specified in the order.

1.3 Appendix X1 of this specification lists the dimensions of welded and seamless stainless steel pipe as shown in ANSI B36.19. Pipe having other dimensions may be furnished provided such pipe complies with all other requirements of this specification.

1.4 The values stated in either SI units or inch-pound units are to be regarded separately as standard. Within the text, the SI units are shown in brackets. The values stated in each system may not be exact equivalents; therefore, each system shall be used independently of the other. Combining values from the two systems may result in non-conformance with the standard. The inch-pound units shall apply unless the M designation of this specification is specified in the order.

https://standards.iteh.ai/catalog/standards/sist/63dc9e80-234b-4ca8-9fac-dc87995cd1d0/astm-a790-a790m-22 Note 1—The dimensionless designator NPS (nominal pipe size) has been substituted in this standard for such traditional terms as nominal diameter, size, and nominal size.

1.5 This international standard was developed in accordance with internationally recognized principles on standardization established in the Decision on Principles for the Development of International Standards, Guides and Recommendations issued by the World Trade Organization Technical Barriers to Trade (TBT) Committee.

2. Referenced Documents

2.1 ASTM Standards:³

A370 Test Methods and Definitions for Mechanical Testing of Steel Products A923 Test Methods for Detecting Detrimental Intermetallic Phase in Duplex Austenitic/Ferritic Stainless Steels A941 Terminology Relating to Steel, Stainless Steel, Related Alloys, and Ferroalloys A999/A999M Specification for General Requirements for Alloy and Stainless Steel Pipe

*A Summary of Changes section appears at the end of this standard

¹ This specification is under the jurisdiction of ASTM Committee A01 on Steel, Stainless Steel and Related Alloys and is the direct responsibility of Subcommittee A01.10 on Stainless and Alloy Steel Tubular Products.

Current edition approved March 1, 2020 March 1, 2022. Published March 2020 March 2022. Originally approved in 1981. Last previous edition approved in 20192020 as A790/A790M – 19. A790/A790M – 20. DOI: 10.1520/A0790_A0790M-20.10.1520/A0790_A0790M-22.

² For ASME Boiler and Pressure Vessel Code applications see related Specification SA-790 in Section II of that Code.

³ For referenced ASTM standards, visit the ASTM website, www.astm.org, or contact ASTM Customer Service at service@astm.org. For *Annual Book of ASTM Standards* volume information, refer to the standard's Document Summary page on the ASTM website.

E213 Practice for Ultrasonic Testing of Metal Pipe and Tubing E309 Practice for Eddy Current Examination of Steel Tubular Products Using Magnetic Saturation E381 Method of Macroetch Testing Steel Bars, Billets, Blooms, and Forgings E426 Practice for Electromagnetic (Eddy Current) Examination of Seamless and Welded Tubular Products, Titanium, Austenitic Stainless Steel and Similar Alloys E527 Practice for Numbering Metals and Alloys in the Unified Numbering System (UNS) 2.2 ANSI Standards:⁴ **B1.20.1** Pipe Threads, General Purpose **B36.10** Welded and Seamless Wrought Steel Pipe **B36.19** Stainless Steel Pipe 2.3 SAE Standard:⁵ SAE J 1086 2.4 Other Standard:⁶ SNT-TC-1A Personal Qualification and Certification in Nondestructive Testing 2.5 AWS Standard:⁷ A5.9 Corrosion-Resisting Chromium and Chromium-Nickel Steel Welding Rods and Electrodes

3. Terminology

3.1 Definitions—For definitions of terms used in this specification refer to Terminology A941.

4. Ordering Information

4.1 Orders for material under this specification should include the following, as required, to describe the desired material adequately:

4.1.1 Quantity (feet, [metres], or number of lengths), and and site and a set of lengths).

4.1.2 Name of material (ferritic/austenitic steel pipe),

4.1.3 Process (seamless or welded),

4.1.4 Grade (see Table 1),

<u>ASTM A790/A790M-22</u>

https://standards.iteh.ai/catalog/standards/sist/63dc9e80-234b-4ca8-9fae-dc87995cd1d0/astm-a790-a790m-22 4.1.5 Size (NPS designator or outside diameter and schedule number of average wall thickness),

- 4.1.6 Length (specific or random) (see Section 11),
- 4.1.7 End finish (section on ends of Specification A999/A999M),
- 4.1.8 Optional requirements (product analysis, Section 9; hydrostatic test or nondestructive electric test, Section 14),

4.1.9 Test report required (section on certification of Specification A999/A999M),

4.1.10 Specification designation, and

4.1.11 Special requirements and any supplementary requirements selected.

5. General Requirements

5.1 Material furnished under this specification shall conform to the applicable requirements of the current edition of Specification A999/A999M unless otherwise provided herein.

⁴ Available from American National Standards Institute (ANSI), 25 W. 43rd St., 4th Floor, New York, NY 10036, http://www.ansi.org.

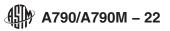
⁵ Available from Society of Automotive Engineers (SAE), 400 Commonwealth Dr., Warrendale, PA 15096-0001, http://www.sae.org.

⁶ Available from American Society for Nondestructive Testing (ASNT), P.O. Box 28518, 1711 Arlingate Ln., Columbus, OH 43228-0518, http://www.asnt.org.

⁷ Available from American Welding Society (AWS), 550 NW LeJeune Rd., Miami, FL 33126, http://www.aws.org.

TABLE 1 Heat Treatment

UNS			
Designation	Туре ^д	Temperature °F [°C	C] Quench
531200		1920–2010	Rapid cooling in water
		[1050–1100]	Taple coomig in tratel
S31260		1870-2010	Rapid cooling in air or water
		[1020-1100]	
31260		1870-2010	Rapid cooling in water or by
		[1020-1100]	other means
31500		1800–1900	Rapid cooling in air or water
		[980–1040]	
<u>S31500</u>		1800-1900	Rapid cooling in water or by
		[980–1040]	other means
531803		1870-2010	Rapid cooling in air or water
201000		[1020_1100]	
<u>531803</u>		<u>1870–2010</u>	Rapid cooling in water or by
S32003		[<u>1020–1100]</u> 1850–2050	other means Rapid cooling in air or water
552005		[1010–1120]	Rapid cooling in air or water
632003		1850–2050	Rapid cooling in water or by
02000		[1010–1120]	other means
32101		1870 [1020]	Quenched in water or rapidly
			cooled by other means
632101		1870 [1020]	Rapid cooling in water or by
			other means
332202		1870–1975	Rapid cooling in air or water
		[1020-1080]	
532202		1870–1975	Rapid cooling in water or by
		[1020-1080]	other means
332205	2205	1870–2010	Rapid cooling in air or water
		[1020_1100]	
532205	2205	1870-2010	Rapid cooling in water or by
		[1020-1100]	other means
S32304	2304	1700–1920	Rapid cooling in air or water
20004	0004	[925_1050]	Danid adaling in water or by
<u>532304</u>	2304	1700-1920	Rapid cooling in water or by other means
32506		[925-1050]	other means Rapid cooling in air or water
02000		1870-2050 [1020-1120]	Rapid cooling in air or water
632506		1870-2050	Rapid cooling in water or by
		[1020–1120]	other means
S32520		<u>1975–2050</u>	Rapid cooling in air or water
		[1080-1120]	
S32520		1975-2050	 Rapid cooling in water or by
		[1080-1120]	- other means
32550 adamds/sis	255 109e	1900 [1040] min	Rapid cooling in air or water
632550	255	1900 [1040] min	Rapid cooling in water or by
			other means
S32707		1975–2050	Rapid cooling in air or water
		[1080–1120]	
<u>S32707</u>		1975-2050	Rapid cooling in water or by
		[1080-1120]	other means
332750	2507	1880-2060	Rapid cooling in air or water
		[1025–1125]	
S32750	2507	1880-2060	Rapid cooling in water or by
		[1025-1125]	other means
332760		1960-2085	Rapid cooling in air or water
200700		[1070_1140]	Devidence'' '
532760		<u>1960–2085</u>	Rapid cooling in water or by
		[<u>1070–1140]</u> 1920–2100	other means
			Rapid cooling in air or water
532808			1 0
532808		[1050–1150]	
		[1050–1150] 1920–2100	Rapid cooling in water or by
532808 532808	320	[1050–1150] 1920–2100 [1050–1150]	Rapid cooling in water or by other means
532808	329	[1050–1150] <u>1920–2100</u> [1050–1150] 1700–1750	Rapid cooling in water or by
532808 532808 532900		[1050 1150] 1920-2100 [1050-1150] 1700 1750 [925 955]	Rapid cooling in water or by other means Rapid cooling in air or water
532808 532808	329 <u>329</u>	[<u>1050_1150]</u> 1920_2100 [<u>1050_1150]</u> 1700_1750 [925_955] 1700_1750	Rapid cooling in water or by other means Rapid cooling in air or water Rapid cooling in water or by
532808 532808 532900 532900		[1050-1150] 1920-2100 [1050-1150] 1700-1750 [925-955] 1700-1750 [925-955]	Rapid cooling in water or by other means Rapid cooling in air or water Rapid cooling in water or by other means
532808 532808 532900		[1050-1150] 1920-2100 [1050-1150] 1700-1750 [925-955] 1700-1750 [925-955] 1870-2100	Rapid cooling in water or by other means Rapid cooling in air or water Rapid cooling in water or by
532808 532808 532900 532900 532900 532906		[1050-1150] 1920-2100 [1050-1150] 1700-1750 [925-955] 1700-1750 [925-955] 1870-2100 [1020-1150]	Rapid cooling in water or by other means Rapid cooling in air or water Rapid cooling in water or by other means Rapid cooling in air or water
532808 532808 532900 532900		[1050_1150] 1920_2100 [1050_1150] 1700_1750 [925_955] 1700_1750 [925_955] 1870_2100 [1020_1150] 1870_2100	Rapid cooling in water or by other means Rapid cooling in air or water Rapid cooling in water or by other means Rapid cooling in air or water Rapid cooling in water or by
532808 532808 532900 532900 532900 532906		[1050-1150] 1920-2100 [1050-1150] 1700-1750 [925-955] 1700-1750 [925-955] 1870-2100 [1020-1150] 1870-2100 [1020-1150]	Rapid cooling in water or by other means Rapid cooling in air or water Rapid cooling in water or by other means Rapid cooling in air or water
532808 532808 532900 532900 532906 532906		[1050-1150] 1920-2100 [1050-1150] 1700-1750 [925-955] 1700-1750 [925-955] 1870-2100 [1020-1150] 1870-2100 [1020-1150] 1820-1880	Rapid cooling in water or by other means Rapid cooling in air or water Rapid cooling in water or by other means Rapid cooling in air or water Rapid cooling in water or by other means
532808 532808 532900 532900 532906 532906		[1050-1150] 1920-2100 [1050-1150] 1700-1750 [925-955] 1700-1750 [925-955] 1870-2100 [1020-1150] 1870-2100 [1020-1150]	Rapid cooling in water or by other means Rapid cooling in air or water Rapid cooling in water or by other means Rapid cooling in air or water Rapid cooling in water or by other means



UNS Designation	Туре ^А	Temperature °F [°C]	Quench
S39274		1920–2060 [1050–1125]	Rapid cooling in air or water
S39274		1920–2060	Rapid cooling in water or by
000271		[1050–1125]	other means
S39277		1975-2155	Rapid cooling in air or water
		[1080-1180]	
S39277		1975-2155	Rapid cooling in water or by
		[1080-1180]	other means
S81921		1760-2010	Rapid cooling in air or water
		[960–1100]	
S81921		1760-2010	Rapid cooling in water or by
		[960-1100]	other means
S82011		1850–2050	Rapid cooling in air or water
		[1010–1120]	
<u>S82011</u>		1850-2050	Rapid cooling in water or by
		[1010–1120]	other means
S82121		1830–2010	Rapid cooling in air or water
		[1000–1100]	
S82121		1830-2010	Rapid cooling in water or by
		[1000–1100]	other means
S82441		1870 [1020]	Rapid cooling in air or water
S82441		1870 [1020]	Rapid cooling in water or by
			other means
S83071		1830-2100	Rapid cooling in water or by
		[1000–1150]	other means

^{*A*} Common name, not a trademark, widely used, not associated with any one producer. 329 is an AISI number.

6. Materials and Manufacture

6.1 Manufacture:

6.1.1 The pipe shall be made by the seamless or an automatic welding process, with no addition of filler metal in the welding operation.

6.1.2 At the manufacturer's option, pipe may be either hot-finished or cold-finished.

6.1.3 The pipe shall be pickled free of scale. When bright annealing is used, pickling is not necessary.

6.2 Discard—A sufficient discard shall be made from each ingot to secure freedom from injurious piping and undue segregation.

6.3 Unless otherwise stated in the order, all pipe shall be furnished in the heat-treated condition as shown in Table 1.

6.3.1 For seamless pipe, as an alternate to final heat treatment in a continuous furnace or batch-type furnace, immediately following hot forming while the temperature of the pipes is not less than the specified minimum solution treatment temperature, pipes shall be individually quenched in water or rapidly cooled by other means, except for UNS S32950, which shall be air cooled.

6.3.2 If the purchaser desires pipe without heat treatment subsequent to welding, the purchase order shall specify the following condition:

6.3.2.1 No final heat treatment of pipe fabricated from plate that has been heat treated as required by Table 1 for the particular grade is required, *provided a sample of that heat of finished pipe or material representative of that heat of pipe as a prolongation of the weld passes the Test Methods A923 Method B or C (See Note 2)*, including base metal, weld metal, and heat affected zone per heat. Each pipe supplied under this requirement shall be stenciled with the suffix "HT-O."

6.3.2.2 For materials not listed in Table 3 of Test Methods A923, the HT-O provision does not apply.

NOTE 2-The Test Methods A923 test method (B or C) is at the manufacturer's option, unless otherwise specified by the purchaser.

7. Chemical Composition

7.1 The steel shall conform to the chemical requirements as prescribed in Table 2.

TABLE 2 Chemical Requirements^A

S31200 S31260 S31500		0.030				Si	Ni	Cr	Мо	Ν	Cu	Others
201500		0.030	2.00 1.00	0.045 0.030	0.030 0.030	1.00 0.75	5.5–6.5 5.5–7.5	24.0–26.0 24.0–26.0	1.20–2.00 2.5–3.5	0.14–0.20 0.10–0.30	0.20–0.80	0.10- 0.50
531500		0.030	1.20-2.00	0.030	0.030	1.40-2.00	4.2–5.2	18.0–19.0	2.50-3.00	0.05–0.10		0.50
S31803		0.030	2.00	0.030	0.020	1.00	4.5-6.5	21.0-23.0	2.5-3.5	0.08-0.20		
S32003		0.030	2.00	0.030	0.020	1.00	3.0-4.0	19.5–22.5	1.50-2.00	0.14-0.20		
S32101		0.040	4.0-6.0	0.040	0.030	1.00	1.35-1.70	21.0-22.0	0.10-0.80	0.20-0.25	0.10-0.80	
S32202		0.030	2.00	0.040	0.010	1.00	1.00-2.80	21.5-24.0	0.45	0.18-0.26		
S32205	2205	0.030	2.00	0.030	0.020	1.00	4.5-6.5	22.0-23.0	3.0-3.5	0.14-0.20		
S32304	2304	0.030	2.50	0.040	0.040	1.00	3.0-5.5	21.5-24.5	0.05-0.60	0.05-0.20	0.05-0.60	
S32506		0.030	1.00	0.040	0.015	0.90	5.5-7.2	24.0-26.0	3.0-3.5	0.08-0.20		W
												0.05– 0.30
532520		0.030	1.5	0.035	0.020	0.80	5.5-8.0	24.0-26.0	3.0-5.0	0.20-0.35	0.5-3.00	
S32550	255	0.04	1.50	0.040	0.030	1.00	4.5-6.5	24.0-27.0	2.9-3.9	0.10-0.25	1.50-2.50	
S32707		0.030	1.50	0.035	0.010	0.50	5.5-9.5	26.0-29.0	4.0-5.0	0.30-0.50	1.0	Co
												0.5-
												2.0
S32750 ^D	2507	0.030	1.20	0.035	0.020	0.80	6.0-8.0	24.0-26.0	3.0-5.0	0.24–0.32	0.5	
S32760 ^E		0.030	1.00	0.030	0.010	1.00	6.0-8.0	24.0-26.0	3.0-4.0	0.20-0.30	0.50-1.00	
												0.50-
												1.00
S32808		0.030	1.10	0.030	0.010	0.50	7.0-8.2	27.0–27.9	0.80-1.20	0.30-0.40		W
												2.10-
												2.50
S32900	329	0.08	1.00	0.040	0.030	0.75	2.5-5.0	23.0-28.0	1.00-2.00			
S32906		0.030	0.80-1.50	0.030	0.030	0.80	5.8-7.5	28.0-30.0	1.50-2.60	0.30-0.40	0.80	
S32950		0.030	2.00	0.035	0.010	0.60	3.5-5.2	26.0-29.0	1.00-2.50	0.15-0.35		
533207		0.030	1.50	0.035	0.010	0.80	6.0-9.0	29.0-33.0	3.0-5.0	0.40-0.60	1.0	
S39274		0.030	1.00	0.030	0.020	0.80	6.0-8.0	24.0-26.0	2.5–3.5	0.24–0.32	0.20-0.80	
												1.50-
S39277		0.025	0.80	0.025	0.002	0.80	6.5-8.0	24.0-26.0	3.0-4.0	0.23-0.33	1 00 0 00	2.50 W
539277		0.025	0.80	0.025	0.002	0.80	0.5-8.0	24.0-20.0	3.0-4.0	0.23-0.33	1.20-2.00	0.8–
												0.8–
S81921		0.030	2.00-4.00	0.040	0.030	1.00	2.00-4.00	19.0-22.0	1.00-2.00	0.14–0.20		
S82011		0.030	2.00-4.00	0.040	0.030	1.00	2.00-4.00	20.5-23.5	0.10-2.00	0.14-0.20	0.50	
S82121		0.030	2.0-3.0	0.040	0.020	1.00	2.00-2.00	20.5-23.5 21.0-23.0	0.10-1.00	0.15-0.27	0.30	
S82441		0.035	2.5-4.0	0.040	0.005	0.70	2.00-4.00	23.0-25.0	1.00-2.00	0.15-0.25	0.20-1.20	
S83071		0.030	2.5-4.0		0.005	0.50 A	6.0-8.0	29.0-25.0	3.0-4.0	0.20-0.30	0.10-0.80	

^A Maximum, unless a range or minimum is indicated. Where ellipses (...) appear in this table, there is no minimum and analysis for the element need not be determined or reported.

^B New designation established in accordance with Practice E527 and SAE J 1086.

^C Common name, not a trademark, widely used, not associated with any one producer. 329 is an AISI number.

^{*D*} % Cr + 3.3 × % Mo + 16 × % N \ge 41.

 $^{\textit{E}}$ % Cr + 3.3 \times (% Mo + 0.5 %W) + 16 \times % N \geq 41.

8. Heat Analysis

8.1 An analysis of each heat of steel shall be made by the steel manufacturer to determine the percentages of the elements specified.

9. Product Analysis

9.1 At the request of the purchaser's inspector, an analysis of one billet or one length of flat-rolled stock from each heat, or two pipes from each lot, shall be made by the manufacturer. A lot of pipe shall consist of the following number of lengths of the same size and wall thickness from any one heat of steel:

NPS Designator

Under 2 2 to 5, incl 6 and over Lengths of Pipe in Lot

400 or fraction thereof 200 or fraction thereof 100 or fraction thereof

9.2 The results of these analyses shall be reported to the purchaser or the purchaser's representative and shall conform to the requirements specified in Section 7.

9.3 If the analysis of one of the tests specified in 8.1 or 9.1 does not conform to the requirements specified in Section 7, an analysis of each billet or pipe from the same heat or lot may be made, and all billets or pipe conforming to the requirements shall be accepted.

10. Tensile and Hardness Properties

10.1 The material shall conform to the tensile and hardness properties prescribed in Table 3.

11. Lengths

11.1 Pipe lengths shall be in accordance with the following regular practice:

11.1.1 Unless otherwise agreed upon, all sizes from NPS $\frac{1}{8}$ to and including NPS 8 are available in a length up to 24 ft (see Note 3) with the permissible range of 15 to 24 ft (see Note 3). Short lengths are acceptable and the number and minimum length shall be agreed upon between the manufacturer and the purchaser.

Note 3—This value applies when the inch-pound designation of this specification is the basis of purchase. When the M designation of this specification is the basis of purchase, the corresponding metric value(s) shall be agreed upon between the manufacturer and purchaser.

11.1.2 If definite cut lengths are desired, the lengths required shall be specified in the order. No pipe shall be less than the specified length and no more than $\frac{1}{4}$ in. [6 mm] over it.

11.1.3 No jointers are permitted unless otherwise specified.

12. Workmanship, Finish, and Appearance Cument Preview

12.1 The finished pipes shall be reasonably straight and shall have a workmanlike finish. Imperfections may be removed by grinding, provided the wall thicknesses are not decreased to less than that permitted, in the Permissible Variations in Wall Thickness Section of Specification A999/A999M.

13. Mechanical Tests Required

13.1 *Transverse or Longitudinal Tension Test*—One tension test shall be made on a specimen for lots of not more than 100 pipes. Tension tests shall be made on specimens from 2 pipes for lots of more than 100 pipes.

13.2 *Mechanical Testing Lot Definition*—The term *lot* for mechanical tests applies to all pipe of the same nominal size and wall thickness (or schedule) that is produced from the same heat of steel and subjected to the same finishing treatment as defined as follows:

13.2.1 Where the heat treated condition is obtained, consistent with the requirements of 6.3, in a continuous heat treatment furnace or by directly obtaining the heat treated condition by quenching after hot forming, the lot shall include all pipe of the same size and heat, heat treated in the same furnace at the same temperature, time at heat, and furnace speed or all pipe of the same size and heat, hot formed and quenched in the same production run.

13.2.2 Where final heat treatment is obtained, consistent with the requirements of 6.3, in a batch-type heat-treatment furnace equipped with recording pyrometers and automatically controlled within a 50 °F [30 °C] or smaller range, the lot shall be the larger of (*a*) each 200 ft [60 m] or fraction thereof or (*b*) that pipe heat treated in the same batch furnace charge.

13.2.3 Where the final heat treatment is obtained, consistent with the requirements of 6.3, in a batch-type heat-treatment furnace not equipped with recording pyrometers and automatically controlled within a 50 $^{\circ}$ F [30 $^{\circ}$ C] or smaller range, the term *lot* for mechanical tests applies to the pipe heat treated in the same batch furnace charge, provided that such pipe is of the same nominal size and wall thickness (or schedule) and is produced from the same heat of steel.

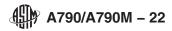


TABLE 3 Tensile and Hardness Requirements

UNS	ТуреА	Tensile Strength,	Yield Strength,	Elongation in 2 in. or	Hardness, max	
Designation	туре	min, ksi [MPa]	min, ksi [MPa]		HBW	HRC
S31200		100 [690]	65 [450]	25	280	
S31260				25		
		100 [690]	65 [450]			
S31500		92 [630]	64 [440]	30	290	30
S31803		90 [620]	65 [450]	25	290	30
S32003						
t ≤ 0.187 in.		100 [690]	70 [485]	25	290	30
[5.00 mm]						
t >		95 [655]	65 [450]	25	290	30
0.187 in.		[]				
[5.00 mm]						
S32101						
t≤		101 [700]	77 [530]	30	290	
0.187 in.						
[5.00 mm]						
		04 [050]	05 [450]	22	000	
t >		94 [650]	65 [450]	30	290	
0.187 in.						
[5.00 mm]						
S32202		94 [650]	65 [450]	30	290	30
	0005					
S32205	2205	95 [655]	65 [450]	25	290	30
S32304	2304	87 [600]	58 [400]	25	290	30
S32506		90 [620]	65 [450]	18	302	32
S32520				25		
		112 [770]	80 [550]		310	
S32550	255	110 [760]	80 [550]	15	297	31
S32707		133 [920]	101 [700]	25	318	34
S32750	2507	116 [800]	80 [550]	15	300	32
	2307					
S32760 ^B		109 [750]	80 [550]	25	310	32
S32808						
t <		116 [800]	80 [550]	15	310	32
0.40 in.					010	0L
[10 mm]						
$t \ge$		101 [700]	72 [500]	15	310	32
0.40 in.		POT FOUL		uunii (
[10 mm]						
S32900	329	90 [620]	70 [485]	20	271	28
S32906						
t <		116 [800]	94 [650]	25	300	32
		110 [000]	54 [656]	25	000	02
0.40 in.						
[10 mm]						
$t \ge$		109 [750]	80 [550]	25	300	32
[10 mm]						
S32950		100 [690]	70 [480]	20	290	30
S33207						
t<		138 [950]	112 [770]	15	336	36
		100 [900]	112 [770]	15	000	50
0.157 in.						
[4 mm]						
$t \ge$		123 [850]	101 [700]	15	336	36
0.157 in.		1	1	-		
[4 mm]						
S39274		116 [800]	80 [550]	15	310	32
S39277		120 [825]	90 [620]	25	290	30
S81921		90 [620]	65 [450]	25	290	30
S82011		101 [700]	75 [515]	30	293	31
			[0.0]			.
t <						
t < 0.187 in.						
t < 0.187 in. [5.00 mm]						
t < 0.187 in.		95 [655]	65 [450]	30	293	31
t < 0.187 in. [5.00 mm] t ≥		95 [655]	65 [450]	30	293	31
t < 0.187 in. [5.00 mm] t \ge 0.187 in.		95 [655]	65 [450]	30	293	31
t < 0.187 in. [5.00 mm] t ≥ 0.187 in. [5.00 mm]						
t < 0.187 in. [5.00 mm] t ≥ 0.187 in. [5.00 mm]		95 [655] 94 [650]	65 [450] 65 [450]	30 25	293 286	31 30
t < 0.187 in. [5.00 mm] t ≥ 0.187 in. [5.00 mm] S82121						
t < 0.187 in. [5.00 mm] t ≥ 0.187 in. [5.00 mm] S82121 S82441		94 [650]	65 [450]	25	286	30
t < 0.187 in. [5.00 mm] t ≥ 0.187 in. [5.00 mm] S82121 S82441 t <						
t < 0.187 in. [5.00 mm] t ≥ 0.187 in. [5.00 mm] S82121 S82441		94 [650]	65 [450]	25	286	30
t < 0.187 in. [5.00 mm] t ≥ 0.187 in. [5.00 mm] S82121 S82441 t < 0.4 in.		94 [650]	65 [450]	25	286	30
0.187 in. [5.00 mm] t ≥ 0.187 in. [5.00 mm] S82121 S82441 t < 0.4 in. [10 mm]		94 [650] 107 [740]	65 [450] 78 [540]	25 25	286 290	30
$\begin{array}{l} t < \\ 0.187 \text{ in.} \\ [5.00 \text{ mm}] \\ t \ge \\ 0.187 \text{ in.} \\ [5.00 \text{ mm}] \\ \text{S82121} \\ \text{S82441} \\ t < \\ 0.4 \text{ in.} \\ [10 \text{ mm}] \\ t \ge \end{array}$		94 [650]	65 [450]	25	286	30
$\begin{array}{l} t < \\ 0.187 \text{ in.} \\ [5.00 \text{ mm}] \\ t \ge \\ 0.187 \text{ in.} \\ [5.00 \text{ mm}] \\ \text{S82121} \\ \text{S82441} \\ t < \\ 0.4 \text{ in.} \\ [10 \text{ mm}] \\ t \ge \\ 0.4 \text{ in.} \end{array}$		94 [650] 107 [740]	65 [450] 78 [540]	25 25	286 290	30
$\begin{array}{l} t < \\ 0.187 \text{ in.} \\ [5.00 \text{ mm}] \\ t \ge \\ 0.187 \text{ in.} \\ [5.00 \text{ mm}] \\ \text{S82121} \\ \text{S82441} \\ t < \\ 0.4 \text{ in.} \\ [10 \text{ mm}] \\ t \ge \end{array}$		94 [650] 107 [740]	65 [450] 78 [540]	25 25	286 290	30

^A Common name, not a trademark, widely used, not associated with any one producer. 329 is an AISI number.
 ^B Prior to A790/A790M – 04, the tensile strength value for UNS 32760 was 109–130 ksi [750–895 MPa].