

Edition 1.0 2009-12

# INTERNATIONAL STANDARD





# THIS PUBLICATION IS COPYRIGHT PROTECTED

#### Copyright © 2009 IEC, Geneva, Switzerland

All rights reserved. Unless otherwise specified, no part of this publication may be reproduced or utilized in any form or by any means, electronic or mechanical, including photocopying and microfilm, without permission in writing from either IEC or IEC's member National Committee in the country of the requester.

If you have any questions about IEC copyright or have an enquiry about obtaining additional rights to this publication, please contact the address below or your local IEC member National Committee for further information.

IEC Central Office 3, rue de Varembé CH-1211 Geneva 20 Switzerland

Email: inmail@iec.ch Web: www.iec.ch

#### About the IEC

The International Electrotechnical Commission (IEC) is the leading global organization that prepares and publishes International Standards for all electrical, electronic and related technologies.

#### **About IEC publications**

The technical content of IEC publications is kept under constant review by the IEC. Please make sure that you have the latest edition, a corrigenda or an amendment might have been published.

■ Catalogue of IEC publications: www.iec.ch/searchpub

The IEC on-line Catalogue enables you to search by a variety of criteria reference number, text, technical committee,...). It also gives information on projects, withdrawn and replaced publications,

■ IEC Just Published: www.iec.ch/online news/justpub

Stay up to date on all new IEC publications. Just Published details wice a month all new publications released. Available on-line and also by email.

Electropedia: www.electropedia.org

The world's leading online dictionary of electronic and electrical terms containing more than 20 000 terms and definitions in English and French, with equivalent terms in additional languages. Also known as the International Electrotechnical Vocabulary online.

 Customer Service Centre: <a href="https://www.iec.ch/webstore/custserv">www.iec.ch/webstore/custserv</a>
If you wish to give us your feedback on this publication or need further assistance, please visit the Customer Service Centre FAQ or contact us:

Email: csc@iec.ch Tel.: +41 22 919 02 11 Fax: +41 22 919 03 00




Edition 1.0 2009-12

# INTERNATIONAL STANDARD



Fibre optic active components and devices – Package and interface standards – Part 15: Discrete vertical cavity surface emitting laser packages



INTERNATIONAL ELECTROTECHNICAL COMMISSION

PRICE CODE



ICS 33.180.20

ISBN 978-2-88910-630-1

# CONTENTS

FOF	REWC	DRD	4				
INT	RODL	JCTION	6				
1	Scop	e and object	7				
2	Norm	native references	7				
3	Terms, definitions and abbreviations						
	3.1	Terms and definitions					
	3.1	Abbreviations					
4		sification					
	Specification of the optical interface						
5			0				
	5.1	General	8				
	5.2		ة م				
6	5.3	ifications of electrical interfacesifications of electrical interfaces	٥				
6			٥				
	6.1 6.2	General					
		Electrical interface specifications for VCSEL TO CAN packages					
		6.2.1 General	9				
		6.2.2 Numbering of electrical terminals	9				
		6.2.3 Electrical terminals assignment	9				
	6.3	Electrical interface specifications for VCSEL TOSA package with an LC connector	10				
		6.3.1 General	10 10				
		6.3.2 Numbering of electrical terminals					
		6.3.3 Electrical terminal assignment					
	6.4 Electrical interface specifications for VCSEL TOSA package with an SC						
	<b>U</b>	connector	10				
		6.4.1 General	10				
		6.4.2 Numbering of electrical terminals	10				
		6.4.3 Electrical terminal assignment	11				
7	Outlir	ne (	11				
	7.1/	General	11				
	7.2	Outline of VCSEL TO CAN packages	11				
		7.2.1 Drawings of case outline	11				
		7.2.2 Dimensions of VCSEL TO CAN packages	12				
	7.3	Outlines of VCSEL TOSA package with an LC connector	13				
		7.3.1 Drawings of case outline	13				
		7.3.2 Dimensions of VCSEL TOSA package with an LC connector	13				
		7.3.3 Optical receptacle LC style	14				
	7.4	Outlines of VCSEL TOSA package with an SC connector	14				
		7.4.1 Drawings of case outline	14				
		7.4.2 Dimensions of VCSEL TOSA package with a SC connector	14				
		7.4.3 Optical receptacle SC style	15				
	7.5	Outlines of VCSEL pigtail package	15				
		7.5.1 Drawings of case outline	15				
		7.5.2 Dimensions of VCSEL pigtail package	15				
		7.5.3 Optical connectors	16				
Bibl	iograp	phy	17				

Figure 1 – Electrical terminal numbering assignments of 3-pin and 4-pin types TO CAN packages (viewed from bottom with pins)9
Figure 2 – Electrical terminal numbering assignments of 3-pin and 4-pin type TOSA packages with a LC connector (viewed from bottom with pins)10
Figure 3 – Electrical terminal numbering assignments of 3-pin and 4-pin type TOSA packages with an SC connector (viewed from bottom with pins)11
Figure 4 – Schematic diagrams and pin-out of VCSEL TO CANs with a flat window, with a ball lens, and with a tilted window
Figure 5 – Schematic diagram of VCSEL TOSA package with a LC connector
Figure 6 – Schematic diagram of VCSEL TOSA package with an SC connector14
Figure 7 – Schematic diagram and pin-out of VCSEL pigtail package15
Table 1 – Pin-function definitions of the 4-pin type VCSEL TO CAN packages9
Table 2 – Pin-function definitions of the 3-pin type VCSEL TO CAN packages10
Table 3 – Dimension of VCSEL TO CANs with a flat window, a ball lens and a tilted window
Table 4 – Dimension of VCSEL TOSA package with an LC connector
Table 5 – Dimension of VCSEL TOSA package with a SC connector
Table 6 – Dimension of VCSEL pigtail package
(standardx itch.ai)
<u>II</u> 2148-1 2009
https://standards.iteh.uk-at.uk-/standards/sta
62/48/13-2009

#### INTERNATIONAL ELECTROTECHNICAL COMMISSION

# FIBRE OPTIC ACTIVE COMPONENTS AND DEVICES – PACKAGE AND INTERFACE STANDARDS –

## Part 15: Discrete vertical cavity surface emitting laser packages

#### **FOREWORD**

- 1) The International Electrotechnical Commission (IEC) is a worldwide organization for standardization comprising all national electrotechnical committees (IEC National Committees). The object of IEC is to promote international co-operation on all questions concerning standardization in the electrical and electronic fields. To this end and in addition to other activities, IEC publishes International Standards, Technical Specifications, Technical Reports, Publicly Available Specifications (PAS) and Guides (hereafter referred to as "IEC Publication(s)"). Their preparation is entrusted to technical committees; any IEC National Committee interested in the subject dealt with may participate in this preparatory work. International, governmental and non-governmental organizations liaising with the IEC also participate in this preparation. IEC collaborates closely with the International Organization for Standardization (ISO) in accordance with conditions determined by agreement between the two organizations.
- 2) The formal decisions or agreements of IEC on technical matters express, as nearly as possible, an international consensus of opinion on the relevant subjects since each technical committee has representation from all interested IEC National Committees.
- 3) IEC Publications have the form of recommendations for international use and are accepted by IEC National Committees in that sense. While all reasonable efforts are made to ensure that the technical content of IEC Publications is accurate, IEC cannot be held responsible for the way in which they are used or for any misinterpretation by any end user.
- 4) In order to promote international uniformity, IEC National Committees undertake to apply IEC Publications transparently to the maximum extent possible in their national and regional publications. Any divergence between any IEC Publication and the corresponding national or regional publication shall be clearly indicated in the latter
- 5) IEC itself does not provide any attestation of conformity Independent certification bodies provide conformity assessment services and, in some areas, access to IEC marks of conformity. IEC is not responsible for any services carried out by independent certification bodies.
- 6) All users should ensure that they have the latest edition of this publication.
- 7) No liability shall attach to VEC or its directors, employees, servants or agents including individual experts and members of its technical committees and IEC National Committees for any personal injury, property damage or other damage or any nature whatsoever, whether direct or indirect, or for costs (including legal fees) and expenses arising out of the publication, use of, or reliance upon, this IEC Publication or any other IEC Publications.
- 8) Attention is drawn to the Normative references cited in this publication. Use of the referenced publications is indispensable for the correct application of this publication.
- 9) Attention is drawn to the possibility that some of the elements of this IEC Publication may be the subject of patent rights. IEC shall not be held responsible for identifying any or all such patent rights.

International Standard IEC 62148-15 has been prepared by subcommittee 86C: Fibre optic systems and active devices, of IEC technical committee 86: Fibre optics.

This standard is to be read in conjunction with IEC 62148-1.

The text of this standard is based on the following documents:

FDIS	Report on voting
86C/928/FDIS	86C/934/RVD

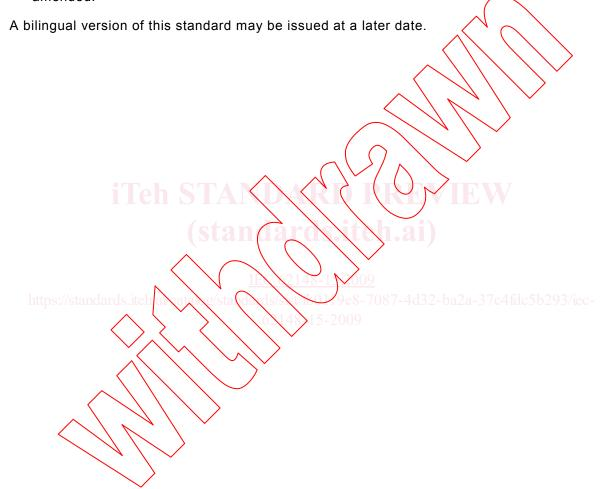
Full information on the voting for the approval of this standard can be found in the report on voting indicated in the above table.

This publication has been drafted in accordance with the ISO/IEC Directives, Part 2.

A list of all parts of the IEC 62148 series, published under the general title *Fibre optic active components and devices – Package and interface standards,* can be found on the IEC website.

The committee has decided that the contents of this publication will remain unchanged until the maintenance result date indicated on the IEC web site under "http://webstore.iec.ch" in the data related to the specific publication. At this date, the publication will be

- · reconfirmed,
- withdrawn,
- · replaced by a revised edition, or
- amended.



# INTRODUCTION

Fibre optic laser devices are used to convert electrical signals into optical signals. This standard covers the physical dimension and interface for the discrete vertical cavity surface emitting laser (VCSEL) packages.



# FIBRE OPTIC ACTIVE COMPONENTS AND DEVICES – PACKAGE AND INTERFACE STANDARDS –

# Part 15: Discrete vertical cavity surface emitting laser packages

# 1 Scope and object

This part of IEC 62148 covers the physical dimension and interface specifications for the discrete vertical cavity surface emitting laser (VCSEL) devices in optical telecommunication and optical data transmission applications.

The object of this standard is to adequately specify the physical requirements of VCSEL devices that will enable mechanical interchangeability of laser devices or transmitters complying with this standard both at the printed circuit wiring board and for any panel-mounting requirement.

#### 2 Normative references

The following referenced documents are indispensable for the application of this document. For dated references, only the edition cited applies. For undated references, the latest edition of the referenced document (including any amendments) applies.

IEC 60793-2 (all parts), Optical fibres - Part 2: Product specifications

IEC 60874 (all parts), Connectors for optical fibres and cables

IEC 61754 (all parts), Fibre optic connector interfaces

IEC 61754-20, Fibre optic connector interfaces – Part 20: Type LC connector family

IEC 61754-4-1. Fibre optic connector interfaces – Part 4-1: Type SC connector family – Simplified receptacle SC-PC connector interfaces

IEC 62148-1, Fibre optic active components and devices – Package and interface standards – Part 1: General and guidance

ITU-T Recommendation G.652: Characteristics of a single-mode optical fibre and cable

#### 3 Terms, definitions and abbreviations

For the purposes of this document, the following terms, definitions and abbreviations apply.

#### 3.1 Terms and definitions

#### 3.2

#### piqtail package

package type of photonic devices, which has a length of fibre attachment for both optical input and output ports

#### 3.3 Abbreviations

VCSEL vertical cavity surface emitting laser

PD photodiode

TOSA transmitter optical subassembly

TO transistor outline

CAN airtight sealed metal container (IEC 60747-1:2006)

#### 4 Classification

This part of IEC 62148, which gives the physical dimension and interface specifications for the discrete vertical cavity surface emitting laser devices, specifies the interface of types 1 and 3 modules with direct solderable type electrical terminals.

Fibre optic transceiver modules are classified into 5 types of forms according to the combination of mating types of electrical and optical interfaces. Details are described in IEC 62148-1. The 5 types are as follows:

- Type 1: fibre optic connector interface with direct solderable type electrical terminals.
- Type 2: fibre optic connector interface with plug-in type electrical terminals.
- Type 3: fibre optic pigtail interface with direct solderable type electrical terminals.
- Type 4: fibre optic pigtail interface with plug-in type electrical terminals
- Type 5: modules are not classified into type 1 type 4. (A typical example is a module that has both electrical connectors and non-connector type terminals as an electrical interface, such as a coaxial connector for signal and lead terminals for the power supply.)

# 5 Specification of the optical interface

#### 5.1 General

The purpose of this standard is to adequately specify the physical requirements of a VCSEL device that will enable mechanical interchangeability of laser devices or transmitters to this specification both at the printed circuit board and for any panel mounting requirement.

# 5.2 Optical connector interface (type 1)

This standard applies to LC and SC optical connector interfaces. Detailed dimensions of the optical receptacle are specified in IEC 61754-20 and IEC 61754-4-1.

# 5.3 Pigtail interface (type 3)

All optical fibres defined in IEC 60793-2 series and ITU-T Recommendation G.652 are applicable.

All optical connectors defined in IEC 60874 series are applicable, if a pigtail is to be terminated with an optical connector.

#### 6 Specifications of electrical interfaces

# 6.1 General

Specifications for the electrical interface of VCSEL TO CAN, TOSA and VCSEL pigtail packages are described as follows.

## 6.2 Electrical interface specifications for VCSEL TO CAN packages

#### 6.2.1 General

The electrical interface in this standard defines only the basic functionality of each pin.

# 6.2.2 Numbering of electrical terminals

Pin numbering assignments are shown in Figure 1 (electrical terminals viewed from the bottom of the package module with pins underneath).

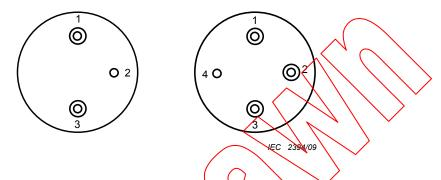


Figure 1 – Electrical terminal numbering assignments of 3-pin and 4-pin types TO CAN packages (viewed from bottom with pins)

# 6.2.3 Electrical terminals assignment

Table 1 - Pin-function definitions of the 4-pin type VCSEL TO CAN packages

Pin number	Function (VCSEL with a monitor photodiode)						
s:/standards.	Common cathode	Common anode 32-58	Float/c4fdc5b293/				
1	VCSEL anode	VCSEL cathode	VCSEL anode				
2	VCSEL cathode / PD anode	VCSEL anode / PD cathode	VCSEL cathode				
3	PD cathode	PD anode	PD cathode				
4	Ground / case (option)	Ground / case (option)	PD anode / Case				