

Edition 1.0 2010-08

# INTERNATIONAL STANDARD





## THIS PUBLICATION IS COPYRIGHT PROTECTED

## Copyright © 2010 IEC, Geneva, Switzerland

All rights reserved. Unless otherwise specified, no part of this publication may be reproduced or utilized in any form or by any means, electronic or mechanical, including photocopying and microfilm, without permission in writing from either IEC or IEC's member National Committee in the country of the requester.

If you have any questions about IEC copyright or have an enquiry about obtaining additional rights to this publication, please contact the address below or your local IEC member National Committee for further information.

IEC Central Office 3, rue de Varembé CH-1211 Geneva 20 Switzerland

Email: inmail@iec.ch Web: www.iec.ch

#### About the IEC

The International Electrotechnical Commission (IEC) is the leading global organization that prepares and publishes International Standards for all electrical, electronic and related technologies.

## **About IEC publications**

The technical content of IEC publications is kept under constant review by the IEC. Please make sure that you have the latest edition, a corrigenda or an amendment might have been published.

■ Catalogue of IEC publications: <u>www.iec.ch/searchpub</u>

The IEC on-line Catalogue enables you to search by a variety of criteria reference number, text, technical committee,...). It also gives information on projects, withdrawn and replaced publications,

■ IEC Just Published: www.iec.ch/online news/justpub

Stay up to date on all new IEC publications. Just Published details wice a month all new publications released. Available on-line and also by email.

Electropedia: www.electropedia.org

The world's leading online dictionary of electronic and electrical terms containing more than 20 000 terms and definitions in English and French, with equivalent terms in additional languages. Also known as the International Electrotechnical Vocabulary online.


 Customer Service Centre: <a href="https://www.iec.ch/webstore/custserv">www.iec.ch/webstore/custserv</a>
If you wish to give us your feedback on this publication or need further assistance, please visit the Customer Service Centre FAQ or contact us:

Email: csc@iec.ch Tel.: +41 22 919 02 11 Fax: +41 22 919 03 00




Edition 1.0 2010-08

# INTERNATIONAL STANDARD



Industrial communication networks - Fieldbus specifications - Part 5-22: Application layer service definition - Type 22 elements



INTERNATIONAL ELECTROTECHNICAL COMMISSION

PRICE CODE

XC

ICS 25.04.40; 35.100.70; 35.110

ISBN 978-2-88912-115-1

## CONTENTS

FO	REWO	)RD	4
INT	RODI	JCTION	6
1	Scope		7
	1.1	Overview	7
	1.2	Specifications	8
	1.3	Conformance	
2		ative references	
3	Term	s, definitions, abbreviations, symbols and conventions	
	3.1	ISO/IEC 7498-1 terms	9
	3.2	ISO/IEC 8822 terms	9
	3.3	ISO/IEC 9545 terms	9
	3.4	ISO/IEC 8824-1 terms  Type 22 fieldbus application-layer specific definitions	
	3.5 3.6	Type 22 fieldbus application-layer specific definitions	
	3.7	Conventions	13 16
4		epts	19
	4.1	Common concepts	
	4.2	Type specific concepts	19
5	Data	type ASE	23
	5.1	Overview	23
	5.2	Formal definition of data type objects	23
	5.3	FAL defined data types	23
6	Com	munication model specification	31
	6.1	Application service elements (ASEs)	
	6.2	Application relationships (ARs)	
Bib	liogra	phy	79
Fia	ure 1	Producer consumer interaction model	21
		RTEL device reference model	
_		- RTEN device reference model	
Figure 4 – Type 22 CeS device structure			
_			
		Successful SDO expedited download sequence	
_		Successful SDO normal download initialization sequence	
·		- Successful SDO download sequence	
_		- Successful SDO expedited upload sequence	
_		<ul> <li>Successful SDO normal upload initialization sequence</li> </ul>	
Fig	ure 10	) – Successful SDO upload sequence	47
Fig	ure 11	- Failed SDO expedited download initialization sequence	48
_		2 – Failed SDO download after initialization sequence	
Fig	ure 13	B - Failed SDO download sequence	48
Fig	ure 14	- Emergency sequence	49
Fig	ure 15	5 – Heartbeat sequence	49
Fia	ure 16	S – Process data write sequence	50

Figure 17 – PDO mapping principle	50
Figure 18 – Process data object	51
Figure 19 – SEF service sequence	64
Table 1 – Object dictionary structure	32
Table 2 – Initiate SDO expedited download service	
Table 3 – Initiate SDO normal download service	
Table 4 – SDO download service	
Table 5 – Initiate SDO expedited upload service	
Table 6 – Initiate SDO normal upload service	58
Table 7 – SDO upload service	60
Table 8 – SDO abort service	61
Table 9 – Process data write service	62
	62
	63
Table 12 – Send frame service	65
Table 13 – AL-Network verification service	67
Table 14 – AL-RTFL configuration service	68
Table 15 – AL-DelayMeasurement start service	69
Table 16 – AL-DelayMeasurement read service	70
Table 17 – PCS configuration service	70
Table 18 – MII read service	71
Table 19 – MII write service	<sup>2/1ec-</sup> 71
Table 20 – AL-RTFN scan network read service	72
Table 21 – Application layer management service	72
Table 22 – Start synchronization service	73
Table 23 – Stop synchronization service	73
Table 24 PTPNSU AREP class	
Table 25 - PTMNSU AREP class	76
Table 26 – PTRNSC AREP class	76
Table 27 – PTPUTC AREP class	76
Table 28 – FAL services by AREP class	77
Table 29 – FAL services by AREP role	78

## INTERNATIONAL ELECTROTECHNICAL COMMISSION

## INDUSTRIAL COMMUNICATION NETWORKS – FIELDBUS SPECIFICATIONS –

## Part 5-22: Application layer service definition – Type 22 elements

## **FOREWORD**

- 1) The International Electrotechnical Commission (IEC) is a worldwide organization for standardization comprising all national electrotechnical committees (IEC National Committees). The object of IEC is to promote international co-operation on all questions concerning standardization in the electrical and electronic fields. To this end and in addition to other activities, IEC publishes International Standards, Technical Specifications, Technical Reports, Publicly Available Specifications (PAS) and Guides (hereafter referred to as "IEC Publication(s)"). Their preparation is entrusted to technical committees; any IEC National Committee interested in the subject dealt with may participate in this preparatory work. International, governmental and non-governmental organizations liaising with the IEC also participate in this preparation. IEC collaborates closely with the International Organization for Standardization (ISO) in accordance with conditions determined by agreement between the two organizations.
- 2) The formal decisions or agreements of IEC on technical matters express, as nearly as possible, an international consensus of opinion on the relevant subjects since each technical committee has representation from all interested IEC National Committees.
- 3) IEC Publications have the form of recommendations for international use and are accepted by IEC National Committees in that sense. While all reasonable efforts are made to ensure that the technical content of IEC Publications is accurate, IEC cannot be held responsible for the way in which they are used or for any misinterpretation by any end user.
- 4) In order to promote international uniformity, IEC National Committees undertake to apply IEC Publications transparently to the maximum extent possible in their national and regional publications. Any divergence between any IEC Publication and the corresponding national or regional publication shall be clearly indicated in the latter.
- 5) IEC itself does not provide any attestation of conformity. Independent certification bodies provide conformity assessment services and, in some areas, access to IEC marks of conformity. IEC is not responsible for any services carried out by independent certification bodies.
- 6) All users should ensure that they have the latest edition of this publication.
- 7) No liability shall attach to IEC or its directors, employees, servants or agents including individual experts and members of its technical committees and EC National Committees for any personal injury, property damage or other damage of any nature whatsoever, whether direct or indirect, or for costs (including legal fees) and expenses arising out of the publication, use of, or reliance upon, this IEC Publication or any other IEC Publications.
- 8) Attention is drawn to the Normative references cited in this publication. Use of the referenced publications is indispensable for the correct application of this publication.
- 9) Attention is drawn to the possibility that some of the elements of this IEC Publication may be the subject of patent rights. IEC shall not be held responsible for identifying any or all such patent rights.

NOTE 1 Use of some of the associated protocol Types is restricted by their intellectual-property-right holders. In all cases, the commitment to limited release of intellectual-property-rights made by the holders of those rights permits a particular data-link layer protocol Type to be used with physical layer and application layer protocols in Type combinations as specified explicitly in the profile parts. Use of the various protocol Types in other combinations may require permission of their respective intellectual-property-right holders.

International Standard IEC 61158-5-22 has been prepared by subcommittee 65C: Industrial networks, of IEC technical committee 65: Industrial-process measurement, control and automation.

This standard cancels and replaces IEC/PAS 61158-5-22 published in 2009. This first edition constitutes a technical revision.

The text of this standard is based on the following documents:

FDIS	Report on voting
65C/606/FDIS	65C/620/RVD

Full information on the voting for the approval of this International Standard can be found in the report on voting indicated in the above table.


This publication has been drafted in accordance with ISO/IEC Directives, Part 2.

A list of all parts of the IEC 61158 series, published under the general title *Industrial* communication networks – Fieldbus specifications, can be found on the IEC web site.

The committee has decided that the contents of this publication will remain unchanged until the stability date indicated on the IEC web site under "http://webstore.iec.ch" in the data related to the specific publication. At this date, the publication will be

- · reconfirmed.
- · withdrawn,
- · replaced by a revised edition, or
- amended.

NOTE 2 The revision of this standard will be synchronized with the other parts of the IEC 61158 series.



## INTRODUCTION

This part of IEC 61158 is one of a series produced to facilitate the interconnection of automation system components. It is related to other standards in the set as defined by the "three-layer" fieldbus reference model described in IEC/TR 61158-1.

The application service is provided by the application protocol making use of the services available from the data-link or other immediately lower layer. This standard defines the application service characteristics that fieldbus applications and/or system management may exploit.

Throughout the set of fieldbus standards, the term "service" refers to the abstract capability provided by one layer of the OSI Basic Reference Model to the layer immediately above. Thus, the application layer service defined in this standard is a conceptual architectural service, independent of administrative and implementation divisions.



## INDUSTRIAL COMMUNICATION NETWORKS – FIELDBUS SPECIFICATIONS –

## Part 5-22: Application layer service definition – Type 22 elements

## 1 Scope

#### 1.1 Overview

The fieldbus application layer (FAL) provides user programs with a means to access the fieldbus communication environment. In this respect, the FAL can be viewed as a "window between corresponding application programs."

This standard provides common elements for basic time-critical and non-time-critical messaging communications between application programs in an automation environment and material specific to Type 22 fieldbus. The term "time-critical" is used to represent the presence of a time-window, within which one or more specified actions are required to be completed with some defined level of certainty. Failure to complete specified actions within the time window risks failure of the applications requesting the actions, with attendant risk to equipment, plant and possibly human life.

This standard defines in an abstract way the externally visible service provided by the fieldbus application layer in terms of

- a) an abstract model for defining application resources (objects) capable of being manipulated by users via the use of the FAL service;
- b) the primitive actions and events of the service;
- c) the parameters associated with each primitive action and event, and the form which they take; and
- d) the interrelationship between these actions and events, and their valid sequences.

The purpose of this standard is to define the services provided to

- a) the FAL user at the boundary between the user and the application layer of the fieldbus reference model; and
- b) Systems Management at the boundary between the application layer and Systems Management of the fieldbus reference model.

This standard specifies the structure and services of the fieldbus application layer, in conformance with the OSI Basic Reference Model (ISO/IEC 7498) and the OSI application layer structure (ISO/IEC 9545).

FAL services and protocols are provided by FAL application-entities (AE) contained within the application processes. The FAL AE is composed of a set of object-oriented application service elements (ASEs) and a layer management entity (LME) that manages the AE. The ASEs provide communication services that operate on a set of related application process object (APO) classes. One of the FAL ASEs is a management ASE that provides a common set of services for the management of the instances of FAL classes.

Although these services specify, from the perspective of applications, how request and responses are issued and delivered, they do not include a specification of what the requesting and responding applications are to do with them. That is, the behavioral aspects of the applications are not specified; only a definition of what requests and responses they can

send/receive is specified. This permits greater flexibility to the FAL users in standardizing such object behavior. In addition to these services, some supporting services are also defined in this standard to provide access to the FAL to control certain aspects of its operation.

## 1.2 Specifications

The principal objective of this standard is to specify the characteristics of conceptual application layer services suitable for time-critical communications, and thus supplement the OSI Basic Reference Model in guiding the development of application layer protocols for time-critical communications.

A secondary objective is to provide migration paths from previously-existing industrial communications protocols. It is this latter objective which gives rise to the diversity of services standardized as the various Types of IEC 61158, and the corresponding protocols standardized in subparts of IEC 61158-6.

This specification may be used as the basis for formal application programming interfaces. Nevertheless, it is not a formal programming interface, and any such interface will need to address implementation issues not covered by this specification, including:

- a) the sizes and octet ordering of various multi-octet service parameters; and
- b) the correlation of paired request and confirm, or indication and response, primitives.

## 1.3 Conformance

This standard does not specify individual implementations or products, nor does it constrain the implementations of application layer entities within industrial automation systems.

There is no conformance of equipment to this application layer service definition standard. Instead, conformance is achieved through implementation of conforming application layer protocols that fulfill the application layer services as defined in this standard.

## 2 Normative references

The following referenced documents are indispensable for the application of this document. For dated references, only the edition cited applies. For undated references, the latest edition of the referenced document (including any amendments) applies.

IEC 60559, Binary floating point arithmetic for microprocessor systems

IEC 61131-3, Programmable controllers – Part 3: Programming languages

IEC/TR 61158-1:2010<sup>1</sup>, Industrial communication networks – Fieldbus specifications – Part 1: Overview and guidance for the IEC 61158 and IEC 61784 series

IEC 61158-4-22:2010<sup>1</sup>, Industrial communication networks – Fieldbus specifications – Part 4-22: Data-link layer protocol specification – Type 22 elements

IEC 61158-6-22:2010<sup>1</sup>, Industrial communication networks – Fieldbus specifications – Part 6-22: Application layer protocol specification – Type 22 elements

ISO/IEC 646, Information technology – ISO 7-bit coded character set for information interchange

<sup>1</sup> To be published.

ISO/IEC 7498-1, Information technology – Open Systems Interconnection – Basic Reference Model: The Basic Model

ISO/IEC 8802-3, Information technology – Telecommunications and information exchange between systems – Local and metropolitan area networks – Specific requirements – Part 3: Carrier sense multiple access with collision detection (CSMA/CD) access method and physical layer specifications

ISO/IEC 8822, Information Technology – Open Systems Interconnection – Presentation service definition

ISO/IEC 8824-1, Information Technology – Abstract Syntax Notation One (ASN.1): Specification of basic notation

ISO/IEC 9545, Information Technology – Open Systems Interconnection – Application Layer structure

ISO/IEC 10646, Information technology – Universal Multiple-Octet Coded Character Set (UCS)

ISO/IEC 10731, Information technology – Open Systems Interconnection – Basic Reference Model – Conventions for the definition of OSI services

## 3 Terms, definitions, abbreviations, symbols and conventions

For the purposes of this document, the following terms as defined in these publications apply:

## 3.1 ISO/IEC 7498-1 terms

- a) application entity
- b) application process
- c) application protocol data unit
- d) application service element
- e) application entity invocation
- f) application process invocation
- g) application transaction
- h) real open system
- i) transfer syntax

#### 3.2 ISO/IEC 8822 terms

- a) abstract syntax
- b) presentation context

## 3.3 ISO/IEC 9545 terms

- a) application-association
- b) application-context
- c) application context name
- d) application-entity-invocation
- e) application-entity-type
- f) application-process-invocation
- g) application-process-type

- h) application-service-element
- i) application control service element

### 3.4 ISO/IEC 8824-1 terms

- a) object identifier
- b) type

## 3.5 Type 22 fieldbus application-layer specific definitions

### 3.5.1

#### application

function for which data is exchanged

#### 3.5.2

## application object

representation of a particular component within a device

#### 3.5.3

## acyclic data

data which is transferred from time to time for dedicated purposes

## 3.5.4

#### bit

unit of information consisting of a 1 or a 0. This is the smallest data unit that can be transmitted

## 3.5.5

## cell

synonym for a single DL-segment which uses RTFL communication model

## 3.5.6

## channel

path provided for conveying data

## 3.5.7

## client

object which uses the services of a server by initiating a message to perform a task

## 3.5.8

## communication cycle

fixed time period between which the root device issues empty DLPDUs for cyclic communication initiation in which data is transmitted utilizing CDC and MSC

### 3.5.9

### connection

logical binding between two application objects

## 3.5.10

#### cvcle time

duration of a communication cycle

## 3.5.11

#### cyclic

events which repeat in a regular and repetitive manner

#### 3.5.12

## cyclic communication

periodic exchange of telegrams

#### 3.5.13

#### cyclic data

data which is transferred in a regular and repetitive manner for dedicated purposes

#### 3.5.14

## cyclic data channel

#### CDC

part of one or more DLPDUs, which is reserved for cyclic data

#### 3.5.15

#### data

generic term used to refer to any information carried over a fieldbus

### 3.5.16

#### device

physical entity connected to the fieldbus

#### 3.5.17

#### error

discrepancy between a computed, observed or measured value or condition and the specified or theoretically correct value or condition

### 3.5.18

#### error code

identification number of a specific type of error

## 3.5.19 standards iteh matal e/sta

## gateway

device acting as a linking element between different protocols

## 3.5.20

### index

position of an object within the object dictionary

## 3.5.21

## inter-cell communication

communication between a RTFL device and a RTFN device or communication between a RTFL device and another RTFL device in different cells linked by RTFN

## 3.5.22

#### interface

shared boundary between two functional units, defined by functional characteristics, signal characteristic, or other characteristics as appropriate

#### 3.5.23

## intra-cell communication

communication between a RTFL device and another RTFL device in the same cell

### 3.5.24

## logical double line

sequence of root device and all ordinary devices processing the communication DLPDU in forward and backward direction

#### 3.5.25

### mapping parameters

set of values defining the correspondence between application objects and process data objects

#### 3.5.26

#### master clock

global time base for the PCS mechanism

### 3.5.27

## message

ordered sequence of octets intended to convey data

#### 3.5.28

## message channel

#### MSC

part of one or more DLPDUs, which is reserved for acyclic data,

### 3.5.29

### network

set of devices connected by some type of communication medium, including any intervening repeaters, bridges, routers and lower-layer gateways

#### 3.5.30

## ordinary device

#### OD

slave in the communication system, which utilizes RTFL for cyclic and acyclic data interchange with other ODs in the same logical double line

#### 3.5.31

## precise clock synchronization

#### PCS

mechanism to synchronize clocks of RTFL devices and maintain a global time base

## 3.5.32

## process data

data designated to be transferred cyclically or acyclically for the purpose of processing

## 3.5.33

## process data object

dedicated data object(s) designated to be transferred cyclically or acyclically for the purpose of processing

## 3.5.34

## protocol

convention about the data formats, time sequences, and error correction in the data exchange of communication systems

## 3.5.35

## root device

#### RD

master in the communication system, which organises, initiates and controls the RTFL cyclic and acyclic data interchange for one logical double line

## 3.5.36

## real time frame line

### **RTFL**

communication model communicating in a logical double line

#### 3.5.37

## real time frame network

## **RTFN**

communication model communicating in a switched network

#### 3.5.38

## round trip time

transmission time needed by a DLPDU from the RD to the last OD in forward and backward direction

## 3.5.39

## sub-index

sub-position of an individual element of an object within the object dictionary

### 3.5.40

## timing signal

time-based indication of the occurrence of an event, commonly as an interrupt signal, used for DL-user synchronization

### 3.5.41

## topology

physical network architecture with respect to the connection between the stations of the communication system

## 3.6 Abbreviations and symbols

AE Application entity

AL Application layer

ALME Application layer management entity

AP Application process

APDU Application layer protocol data unit

APO Application process object

AR Application relationship

AREP Application relationship end point

ASE Application service element

CAN Controller area network

CDC Cyclic data channel

CDCL CDC line

CDCN CDC network

CeS CANopen expands Type 22

CL Communication layer