

Edition 2.0 2014-08

# INTERNATIONAL STANDARD

# NORME INTERNATIONALE



Industrial communication networks - Fieldbus specifications - Part 5-4: Application layer service definition - Type 4 elements

Réseaux de communication industriels – Spécifications des bus de terrain – Partie 5-4: Définition des services de la couche application – Eléments de type 4



# THIS PUBLICATION IS COPYRIGHT PROTECTED Copyright © 2014 IEC, Geneva, Switzerland

All rights reserved. Unless otherwise specified, no part of this publication may be reproduced or utilized in any form or by any means, electronic or mechanical, including photocopying and microfilm, without permission in writing from either IEC or IEC's member National Committee in the country of the requester. If you have any questions about IEC copyright or have an enquiry about obtaining additional rights to this publication, please contact the address below or your local IEC member National Committee for further information.

Droits de reproduction réservés. Sauf indication contraire, aucune partie de cette publication ne peut être reproduite ni utilisée sous quelque forme que ce soit et par aucun procédé, électronique ou mécanique, y compris la photocopie et les microfilms, sans l'accord écrit de l'IEC ou du Comité national de l'IEC du pays du demandeur. Si vous avez des questions sur le copyright de l'IEC ou si vous désirez obtenir des droits supplémentaires sur cette publication, utilisez les coordonnées ci-après ou contactez le Comité national de l'IEC de votre pays de résidence.

IEC Central Office Tel.: +41 22 919 02 11 3, rue de Varembé Fax: +41 22 919 03 00

CH-1211 Geneva 20 info@iec.ch Switzerland www.iec.ch

#### About the IEC

The International Electrotechnical Commission (IEC) is the leading global organization that prepares and publishes International Standards for all electrical, electronic and related technologies

### **About IEC publications**

The technical content of IEC publications is kept under constant review by the IEC Please make sure that you have the latest edition, a corrigenda or an amendment might have been published.

#### IEC Catalogue - webstore.iec.ch/catalogue

The stand-alone application for consulting the entire bibliographical information on IEC International Standards, Technical Specifications, Technical Reports and other documents. Available for PC, Mac OS, Android Tablets and iPad

## IEC publications search - www.iec,ch/searchpub

The advanced search enables to find LEC publications by a variety of criteria (reference number text, technical committee,...). It also gives information on projects, replaced and withdrawn publications.

# IEC Just Published - webstore iec.ch/justpublished Stay up to date on all new IEC publications. Just Published

details all new publications released. Available online and also once a month by email.

### Electropedia - www.electropedia.org

The world's leading optine dictionary of electronic and electrical terms containing more than 30 000 terms and definitions in English and French, with equivalent terms in 14 additional languages. Also known as the International Electrotechnical Vocabulary (IEV) online.

## IEC Glossary - std.iec.ch/glossary

More than 55 000 electrotechnical terminology entries in English and French extracted from the Terms and Definitions clause of IEC publications issued since 2002. Some entries have been collected from earlier publications of IEC TC 37, 77, 86 and CISPR.

## IEC Customer Service Centre - webstore.iec.ch/csc

If you wish to give us your feedback on this publication or need further assistance, please contact the Customer Service Centre: csc@iec.ch.

## A propos de l'IEC

La Commission Electrotechnique Internationale (IEC) est la première organisation mondiale qui élabore et publie des Normes internationales pour tout ce qui a trait à l'électricité, à l'électronique et aux technologies apparentées.

## A propos des publications IEC

Le contenu technique des publications IEC est constamment revu. Veuillez vous assurer que vous possédez l'édition la plus récente, un corrigendum ou amendement peut avoir été publié.

## Catalogue IEC - webstore.iec.ch/catalogue

Application autonome pour consulter tous les renseignements bibliographiques sur les Normes internationales, Spécifications techniques, Rapports techniques et autres documents de l'IEC. Disponible pour PC, Mac OS, tablettes Android et iPad.

## Recherche de publications IEC - www.iec.ch/searchpub

La recherche avancée permet de trouver des publications IEC en utilisant différents critères (numéro de référence, texte, comité d'études,...). Elle donne aussi des informations sur les projets et les publications remplacées ou retirées.

## IEC Just Published - webstore.iec.ch/justpublished

Restez informé sur les nouvelles publications IEC. Just Published détaille les nouvelles publications parues. Disponible en ligne et aussi une fois par mois par email.

## Electropedia - www.electropedia.org

Le premier dictionnaire en ligne de termes électroniques et électriques. Il contient plus de 30 000 termes et définitions en anglais et en français, ainsi que les termes équivalents dans 14 langues additionnelles. Egalement appelé Vocabulaire Electrotechnique International (IEV) en ligne.

## Glossaire IEC - std.iec.ch/glossary

Plus de 55 000 entrées terminologiques électrotechniques, en anglais et en français, extraites des articles Termes et Définitions des publications IEC parues depuis 2002. Plus certaines entrées antérieures extraites des publications des CE 37, 77, 86 et CISPR de l'IEC.

## Service Clients - webstore.iec.ch/csc

Si vous désirez nous donner des commentaires sur cette publication ou si vous avez des questions contactez-nous: csc@iec.ch.


http



Edition 2.0 2014-08


# INTERNATIONAL STANDARD

# NORME INTERNATIONALE



Industrial communication networks - Fieldbus specifications - Part 5-4: Application layer service definition - Type 4 elements

Réseaux de communication industriels - Spécifications des bus de terrain - Partie 5-4: Définition des services de la couche application - Eléments de type 4



INTERNATIONAL ELECTROTECHNICAL COMMISSION

COMMISSION ELECTROTECHNIQUE INTERNATIONALE

PRICE CODE CODE PRIX

ICS 25.040.40; 35.100.70; 35.110

ISBN 978-2-8322-1733-7

Warning! Make sure that you obtained this publication from an authorized distributor. Attention! Veuillez vous assurer que vous avez obtenu cette publication via un distributeur agréé.

# CONTENTS

IN	rrodu	JCTION	6	
1	Scop	e	7	
	1.1	General	7	
	1.2	Specifications	8	
	1.3	Conformance	8	
2	Normative references			
3	Terms and definitions			
	3.1	ISO/IEC 7498-1 terms	9	
	3.2	ISO/IEC 8822 terms	9	
	3.3	ISO/IEC 9545 terms	y9	
	3.4	ISO/IEC 8824-1 terms	10	
	3.5	Fieldbus data-link layer terms	10	
	3.6	Fieldbus application layer specific definitions	10	
	3.7	Abbreviations and symbols	16	
	3.8	Conventions	17	
4	Concepts			
	4.1	Overview	20	
	4.2	Architectural relationships	21	
	4.3	Fieldbus Application Layer structure		
	4.4	Fieldbus Application Layer naming and addressing		
	4.5	Architecture summary.	35	
	4.6	FAL service procedures	36	
	4.7	Common FAL attributes		
	4.8	Common FAL service parameters.		
	4.9	APDU size		
5	Туре	4 communication model specification	38	
	5.1	Concepts	38	
	5.2	Variable ASE		
	5.3	Application relationship ASE		
Bib	oliogra	phy	71	
Fig	jure 1	Relationship to the OSI basic reference model	21	
Fig	jure 2	Architectural positioning of the fieldbus Application Layer	22	
Fig	jure 3	- Client/server interactions	24	
_		– Pull model interactions		
_		– Push model interactions		
_		– APOs services conveyed by the FAL		
·		• •		
_		- Application entity structure		
		– Example FAL ASEs		
Fig	jure 9	– FAL management of objects	31	
Fig	jure 10	) – ASE service conveyance	32	
Fig	jure 11	- Defined and established AREPs	34	
Fio	iure 12	2 – FAL architectural components	36	

Figure 13 – FAL AE	. 39
Figure 14 – Summary of the FAL architecture	.42
Figure 15 – FAL service procedure overview	.43
Figure 16 – Time sequence diagram for the confirmed services	.44
Figure 17 – Time sequence diagram for unconfirmed services	.45
Table 1 – REQUEST service parameters	.60
Table 2 – RESPONSE service parameters	.61
Table 3 – Error codes by source	. 62
Table 4 – Reserve REP service parameters	.62
Table 5 – Free AREP service parameters	. 63
Table 6 – Get REP attribute service parameters	. 63
Table 7 – Set REP attribute service parameters	. 64
Table 8 – AR send service parameters	. 68
Table 9 – AR acknowledge service parameters	. 68
Table 10 – AR get attributes service parameters	. 69
Table 11 – AR set attributes service parameters	. 69
iTek Sandakas	
(https://stanaxxax.iteh.ai)	
Decure Preview	
/standards.iteh.au/salve/tanda/ds//c/el/au828-e1c5-4146-881d-45cdaa09b147/iec-61158	
/statidatus.ticii.al//vi/v/tatidatus/t/ci/ado26-6163-4140-6616-43668809014 //166-01158	

## INTERNATIONAL ELECTROTECHNICAL COMMISSION

# INDUSTRIAL COMMUNICATION NETWORKS – FIELDBUS SPECIFICATIONS –

# Part 5-4: Application layer service definition – Type 4 elements

## **FOREWORD**

- 1) The International Electrotechnical Commission (IEC) is a worldwide organization for standardization comprising all national electrotechnical committees (IEC National Committees). The object of IEC is to promote international co-operation on all questions concerning standardization in the electrical and electronic fields. To this end and in addition to other activities, IEC publishes International Standards, Technical Specifications, Technical Reports, Publicly Available Specifications (PAS) and Guides (hereafter referred to as "IEC Publication(s)"). Their preparation is entrusted to technical committees; any IEC National Committee interested in the subject dealt with may participate in this preparatory work. International, governmental and non-governmental organizations liaising with the IEC also participate in this preparation. IEC collaborates closely with the International Organization for Standardization (ISO) in accordance with conditions determined by agreement between the two organizations.
- 2) The formal decisions or agreements of IEC on technical matters express, as nearly as possible, an international consensus of opinion on the relevant subjects since each technical committee has representation from all interested IEC National Committees.
- 3) IEC Publications have the form of recommendations for international use and are accepted by IEC National Committees in that sense. While all reasonable efforts are made to ensure that the technical content of IEC Publications is accurate, IEC cannot be held responsible for the way in which they are used or for any misinterpretation by any end user.
- 4) In order to promote international uniformity, IEC National Committees undertake to apply IEC Publications transparently to the maximum extent possible in their national and regional publications. Any divergence between any IEC Publication and the corresponding national or regional publication shall be clearly indicated in the latter.
- 5) IEC itself does not provide any attestation of conformity. Independent certification bodies provide conformity assessment services and in some areas, access to IEC marks of conformity. IEC is not responsible for any services carried out by independent certification bodies.
- 6) All users should ensure that they have the latest edition of this publication.
- 7) No liability shall attach to IEC or its directors, employees, servants or agents including individual experts and members of its technical committees and IEC National Committees for any personal injury, property damage or other damage of any nature whatsoever, whether direct or indirect, or for costs (including legal fees) and expenses arising out of the publication, use of, or reliance upon, this IEC Publication or any other IEC Publications.
- 8) Attention is drawn to the Normative references cited in this publication. Use of the referenced publications is indispensable for the correct application of this publication.
- 9) Attention is drawn to the possibility that some of the elements of this IEC Publication may be the subject of patent rights. IEC shall not be held responsible for identifying any or all such patent rights.

Attention is drawn to the fact that the use of the associated protocol type is restricted by its intellectual-property-right holders. In all cases, the commitment to limited release of intellectual-property-rights made by the holders of those rights permits a layer protocol type to be used with other layer protocols of the same type, or in other type combinations explicitly authorized by its intellectual-property-right holders.

NOTE Combinations of protocol types are specified in IEC 61784-1 and IEC 61784-2.

International Standard IEC 61158-5-4 has been prepared by subcommittee 65C: Industrial networks, of IEC technical committee 65: Industrial-process measurement, control and automation.

This second edition cancels and replaces the first edition published in 2007. This edition constitutes an editorial revision with only minor editorial changes.

This edition includes the following significant changes with respect to the previous edition:

- a) editorial improvements;
- b) editorial corrections.

The text of this standard is based on the following documents:

FDIS	Report on voting
65C/763/FDIS	65C/773/RVD

Full information on the voting for the approval of this standard can be found in the report on voting indicated in the above table.

This publication has been drafted in accordance with ISO/IEC Directives, Part 2.

A list of all the parts of the IEC 61158 series, under the general title Industrial communication networks – Fieldbus specifications, can be found on the IEC web site

The committee has decided that the contents of this publication will remain unchanged until the stability date indicated on the IEC web site under http://webstore.iec.ch in the data related to the specific publication. At this date, the publication will be

- · reconfirmed;
- withdrawn;
- · replaced by a revised edition, or
- amended

IMPORTANT - The colour inside logo on the cover page of this publication indicates that it contains colours which are considered to be useful for the correct understanding of its contents. Users should therefore print this document using a colour printer.

## INTRODUCTION

This part of IEC 61158 is one of a series produced to facilitate the interconnection of automation system components. It is related to other standards in the set as defined by the "three-layer" fieldbus reference model described in IEC 61158-1.

The application service is provided by the application protocol making use of the services available from the data-link or other immediately lower layer. This standard defines the application service characteristics that fieldbus applications and/or system management may exploit.

Throughout the set of fieldbus standards, the term "service" refers to the abstract capability provided by one layer of the OSI Basic Reference Model to the layer immediately above. Thus, the application layer service defined in this standard is a conceptual architectural service, independent of administrative and implementation divisions.

iTex Syn(laxos)
(https://standxydx.iteh.ai)
Deux en Preview
https://standards.iteh.aiv
tond.yds/xy/oryus528-e1e5-4146-881d-45cdaa09b147/iee-61158-5-4-2014

# INDUSTRIAL COMMUNICATION NETWORKS – FIELDBUS SPECIFICATIONS –

# Part 5-4: Application layer service definition – Type 4 elements

## 1 Scope

## 1.1 General

The fieldbus application layer (FAL) provides user programs with a means to access the fieldbus communication environment. In this respect, the FAL can be viewed as a "window between corresponding application programs."

This standard provides common elements for basic time-critical and non-time-critical messaging communications between application programs in an automation environment and material specific to Type 4 fieldbus. The term "time-critical" is used to represent the presence of a time-window, within which one or more specified actions are required to be completed with some defined level of certainty. Failure to complete specified actions within the time window risks failure of the applications requesting the actions, with attendant risk to equipment, plant and possibly human life.

This standard defines in an abstract way the externally visible service provided by the Type 4 fieldbus application layer in terms of

- a) an abstract model for defining application resources (objects) capable of being manipulated by users via the use of the FAL service,
- b) the primitive actions and events of the service;
- c) the parameters associated with each primitive action and event, and the form which they take: and
- d) the interrelationship between these actions and events, and their valid sequences.

The purpose of this standard is to define the services provided to

- 1) the FAL user at the boundary between the user and the application layer of the fieldbus reference model, and
- 2) Systems Management at the boundary between the application layer and Systems Management of the fieldbus reference model.

This standard specifies the structure and services of the Type 4 fieldbus application layer, in conformance with the OSI Basic Reference Model (ISO/IEC 7498-1) and the OSI application layer structure (ISO/IEC 9545).

FAL services and protocols are provided by FAL application-entities (AE) contained within the application processes. The FAL AE is composed of a set of object-oriented application service elements (ASEs) and a layer management entity (LME) that manages the AE. The ASEs provide communication services that operate on a set of related application process object (APO) classes. One of the FAL ASEs is a management ASE that provides a common set of services for the management of the instances of FAL classes.

Although these services specify, from the perspective of applications, how request and responses are issued and delivered, they do not include a specification of what the requesting and responding applications are to do with them. That is, the behavioral aspects of the applications are not specified; only a definition of what requests and responses they can

send/receive is specified. This permits greater flexibility to the FAL users in standardizing such object behavior. In addition to these services, some supporting services are also defined in this standard to provide access to the FAL to control certain aspects of its operation.

## 1.2 Specifications

The principal objective of this standard is to specify the characteristics of conceptual application layer services suitable for time-critical communications, and thus supplement the OSI Basic Reference Model in guiding the development of application layer protocols for time-critical communications.

A secondary objective is to provide migration paths from previously-existing industrial communications protocols. It is this latter objective which gives rise to the diversity of services standardized as the various Types of IEC 61158, and the corresponding protocols standardized in IEC 61158-6 series.

This specification may be used as the basis for formal application programming interfaces. Nevertheless, it is not a formal programming interface, and any such interface will need to address implementation issues not covered by this specification, including

- a) the sizes and octet ordering of various multi-octet service parameters, and
- b) the correlation of paired request and confirm, or indication and response, primitives.

## 1.3 Conformance

This standard does not specify individual implementations or products, nor does it constrain the implementations of application layer entities within industrial automation systems.

There is no conformance of equipment to this application layer service definition standard. Instead, conformance is achieved through implementation of conforming application layer protocols that fulfill the Type 2 application layer services as defined in this standard.

## 2 Normative references

The following documents, in whole or in part, are normatively referenced in this document and are indispensable for its application. For dated references, only the edition cited applies. For undated references, the latest edition of the referenced document (including any amendments) applies

NOTE All parts of the IEC 61188 series, as well as IEC 61784-1 and IEC 61784-2 are maintained simultaneously. Cross-references to these documents within the text therefore refer to the editions as dated in this list of normative references.

IEC 61158-3-4:2014, Industrial communication networks – Fieldbus specifications – Part 3-4: Data-link layer service definition – Type 4 elements

IEC 61158-4-4:2014, Industrial communication networks – Fieldbus specifications – Part 4-4: Data-link layer protocol specification – Type 4 elements

IEC 61158-6-4:2014, Industrial communication networks – Fieldbus specifications – Part 6-4: Application layer protocol specification – Type 4 elements

IEC 61158-6 (all subparts), Industrial communication networks – Fieldbus specifications – Part 6: Application layer protocol specification

ISO/IEC 7498-1, Information technology – Open Systems Interconnection – Basic Reference Model – Part 1: The Basic Model

ISO/IEC 7498-3, Information technology – Open Systems Interconnection – Basic Reference Model – Part 3: Naming and addressing

ISO/IEC 8822, Information technology – Open Systems Interconnection – Presentation service definition

ISO/IEC 8824-1, Information technology – Abstract Syntax Notation One (ASN.1): Specification of basic notation

ISO/IEC 9545, Information technology – Open Systems Interconnection – Application Layer structure

ISO/IEC 10731, Information technology – Open Systems Interconnection – Basic Reference Model – Conventions for the definition of OSI services

ISO/CEI/IEEE 60559, Information technology – Microprocessor Systems – Floating-Point arithmetic

## 3 Terms and definitions

For the purposes of this document, the following terms as defined in these publications apply:

# 3.1 ISO/IEC 7498-1 terms

- a) application entity
- b) application process
- c) application protocol data unit
- d) application service element
- e) application entity invocation
- f) application process invocation
- g) application transaction
- h) real open system
- i) transfer syntax

## 3.2 ISØ/NEC 8822 terms

For the purposes of this document, the following terms as defined in ISO/IEC 8822 apply:

- a) abstract syntax
- b) presentation context

## 3.3 ISO/IEC 9545 terms

For the purposes of this document, the following terms as defined in ISO/IEC 9545 apply:

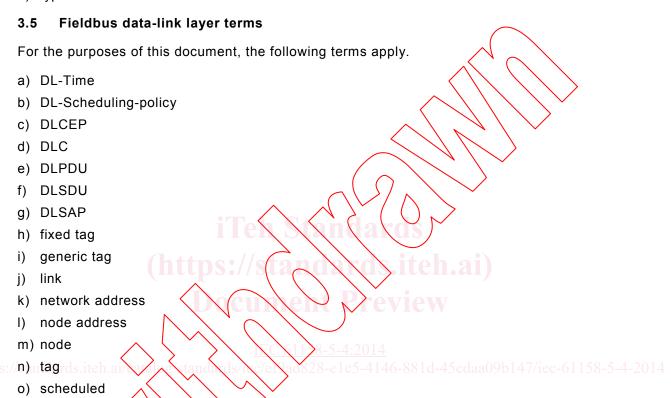
- a) application-association
- b) application-context
- c) application context name
- d) application-entity-invocation
- e) application-entity-type
- f) application-process-invocation

- g) application-process-type
- h) application-service-element
- i) application control service element

## 3.4 ISO/IEC 8824-1 terms

For the purposes of this document, the following terms as defined in ISO/IEC 8824-1 apply:

- a) object identifier
- b) type



# 3.6 Fieldbus application layer specific definitions

For the purposes of this standard, the following terms and definitions apply.

## 3.6.1

## application

p) unscheduled

function or data structure for which data is consumed or produced

## 3.6.2

## application objects

multiple object classes that manage and provide a run time exchange of messages across the network and within the network device

## 3.6.3

# application process

part of a distributed application on a network, which is located on one device and unambiguously addressed

## 3.6.4

## application process identifier

distinguishes multiple application processes used in a device

#### 3.6.5

## application process object

component of an application process that is identifiable and accessible through an FAL application relationship

Note 1 to entry: Application process object definitions are composed of a set of values for the attributes of their class (see the definition for Application Process Object Class Definition). Application process object definitions may be accessed remotely using the services of the FAL Object Management ASE. FAL Object Management services can be used to load or update object definitions, to read object definitions, and to dynamically create and delete application objects and their corresponding definitions.

## 3.6.6

## application process object class

class of application process objects defined in terms of the set of their network-accessible attributes and services

## 3.6.7

## application relationship

cooperative association between two or more application-entity-invocations for the purpose of exchange of information and coordination of their joint operation

Note 1 to entry: This relationship is activated either by the exchange of application protocol-data-units or as a result of preconfiguration activities.

#### 3.6.8

# application relationship application service element

application-service-element that provides the exclusive means for establishing and terminating all application relationships

#### 3.6.9

## application relationship endpoint

context and behavior of an application relationship as seen and maintained by one of the application processes involved in the application relationship

Note 1 to entry: Each application process involved in the application relationship maintains its own application relationship endpoint.

## 3.6.10

## attribute

description of an externally visible characteristic or feature of an object

Note 1 to entry: The attributes of an object contain information about variable portions of an object. Typically, they provide status information or govern the operation of an object. Attributes may also affect the behaviour of an object. Attributes are divided into class attributes and instance attributes.

# 3.6.11

## behaviour

indication of how an object responds to particular events

## 3.6.12

## bit-no

designates the number of a bit in a bitstring or an octet

## 3.6.13

## channel

single physical or logical link of an input or output application object of a server to the process

## 3.6.14

## class

set of objects, all of which represent the same kind of system component

Note 1 to entry: A class is a generalisation of an object; a template for defining variables and methods. All objects in a class are identical in form and behaviour, but usually contain different data in their attributes.

### 3.6.15

### class attributes

attribute that is shared by all objects within the same class

### 3.6.16

#### class code

unique identifier assigned to each object class

## 3.6.17

## class specific service

service defined by a particular object class to perform a required function which is not performed by a common service

Note 1 to entry: A class specific object is unique to the object class which defines it

## 3.6.18

### client

- a) object which uses the services of another (server) object to perform a task
- b) initiator of a message to which a server reacts

### 3.6.19

## communication objects

components that manage and provide a run time exchange of messages across the network

EXAMPLES: Connection Manager object, Unconnected Message Manager (UCMM) object, and Message Router object.

# 3.6.20 rds.iteh.

## connection

logical binding between application objects that may be within the same or different devices

Note 1 to entry: Connections may be either point-to-point or multipoint.

## 3.6.21

## conveyance path

unidirectional flow of APDUs across an application relationship

# 3.6.22

## dedicated AR

AR used directly by the FAL User

Note 1 to entry: On Dedicated ARs, only the FAL Header and the user data are transferred.

## 3.6.23

## default DL-address

value 126 as an initial value for DL-address, which has to be changed (e.g. by assignment of a DL-address via the fieldbus) before operation with a DP-master (class 1)

## 3.6.24

## device

physical hardware connected to the link

Note 1 to entry: A device may contain more than one node.