INTERNATIONAL STANDARD

ISO 11111-5

First edition 2005-02-15

Textile machinery — Safety requirements —

Part 5:

Preparatory machinery to weaving and knitting

iTeh STMatériel pour l'industrie textile — Exigences de sécurité — Partie 5: Machines de préparation au tissage et au tricotage

<u>ISO 11111-5:2005</u> https://standards.iteh.ai/catalog/standards/sist/80d6c56f-0de1-4b67-ba86-3062f2df2a8a/iso-11111-5-2005



Reference number ISO 11111-5:2005(E)

PDF disclaimer

This PDF file may contain embedded typefaces. In accordance with Adobe's licensing policy, this file may be printed or viewed but shall not be edited unless the typefaces which are embedded are licensed to and installed on the computer performing the editing. In downloading this file, parties accept therein the responsibility of not infringing Adobe's licensing policy. The ISO Central Secretariat accepts no liability in this area.

Adobe is a trademark of Adobe Systems Incorporated.

Details of the software products used to create this PDF file can be found in the General Info relative to the file; the PDF-creation parameters were optimized for printing. Every care has been taken to ensure that the file is suitable for use by ISO member bodies. In the unlikely event that a problem relating to it is found, please inform the Central Secretariat at the address given below.

iTeh STANDARD PREVIEW (standards.iteh.ai)

<u>ISO 11111-5:2005</u> https://standards.iteh.ai/catalog/standards/sist/80d6c56f-0de1-4b67-ba86-3062f2df2a8a/iso-11111-5-2005

© ISO 2005

All rights reserved. Unless otherwise specified, no part of this publication may be reproduced or utilized in any form or by any means, electronic or mechanical, including photocopying and microfilm, without permission in writing from either ISO at the address below or ISO's member body in the country of the requester.

ISO copyright office Case postale 56 • CH-1211 Geneva 20 Tel. + 41 22 749 01 11 Fax + 41 22 749 09 47 E-mail copyright@iso.org Web www.iso.org Published in Switzerland

Contents

Forew	vord	iv
Introd	luction	v
1	Scope	1
2	Normative references	1
3	Terms and definitions	1
4	List of significant hazards	1
5 5.1 5.2 5.3	Significant hazards and corresponding safety requirements and/or measures General Warping, beaming and assembly beaming machines Sizing equipment	2 2
5.3.1	Common requirements of sizing machines	4
5.3.2 5.3.3 5.4 5.5	Cylinder dryers for sizing lines Size baths Size kettles Storage equipment for warp beams Verification of the safety requirements and/or measures	6 8
6 7	Verification of the safety requirements and/or measures	11 11
-	bgraphy	

3062f2df2a8a/iso-11111-5-2005

Foreword

ISO (the International Organization for Standardization) is a worldwide federation of national standards bodies (ISO member bodies). The work of preparing International Standards is normally carried out through ISO technical committees. Each member body interested in a subject for which a technical committee has been established has the right to be represented on that committee. International organizations, governmental and non-governmental, in liaison with ISO, also take part in the work. ISO collaborates closely with the International Electrotechnical Commission (IEC) on all matters of electrotechnical standardization.

International Standards are drafted in accordance with the rules given in the ISO/IEC Directives, Part 2.

The main task of technical committees is to prepare International Standards. Draft International Standards adopted by the technical committees are circulated to the member bodies for voting. Publication as an International Standard requires approval by at least 75 % of the member bodies casting a vote.

Attention is drawn to the possibility that some of the elements of this document may be the subject of patent rights. ISO shall not be held responsible for identifying any or all such patent rights.

ISO 11111-5 was prepared by Technical Committee ISO/TC 72, *Textile machinery and machinery for drycleaning and industrial laundering*, Subcommittee SC 8, *Safety requirements for textile machinery*.

This first edition of ISO 11111-5, together with ISO 11111-1, ISO 11111-2, ISO 11111-3, ISO 11111-4, ISO 11111-6 and ISO 11111-7, cancels and replaces ISO 1111111995, which has been technically revised.

ISO 11111 consists of the following parts, under the general title *Textile machinery* — Safety requirements:

- Part 1: Common requirements 3062f2df2a8a/iso-11111-5-2005
- Part 2: Spinning preparatory and spinning machines
- Part 3: Nonwoven machinery
- Part 4: Yarn processing, cordage and rope manufacturing machinery
- Part 5: Preparatory machinery to weaving and knitting
- Part 6: Fabric manufacturing machinery
- Part 7: Dyeing and finishing machinery

Introduction

ISO 11111-1 to ISO 11111-7 were prepared simultaneously by ISO/TC 72 and CEN/TC 214 and adopted under the Vienna Agreement in order to obtain identical standards on technical safety requirements for the design and construction of textile machinery.

ISO 11111 as a whole is intended for use by any person concerned with the safety of textile machinery, for example, textile machinery designers, manufacturers and systems integrators. It is also of interest to users of textile machines and safety experts.

This document is a type C standard as stated in ISO 12100-1. The various parts of ISO 11111 deal with significant hazards generated by machines used in the textile industry. The machinery concerned and the extent to which hazards are covered are indicated in the scope of this standard.

When provisions of this type C standard are different from those which are stated in type A or B standards, the provisions of this type C standard take precedence.

For hazards of machines and machine elements not dealt with in the relevant part of ISO 11111, the designer is to perform a risk assessment according to ISO 14121 and evolve means for reducing the risk from significant hazards.

This part of ISO 11111 is intended to be used in conjunction with ISO 11111-1. As far as possible, the requirements of this part of ISO 11111 are treated by way of reference to Clauses 5 and 6 of ISO 11111-1. Clause 5 of ISO 11111-1 contains safety requirements and/or measures for frequently occurring hazards of textile machinery which apply whenever referred to in this part of ISO 11111, while Clause 6 describes significant hazards and corresponding safety requirements and/or measures for certain machine elements and their combinations (e.g. rollers), which also apply whenever referred to in this part of ISO 11111.

iTeh STANDARD PREVIEW (standards.iteh.ai)

<u>ISO 11111-5:2005</u> https://standards.iteh.ai/catalog/standards/sist/80d6c56f-0de1-4b67-ba86-3062f2df2a8a/iso-11111-5-2005

Textile machinery — Safety requirements —

Part 5: Preparatory machinery to weaving and knitting

1 Scope

This part of ISO 11111 is intended to be used in conjunction with ISO 11111-1. It specifies significant hazards and corresponding safety requirements and/or measures for preparatory machinery to weaving and knitting. By taking into account the scope of ISO 11111-1 as far as is relevant, this part of ISO 11111 is applicable to all machinery, plant and related equipment intended to be used for warping, beaming, sizing, size preparation and storage of warp beams, as specified in Clause 5.

2 Normative references

The following referenced documents are indispensable for the application of this document. For dated

The following referenced documents are indispensable for the application of this document. For dated references, only the edition cited applies. For undated references, the latest edition of the referenced document (including any amendments) applies.

ISO 9902-1, Textile machinery — Noise test code 111-Parto1: Common requirements https://standards.iteh.ai/catalog/standards/sist/80d6c56f-0de1-4b67-ba86-

ISO 9902-5, Textile machinery - Noise test code - Part 5-Weaving and knitting preparatory machinery

ISO 11111-1:2005, Textile machinery — Safety requirements — Part 1: Common requirements

ISO 13852:1996, Safety of machinery — Safety distances to prevent danger zones being reached by the upper limbs

IEC 60204-1:2000, Safety of machinery — Electrical equipment of machines — Part 1: General requirements

3 Terms and definitions

For the purposes of this part of ISO 11111, the terms and definitions given in ISO 11111-1 apply.

4 List of significant hazards

Significant hazards found in preparatory machines to weaving and knitting which are common with those frequently occurring with other textile machines or with machine elements of other textile machines shall be considered in accordance with ISO 11111-1:2005, Clauses 5 and 6, whenever referred to under the heading "General safety requirements" in Clause 5 of this part of ISO 11111. Significant hazards which are particular to preparatory machines to weaving and knitting are considered as "Specific hazards" in Clause 5 of this part of ISO 11111.

Before using this part of ISO 11111, it is important to carry out a check to ascertain that the specific machine has the significant hazards identified.

NOTE The significant hazards of preparatory machinery to weaving and knitting are always considered in conjunction with safety requirements.

5 Significant hazards and corresponding safety requirements and/or measures

5.1 General

Machinery shall conform to the safety requirements of ISO 11111-1:2005, Clauses 5 and 6, whenever referred to under the heading "General safety requirements" of this Clause 5 and shall conform to the additional "Specific safety requirements" of this Clause 5.

5.2 Warping, beaming and assembly beaming machines

Including cone warping machines, sectional warping machines, beam warping machines, beaming machines, assembly beaming machines, sectional beaming machines, sizing machine headstocks and other similar machinery.

General safety requirements

The safety requirements and/or measures shall be in accordance with Table 1.

Table 1 — General safety requirements relating to warping, beaming and assembly beaming machines

Application	Reference ISO 11111-1:2005		
All machines: ISO 11111-5:2005			
Electrical equipment in general iteh ai/catalog/standards/sist/80d6c56f-0	de1-4b67-ba8 5.4.2.2		
Electrical control systems 3062f2df2a8a/iso-11111-5-2005	5.4.2.3		
Starting and stopping	5.4.2.4		
Reduction of risks by design	5.3.2		
Reduction of risks by safeguarding	5.3.3		
— with guards	Table 2		
— with safety devices	Table 3		
Static electricity	5.4.4		
Fluid power systems and components	5.4.5		
Noise Emission of dust and fly	5.4.7, 7, 8.2 5.4.10		
Fire	5.4.11		
Ergonomics	5.4.13		
Devices for special operation	5.5		
Fitting of parts	5.8		
Particular machine elements:			
Drive and transmission enclosures	6.2		
Rollers	6.5		
Walk platforms and walkways	6.13		
Automatic machines and equipment	6.21		
Mobile machines	6.21.3		
Mobile machines (which could leave their defined path)	6.21.4		
Floor-mounted and overhead rails (tracks)	6.21.5		
Complex installations	6.22		

Specific hazards

Mechanical, from the headstock rollers, on-running warp threads, drive or pressure rollers and the beam, the flange, the drive pins, in particular, entanglement, drawing-in or trapping, and resulting from the beam being ejected from the machine, in particular, crushing and impact.

Specific risks

Access during normal operation, particularly when starting up, and during special operation, particularly when touching the surface of the beam or removing laps, leading to low probability of moderate to severe or fatal injury.

Pressure drop or loss of vacuum in a hydraulic or pneumatic beam-clamping device, resulting in the beam falling out of the machine, leading to a low probability of severe or fatal injury.

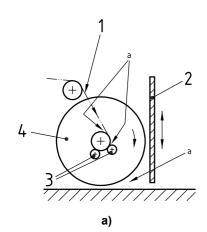
Specific safety requirements

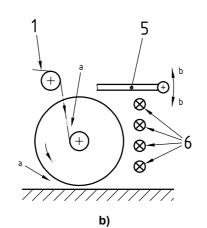
- a) Drawing-in points between the headstock rollers shall be provided with a guard (e.g. a movable interlocked guard).
- b) Drawing-in points between the beam and the warp threads, the beam and the drive or pressure roller(s), as well as the beam flange and the floor, shall be provided with guards or safety devices, for example, one of the following:
 - 1) a movable interlocked guard, as in Figure 1a), reaching down to floor level, having a height determined in accordance with ISO 13852:1996, Table 1;
 - 2) for beam warping machines only, an active opto-electronic protective device (AOPD) [see Figure 1b)] according to ISO 11111-1:2005, Table 3, arranged such that the AOPD is activated in the case of access to the drawing in-point and the beam has come to a standstill before the operator can reach the drawing in-point. The drawing in-point and the access to the drawing in-point and the beam has come to a standstill before the operator can reach the drawing in-point.

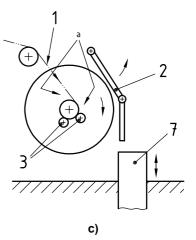
NOTE The AOPD can be completed with an additional barrier [e.g. trip bar, see Figure 1b)] that can also be helpful for preventing accidental activation of the AOPD;

- 3) an interlocked elevating platform in conjunction with other guards so designed that together they shall prevent access to any drawing-in point, as in Figure 1c).
- c) Beam warping, beaming and sizing machines shall be designed so that when guards and safety devices referred to in a) and b) are made inactive, the machine shall only be capable of movement by one of the following means:
 - 1) operation at crawl speed in accordance with ISO 11111-1:2005, Table A.1, by means of a hold-to-run control;
 - 2) rotating the beam by hand.

These modes facilitate special operations (e.g. the insertion of paper strips).







Key

- 1 warp threads
- 2 movable interlocked guard
- 3 pressure rollers
- 4 beam flange
- 5 trip bar
- 6 AOPD
- 7 interlocked elevating platform
- ^a Danger zone.
- b Stop.

iTeh STANDARD PREVIEW

Figure 1 - Safeguarding of drawing-in points

ISO 11111-5:2005

- d) On cone sectional warping machines, the adjustable cone blades shall be designed so that the risk of entanglement and impact is removed. This may be accomplished by means of a cover closing the open ends of the bars.
- e) Hydraulically or pneumatically powered beam-clamping devices shall be designed such that the beam remains clamped during the functioning of the machine even in the event of a pressure drop or loss of vacuum.
- f) A warning shall be given in the instruction handbook that the beams used shall be precisely balanced and over-rapid rotation of the beam shall be prevented.

5.3 Sizing equipment

5.3.1 Common requirements of sizing machines

General safety requirements

The safety requirements and/or measures shall be in accordance with Table 2.

5.3.2 Cylinder dryers for sizing lines

General safety requirements

The safety requirements and/or measures shall be in accordance with 5.3.1 and Table 3.

Application	Reference ISO 11111-1:2005
All machines:	
Electrical equipment in general	5.4.2.1 and 5.4.2.2
Electrical control systems	5.4.2.3
Starting and stopping	5.4.2.4
Reduction of risks by design	5.3.2
Reduction of risks by safeguarding	5.3.3
— with guards	Table 2
— with safety devices	Table 3
Fluid power systems and components	5.4.5
Noise	5.4.7, 7, 8.2
Emission of dust and fly	5.4.10
Ergonomics	5.4.13
Devices for special operation	5.5
Elevated servicing positions	5.6
Escape and rescue of trapped persons	5.7
Fitting of parts	5.8
Particular machine elements dards.iteh.ai)	
Drive and transmission enclosures	6.2
Rollers https://standards.iteh.ai/catalog/standards/sist/80d6c56f-0de1-4b67-	6.5
Doors and lids, opening and closing 18a/iso-11111-5-2005	6.8.2
Doors and lids, locking and unlocking	6.8.3
Entry into machines, vessels or items of plant	6.8.4
Observation windows	6.9
Conveyors	6.10
Fans	6.11
Work platforms and walkways, work adjacent to tanks and pits	6.13
Devices for steam heating of liquors	6.15
Automatic machines and equipment	6.21
Complex installations	6.22

Table 3 — Additional safety requirements relating to cylinder dryers for sizing lines

Application	Reference ISO 11111-1:2005
All machines:	
Hot surfaces	5.4.6.1
Other items:	
Fence guards	A.3