INTERNATIONAL STANDARD

ISO 3089

Third edition 2005-11-15

Machine tools — Test conditions for self-centring, manually-operated chucks with one-piece jaws

Machines-outils — Conditions d'essai pour mandrins à serrage concentrique et à commande manuelle avec mors monobloc

iTeh STANDARD PREVIEW (standards.iteh.ai)

<u>ISO 3089:2005</u> https://standards.iteh.ai/catalog/standards/sist/441974a8-51cc-4f2a-af57b23fd9a083d5/iso-3089-2005



Reference number ISO 3089:2005(E)

PDF disclaimer

This PDF file may contain embedded typefaces. In accordance with Adobe's licensing policy, this file may be printed or viewed but shall not be edited unless the typefaces which are embedded are licensed to and installed on the computer performing the editing. In downloading this file, parties accept therein the responsibility of not infringing Adobe's licensing policy. The ISO Central Secretariat accepts no liability in this area.

Adobe is a trademark of Adobe Systems Incorporated.

Details of the software products used to create this PDF file can be found in the General Info relative to the file; the PDF-creation parameters were optimized for printing. Every care has been taken to ensure that the file is suitable for use by ISO member bodies. In the unlikely event that a problem relating to it is found, please inform the Central Secretariat at the address given below.

iTeh STANDARD PREVIEW (standards.iteh.ai)

<u>ISO 3089:2005</u> https://standards.iteh.ai/catalog/standards/sist/441974a8-51cc-4f2a-af57b23fd9a083d5/iso-3089-2005

© ISO 2005

All rights reserved. Unless otherwise specified, no part of this publication may be reproduced or utilized in any form or by any means, electronic or mechanical, including photocopying and microfilm, without permission in writing from either ISO at the address below or ISO's member body in the country of the requester.

ISO copyright office Case postale 56 • CH-1211 Geneva 20 Tel. + 41 22 749 01 11 Fax + 41 22 749 09 47 E-mail copyright@iso.org Web www.iso.org Published in Switzerland

Contents

Page

Forewo	ordi	v
1	Scope	1
2	Normative references	1
3	Preliminary remarks	1
4	Accuracy classes	1
5 5.1 5.2 5.3	Geometric tests Master pinion Input torque Test mandrels	1 1 2
5.4 5.4.1 5.4.2 5.4.3 5.5	Test rings General Accuracy of the test rings for external jaws Accuracy of the test rings for internal jaws Spindle or face plate accuracy Chuck accuracy	2 2
5.6 Bibliog	Chuck accuracy	5 2

(standards.iteh.ai)

<u>ISO 3089:2005</u> https://standards.iteh.ai/catalog/standards/sist/441974a8-51cc-4f2a-af57b23fd9a083d5/iso-3089-2005

Foreword

ISO (the International Organization for Standardization) is a worldwide federation of national standards bodies (ISO member bodies). The work of preparing International Standards is normally carried out through ISO technical committees. Each member body interested in a subject for which a technical committee has been established has the right to be represented on that committee. International organizations, governmental and non-governmental, in liaison with ISO, also take part in the work. ISO collaborates closely with the International Electrotechnical Commission (IEC) on all matters of electrotechnical standardization.

International Standards are drafted in accordance with the rules given in the ISO/IEC Directives, Part 2.

The main task of technical committees is to prepare International Standards. Draft International Standards adopted by the technical committees are circulated to the member bodies for voting. Publication as an International Standard requires approval by at least 75 % of the member bodies casting a vote.

Attention is drawn to the possibility that some of the elements of this document may be the subject of patent rights. ISO shall not be held responsible for identifying any or all such patent rights.

ISO 3089 was prepared by Technical Committee ISO/TC 39, *Machine tools*, Subcommittee SC 8, *Work holding spindles and chucks*.

This third edition cancels and replaces the second edition (ISO 3089:1991), which has been technically revised. In particular, the tables and figures have been modified. ten.ai

<u>ISO 3089:2005</u> https://standards.iteh.ai/catalog/standards/sist/441974a8-51cc-4f2a-af57b23fd9a083d5/iso-3089-2005

Machine tools — Test conditions for self-centring, manually-operated chucks with one-piece jaws

1 Scope

This International Standard specifies, with reference to ISO 230-1, the geometric tests and corresponding tolerances for self-centring, manually-operated chucks for machine tools with more than two jaws.

This type of chuck has jaws known as "one-piece hard jaws", the relatively large stroke of which allows quick adaptation to the most varied sizes of workpieces without dismounting.

This International Standard deals only with the inspections of rotational accuracy of the chuck, the straightening and the centring of workpieces. It is not applicable to other dynamic quantities, such as measurement of counterbalancing or measurements gripping powers.

2 Normative references STANDARD PREVIEW

The following referenced documents are indispensable for the application of this document. For dated references, only the edition cited applies. For undated references, the latest edition of the referenced document (including any amendments) applies. 3089:2005

ISO 230-1:1996, Test code for machine tools Part 1: Geometric accuracy of machines operating under noload or finishing conditions

3 Preliminary remarks

All dimensions and tolerances in this International Standard are expressed in millimetres.

4 Accuracy classes

Unlike the previous edition, this International Standard specifies only one accuracy class.

5 Geometric tests

5.1 Master pinion

Tightening of the chuck on the test mandrels (test G3) or on the test rings (test G4 to G7) shall be carried out using the master pinion only. The master pinion is a pinion nominated as the reference pinion.

5.2 Input torque

For geometric tests, the input torque shall be the same — approximately 67 % of maximum input torque as specified by the manufacturer.

5.3 Test mandrels

The test mandrels shall be manufactured from solid steel and hardened to avoid damage to external surface due to the gripping force of the chuck. The accuracy of test mandrels used shall be as specified in ISO 230-1:1996, A.3, for test mandrels of similar diameters.

5.4 Test rings

5.4.1 General

Test rings/discs shall be manufactured from solid steel and hardened to avoid damage to the active surfaces due to the gripping force of the chuck. In order to minimize the effects of possible distortions of the test ring, it is recommended that readings be taken next to the jaws.

5.4.2 Accuracy of the test rings for external jaws

The accuracy of test rings/discs for external jaws should satisfy the values listed in Table 1.

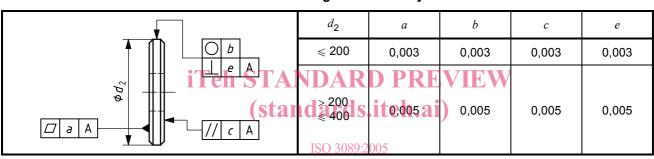


Table 1 — Test rings for external jaws

https://standards.iteh.ai/catalog/standards/sist/441974a8-51cc-4f2a-af57-

b23fd9a083d5/iso-3089-2005

5.4.3 Accuracy of the test rings for internal jaws

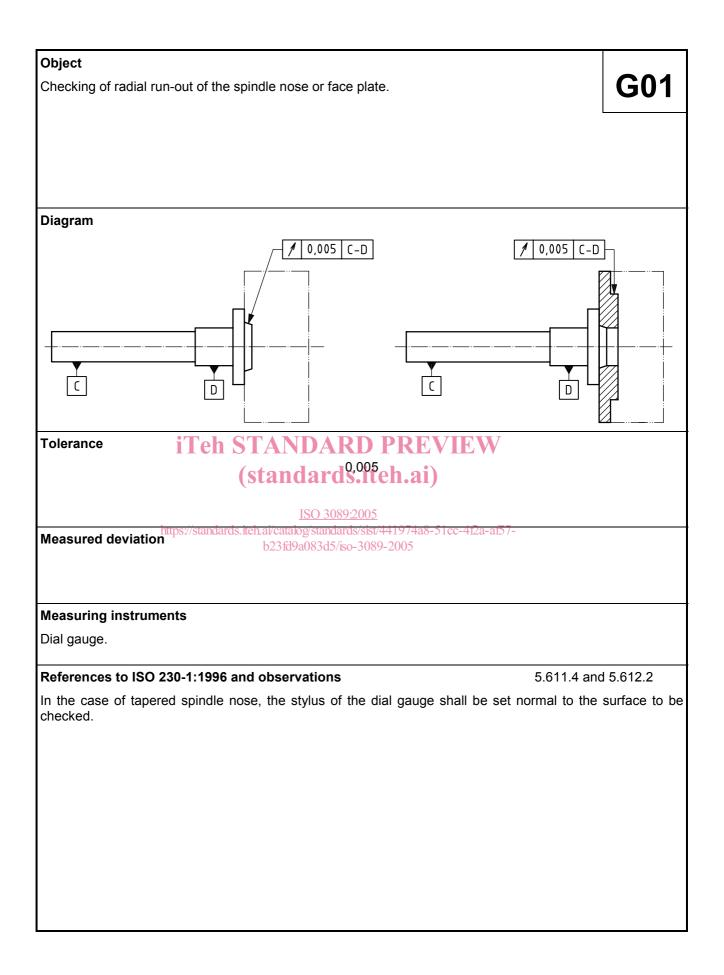
The accuracy of test rings for internal jaws should satisfy the values listed in Table 2.

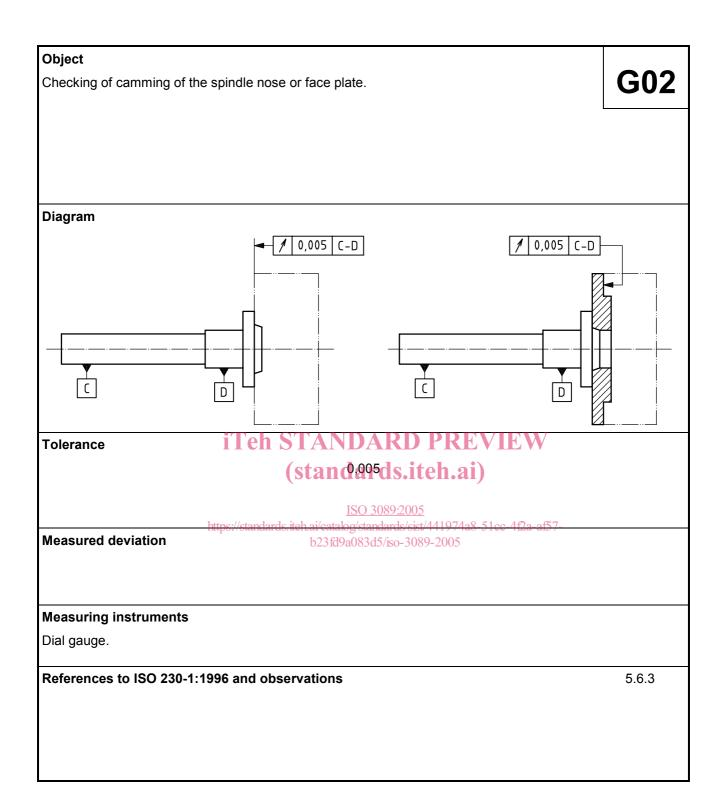
Table 2 — Test rings for internal jaws

d_3	f	g	h	k
≼ 125	0,003	0,003	0,003	0,003
> 125 ≼ 315	0,005	0,005	0,005	0,005

5.5 Spindle or face plate accuracy

Since all the geometric tests to be carried out involve the chuck rotation, the chuck should be mounted on a test spindle either directly or by means of a face plate. The radial run-out on the outside diameter of the test spindle or face plate and the camming at any point on its face shall have been previously checked as described by G01 and G02.





5.6 Chuck accuracy

