INTERNATIONAL STANDARD

ISO 366-2

Second edition 2009-03-01

Textile machinery and accessories — Reeds —

Part 2:

Dimensions and designation of metal reeds with plate baulk

Ten ST Matériel pour l'industrie textile — Peignes —

Partie 2: Dimensions et désignation des peignes métalliques soudés à bandes

ISO 366-2:2009 https://standards.iteh.ai/catalog/standards/sist/45778fff-8cbf-4b2f-ba56-b92e5191bf50/iso-366-2-2009



PDF disclaimer

This PDF file may contain embedded typefaces. In accordance with Adobe's licensing policy, this file may be printed or viewed but shall not be edited unless the typefaces which are embedded are licensed to and installed on the computer performing the editing. In downloading this file, parties accept therein the responsibility of not infringing Adobe's licensing policy. The ISO Central Secretariat accepts no liability in this area.

Adobe is a trademark of Adobe Systems Incorporated.

Details of the software products used to create this PDF file can be found in the General Info relative to the file; the PDF-creation parameters were optimized for printing. Every care has been taken to ensure that the file is suitable for use by ISO member bodies. In the unlikely event that a problem relating to it is found, please inform the Central Secretariat at the address given below.

iTeh STANDARD PREVIEW (standards.iteh.ai)

ISO 366-2:2009 https://standards.iteh.ai/catalog/standards/sist/45778fff-8cbf-4b2f-ba56-b92e5191bf50/iso-366-2-2009



COPYRIGHT PROTECTED DOCUMENT

© ISO 2009

All rights reserved. Unless otherwise specified, no part of this publication may be reproduced or utilized in any form or by any means, electronic or mechanical, including photocopying and microfilm, without permission in writing from either ISO at the address below or ISO's member body in the country of the requester.

ISO copyright office
Case postale 56 • CH-1211 Geneva 20
Tel. + 41 22 749 01 11
Fax + 41 22 749 09 47
E-mail copyright@iso.org
Web www.iso.org

Published in Switzerland

Con	ntents	Page
Forew	word	iv
1	Scope	1
2	Dimensions	1
3	Designation	1

iTeh STANDARD PREVIEW (standards.iteh.ai)

ISO 366-2:2009 https://standards.iteh.ai/catalog/standards/sist/45778fff-8cbf-4b2f-ba56-b92e5191bf50/iso-366-2-2009

Foreword

ISO (the International Organization for Standardization) is a worldwide federation of national standards bodies (ISO member bodies). The work of preparing International Standards is normally carried out through ISO technical committees. Each member body interested in a subject for which a technical committee has been established has the right to be represented on that committee. International organizations, governmental and non-governmental, in liaison with ISO, also take part in the work. ISO collaborates closely with the International Electrotechnical Commission (IEC) on all matters of electrotechnical standardization.

International Standards are drafted in accordance with the rules given in the ISO/IEC Directives, Part 2.

The main task of technical committees is to prepare International Standards. Draft International Standards adopted by the technical committees are circulated to the member bodies for voting. Publication as an International Standard requires approval by at least 75 % of the member bodies casting a vote.

Attention is drawn to the possibility that some of the elements of this document may be the subject of patent rights. ISO shall not be held responsible for identifying any or all such patent rights.

ISO 366-2 was prepared by Technical Committee ISO/TC 72, *Textile machinery and accessories*, Subcommittee SC 3, *Machinery for fabric manufacturing including preparatory machinery and accessories*.

This second edition cancels and replaces the first edition (ISO 366-2:1988), which has been technically revised.

(standards.iteh.ai)

ISO 366 consists of the following parts, under the general title *Textile machinery and accessories* — *Reeds*:

- Part 1: Pitch bound reeds Dimensions by 2e5191bf50/iso-366-2-2009
- Part 2: Dimensions and designation of metal reeds with plate baulk
- Part 3: Dimensions and designation of metal reeds with double-spring baulk
- Part 4: Dimensions and designation of plastic-bound metal reeds
- Part 5: Dimensions and designation of profile capsules

Textile machinery and accessories — Reeds —

Part 2:

Dimensions and designation of metal reeds with plate baulk

1 Scope

This part of ISO 366 specifies the dimensions and designation of metal reeds with plate baulk for weaving machines.

2 Dimensions

The dimensions of metal reeds with plate baulk shown in Figure 1 and given in Table 1, and the tolerance of perpendicularity of dents according to Figure 2, shall be met.

3 Designation

(standards.iteh.ai)

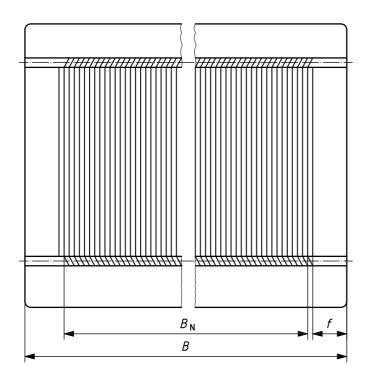
The designation of metal reeds with plate balling shall include the following information in the order given:

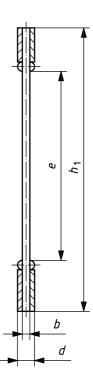
https://standards.iteh.ai/catalog/standards/sist/45778fff-8cbf-4b2f-ba56-

- a) "Metal reeds with plate baulk"; b92e5191bf50/iso-366-2-2009
- b) reference to this part of ISO 366, i.e. ISO 366-2;
- c) inner height of the reed, *e*, in millimetres;
- d) total height of the reed, h₁, in millimetres;
- e) thickness of the reed baulk, *d*, in millimetres;
- f) width of the dents of the reed, b, in millimetres;
- g) type of steel used for the dents of the reed, i.e. plain or stainless.

EXAMPLE A metal reed with plate baulk of total height $h_1 = 150$ mm, of thickness of reed baulk of d = 8 mm and having dents of width b = 4 mm, made of stainless steel, is designated as follows:

Metal reed with plate baulk ISO 366-2 - 150 \times 8 \times 4 stainless steel





Key

- B overall width of reed
- B_{N} usable width
- b width of dents of reed
- d thickness of reed baulk
- e inner height of reed
- h_1 total height of reed
- f width of end piece

iTeh STANDARD PREVIEW (standards.iteh.ai)

ISO 366-2:2009

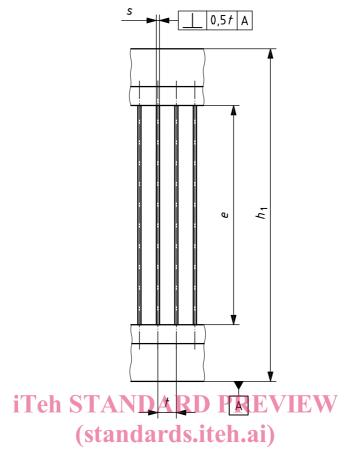
https://standards.iteh.ai/catalog/standards/sist/45778fff-8cbf-4b2f-ba56-b92e5191bf50/iso-366-2-2009

Figure 1 — Metal reed with plate baulk

Table 1 — Dimensions of metal reeds with plate baulk

Dimensions in millimetres

	Width of dents of reed b						
Total height		3			4		
of reed	Thickness of reed baulk						
	5	5,5	8	6	6,5	8	
90							
100							
110							
120							
130							
140							
150							
160							
180							
NOTE The grey table elements show the dimensions recommended for metal reed with plate baulk.							



Key

e inner height of reed

ISO 366-2:2009

h₁ total height of reed https://standards.iteh.ai/catalog/standards/sist/45778fff-8cbf-4b2f-ba56-

s thickness of dents

b92e5191bf50/iso-366-2-2009

t distance of dents

Figure 2 — Tolerance of perpendicularity of dents in relation to base of reed

ISO 366-2:2009(E)

iTeh STANDARD PREVIEW (standards.iteh.ai)

ISO 366-2:2009 https://standards.iteh.ai/catalog/standards/sist/45778fff-8cbf-4b2f-ba56-b92e5191bf50/iso-366-2-2009