International Standard



502

INTERNATIONAL ORGANIZATION FOR STANDARDIZATION●МЕЖДУНАРОДНАЯ ОРГАНИЗАЦИЯ ПО СТАНДАРТИЗАЦИИ●ORGANISATION INTERNATIONALE DE NORMALISATION

Coal — Determination of caking power — Gray-King coke test

Charbon — Détermination du pouvoir agglutinant — Essai Gray-King

Second edition — 1982-02-15

iTeh STANDARD PREVIEW (standards.iteh.ai)

ISO 502:1982 https://standards.iteh.ai/catalog/standards/sist/bde1685e-67ba-4514-a135-64237aa70dcf/iso-502-1982

UDC 662.66:536.421.5

Descriptors: coal, tests, caking, carbon electrodes, determination, bulk density.

Ref. No. ISO 502-1982 (E)

O 502-1982 (E

Foreword

ISO (the International Organization for Standardization) is a worldwide federation of national standards institutes (ISO member bodies). The work of developing International Standards is carried out through ISO technical committees. Every member body interested in a subject for which a technical committee has been set up has the right to be represented on that committee. International organizations, governmental and non-governmental, in liaison with ISO, also take part in the work.

Draft International Standards adopted by the technical committees are circulated to the member bodies for approval before their acceptance as International Standards by the ISO Council.

International Standard ISO 502 was developed by Technical Committee ISO/TC 27, Solid mineral fuels.

(standards.iteh.ai

This second edition was submitted directly to the ISO Council, in accordance with clause 5.10.1 of part 1 of the Directives for the technical work of ISO. It cancels and replaces the first edition (i.e. ISO 502-1974), which had been approved by the member bodies of the following countrieshttps://standards.iteh.ai/catalog/standards/sist/bde1685e-67ba-4514-a135-

64237aa70dcf/iso-502-1982

Australia India Austria Italy Belgium Japan Netherlands Brazil Chile New Zealand Romania South Africa, Rep. of Spain

Czechoslovakia **Philippines** Switzerland Turkey United Kingdom

Denmark Germany, F.R. Poland **Portugal** **USSR** Yugoslavia

The member body of the following country had expressed disapproval of the document on technical grounds:

France

Coal — Determination of caking power — Gray-King coke test

Introduction

The purpose of the Gray-King coke test, which is one of the parameters adopted for the International Classification of Hard Coal by Type by the United Nations Economic Commission for Europe, is to assess the caking properties of a type of coal or a blend of coals by carbonizing under standard conditions.

Although the Gray-King test and the Roga test both assess the caking properties of a coal, they do not measure precisely the same parameters and should not be regarded as alternative methods.

Bulk density at 25 °C

1,00 to 1,05 g/cm3 (see the annex)

Relative density at 25 °C (see 10.2) 2.05 to 2.09

Size analysis:

Retained on 212 µm test sieve nil

Through 212 µm test sieve,

less than 26 % retained on 125 µm test sieve

Through 125 µm test sieve, retained on 63 µm test sieve

10 to 40 %

50 to 85 %

Scope and field of application TANDARD Through 63 µm test sieve

This International Standard specifies a method of assessing the ds.iteh.ai) caking power of coal under standard conditions.

Apparatus

ISO 502:1982

Reference

ISO 1014, Coke - Determination of true relative density, apparent relative density and porosity.

Principle

The sample is heated under standard conditions to a final temperature of 600 °C. The coke residue obtained is classified by reference to a series of standard residues. If the coke residue produced is so swollen that it fills the cross-section of the retort tube, the determination is repeated with the coal admixed with a suitable quantity of electrode carbon or equivalent material. For these highly swelling coals, the Gray-King coke type is defined by the minimum amount of electrode carbon required to produce a strong hard coke residue of the same volume as the original coal and electrode carbon mixture.

Reagent

Standard electrode carbon (see 10.1)

High temperature electrode carbon:

less than 1 % Moisture

Volatile matter less than 1,5 %

Ash less than 5 %

https://standards.iteh.ai/catalog/standards/5t/fbdeFurnface/thofizontall electric, 50 mm internal diameter 64237aa70dcf/iso-ānd-300mm long, with one end closed and the other carrying a plug of insulating material which is bored centrally with a hole 25 mm in diameter. The winding of the furnace shall be such that the middle 200 mm is at a uniform temperature within ± 5 °C at both 300 and 600 °C. Alternatively, the furnace may be constructed from an electrically-heated aluminium-bronze block, with one or several bores of 25 mm diameter. The furnace shall be insulated and located in a cover of metal or other suitable material, and shall be equipped with a suitable thermocouple. Iving above the retort tube when the latter is in position and with the junction at the centre of the furnace. An indicator shall be provided for showing the furnace temperature with an accuracy of ± 5 °C. A suitable means of controlling the energy input shall also be provided to permit an increase in temperature at a rate of 5 °C/min. A multiple tube furnace to allow simultaneous determinations is convenient. The furnace may be of the fixed type or mounted on rails. Suitable furnaces are shown in figures 2 and 3.

- Retort tube (see figure 4): A heat-resistant glass or transparent silica tube, 20 mm internal diameter and 300 mm long, closed at one end, with a side arm, 8 mm internal diameter and 50 mm long, sealed in at a distance of about 20 mm from the open end. The tube shall be smooth and either of uniform bore, or with a slight taper (19 mm to 21 mm) such that the open end is the larger.
- 5.3 Distance rod, with a flat disk at one end to assist in the packing of the coal and to indicate the free end of the coal sample in the retort tube.

Receiver and outlet tube: A glass vessel of adequate size suitably supported and attached to the side arm of the retort tube, fitted with an outlet tube leading to atmosphere or to a piece of small bore silica tubing at the end of which the gas leaving the receiver can be burned. The receiver may conveniently be a U-tube which can be immersed in water.

Preparation of sample

The coal used for the determination of the Gray-King coke type is the analysis sample ground to pass a sieve of 200 μm aperture. If necessary, expose the sample in a thin layer for the minimum time required for the moisture content to reach approximate equilibrium with the laboratory atmosphere.

Before commencing the determination, mix the air-dried sample thoroughly for at least 1 min, preferably by mechanical means. The sample shall be prepared on the same day as the determination is carried out.

Procedure

Coals with a Gray-King coke type within the range A to G₂ (see 10.3)

Raise the temperature of the furnace until it is steady at 325 °C.

Weigh on a scoop 20 to 20,01 g of the sample and transfer it to ard s.iteh.ai) the retort tube (5.2), held in such a manner that the coal cannot enter the side arm. Complete the transfer with a soft brush and allow the coal to fall to the far end of the retort tube. Hold the tube horizontally, insert the distance roda(513) southat the face tandar of the disk is 150 mm from the closed end of the retort tube and 70 dcf spread the coal into a layer of uniform depth by shaking and turning. Withdraw the distance rod and insert a flattened pad of asbestos wool or a notched asbestos disk to retain the coal in position. Without disturbing the position of the coal, close the open end of the retort tube with a heat-resisting stopper. Connect the receiver (5.4) to the side arm and insert the retort tube in position in the furnace (5.1) so that the centre of the coal layer coincides with the centre of the furnace. If the furnace is mounted on rails, clamp the retort tube in a horizontal position and run the furnace into position.

Raise the energy input to the furnace in such a manner that the temperature of 325 °C is regained in 3 to 7 min and maintain a uniform rate of rise of 5 °C/min thereafter until a temperature of 590 °C is reached. At this point, regulate the energy input to the furnace so that a temperature of 600 °C is reached, and maintain this temperature for 15 min.

Withdraw the retort tube (or retract the furnace) and allow it to cool. Detach the receiver, remove the stopper and slide the coke residue out for examination.

NOTE - If the coal has an ash greater than 10 %, the Gray-King result may be affected.

7.2 Coals with a Gray-King coke type greater than **G**₂ (see 10.3)

Weigh X g of the electrode carbon (4.1), where X is always an integer, into a weighing bottle and add (20 - X) g of the coal sample. Insert the stopper and mix the contents thoroughly.

Transfer the mixture to the retort tube and proceed exactly as specified in 7.1.

Repeat the determination if necessary, varying the amount of electrode carbon in 20 g of the mixture, until a coke residue of type G is obtained using the minimum mass of electrode carbon.

Expression of results

Report the Gray-King coke type of a coal by reference to figure 1 and the table, where the appearance of typical coke residues is described and illustrated. For coals giving a coke type with an index greater than G2, the subscript defines the minimum number of grams of electrode carbon added to produce a standard G type coke residue.

Precision of the method

Type of coke	Maximum acceptable difference between results	
	Same laboratory (Repeatability)	Different laboratories (Reproducibility)
A to G ₁ Greater than G ₁	One letter One unit in the subscript	One letter One unit in the subscript

9.1 Repeatability

The results of duplicate determinations, carried out at different times in the same laboratory by the same operator using the same apparatus on the same analysis sample, shall not differ by more than the above value.

9.2 Reproducibility

The means of the results of duplicate determinations, carried out in each of two different laboratories on representative portions taken from the same analysis sample after the last stage of sample preparation, shall not differ by more than the above value.

Notes on procedure

It has been shown that materials other than standard electrode carbon may be used, although it has not yet been possible to define parameters to include all such materials. Any material which has been found by experiment to produce results equivalent to those obtained when using standard electrode carbon may be used. To enable these experiments to be carried out, the United Kingdom is willing to supply a sample of equivalent anthracite with the following size range:

Retained on 212 μm test sieve	nil
Through 212 μm, retained on 125 μm	5 to 10 %
Through 125 μm, retained on 63 μm	20 to 25 %
Through 63 μm	65 to 75 %

- 10.2 Determine the true relative density using a density bottle (see ISO 1014). To ensure complete wetting of the electrode carbon, use a 1 % solution of a wetting agent and evacuate the density bottle containing the electrode carbon and wetting agent solution to a pressure of 8 kPa* in a vacuum desiccator. Maintain this vacuum for 10 min before transferring the density bottle to a water-bath thermostatically controlled at 25 °C.
- **10.3** Although there is no precise relationship between the crucible swelling number and the Gray-King coke type, the following table shows the broad relationship to be expected. This will be found useful for indicating the necessity for blending with electrode carbon and the probable amount required.

Crucible swelling number	Gray-King coke type
0 to 1/2	A to B
1 to 4	C to G ₂
4 1/2 to 6	F to G ₄
6 1/2 to 8	G ₃ to G ₉
8 1/2 to 9	G ₇ or above

The above relationship is known to be applicable to United Kingdom coals and is intended only as a general guide. Each country should determine the correlation applicable to its own coals

11 Test report

The test report shall include the following particulars:

- a) an identification of the product tested;
- b) the reference of the method used;
- c) the results and the method of expression used;
- d) any unusual features noted during the determination;
- e) any operation not included in this International Standard, or regarded as optional.

iTeh STANDARD PREVIEW (standards.iteh.ai)

ISO 502:1982 https://standards.iteh.ai/catalog/standards/sist/bde1685e-67ba-4514-a135-64237aa70dcf/iso-502-1982

^{* 8} kPa = 80 mbar




Figure 1 — Gray-King coke type

COPYRIGHT RESERVED

Published with permission of The Controller of Her Majesty's Stationery Office, London, U.K.


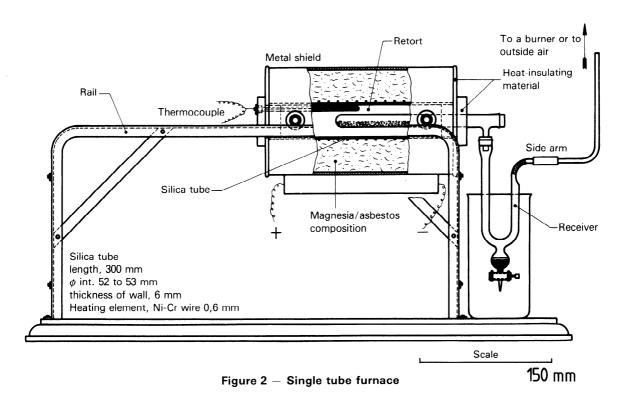


Table — Classification of Gray-King coke type



Dimensions in millimetres iTeh STANDARD PRE (standards.iteh.ai Aluminium-bronze block https://standards.iteh.ai/catalog/standards/sist/bde 64237aa70dcf/iso-502-1982 600 W heating elements Casing of 10 mm Thermal fuse asbestos-cement board 298 Soft asbestos packing 600 W heating elements Thermocouple support Details of underside of furnace Framework of 25 \times 25 \times 3 angle iron 305 Control panel insulating sheet of 3 mm thick Control box and energy regulator Spring clips for tar traps Figure 3 — Multiple tube furnace

Dimensions in millimetres

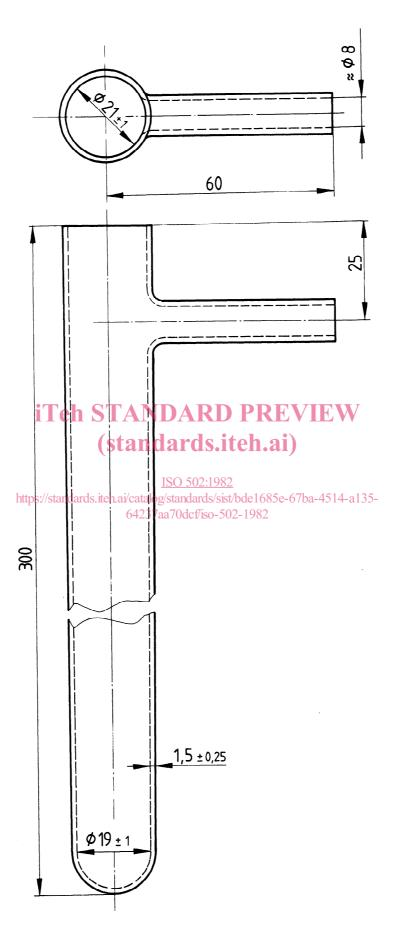


Figure 4 - Retort tube