This document is not an ASTM standard and is intended only to provide the user of an ASTM standard an indication of what changes have been made to the previous version. Because it may not be technically possible to adequately depict all changes accurately, ASTM recommends that users consult prior editions as appropriate. In all cases only the current version of the standard as published by ASTM is to be considered the official document.



# Designation: D5015-95 Designation: D 5015 - 02 (Reapproved 2008)

# Standard Test Method for pH of Atmospheric Wet Deposition Samples by Electrometric Determination<sup>1</sup>

This standard is issued under the fixed designation D 5015; the number immediately following the designation indicates the year of original adoption or, in the case of revision, the year of last revision. A number in parentheses indicates the year of last reapproval. A superscript epsilon ( $\varepsilon$ ) indicates an editorial change since the last revision or reapproval.

## 1. Scope

1.1 This test method is applicable to the determination of pH in atmospheric wet deposition samples by electrometric measurement using either a pH half cell with a reference probe or a combination electrode as the sensor.

1.2 This standard does not purport to address all of the safety concerns, if any, associated with its use. It is the responsibility of the user of this standard to establish appropriate safety and health practices and determine the applicability of regulatory limitations prior to use.

#### 2. Referenced Documents

2.1 ASTM Standards: <sup>2</sup>

D 1129 Terminology Relating to Water

D 1193Specification for Reagent Water<sup>2</sup> Specification for Reagent Water

D 1356 Terminology Relating to Sampling and Analysis of Atmospheres

D 2777 Practice for Determination of Precision and Bias of Applicable Test Methods of Committee D-19D19 on Water

D 5012 Guide for Preparation of Materials Used for the Collection and Preservation of Atmospheric Wet Deposition

D 5111 Guide for Choosing Locations and Sampling Methods to Monitor Atmospheric Deposition at Non-Urban Locations E 1 Specification for ASTM Liquid-in-Glass Thermometers

E380Practice for Use of the International System of Units (SI) (the Modernized Metric System) IEEE/ASTM SI-10 Standard for Use of the International

## 3. Terminology

3.1 Definitions:

# <u>ASTM D5015-02(2008)</u>

3.1.1 *pH*—the negative logarithm to the base ten of the conventional hydrogen ion activity. 3.1.2 For definitions of other terms used in this test method, refer to Terminology D 1129 and D 1356. For an explanation of the metric system including units, symbols, and conversion factors, see Practice E 380.

# 4. Summary of Test Method

4.1 The pH meter and the associated electrodes are calibrated with two reference buffer solutions that bracket the anticipated sample pH. The pH of the wet deposition sample is determined from this calibration and a quality control standard. The quality control standard is necessary in this application to evaluate the bias due to residual liquid junction potentials and to correct for this bias.

4.2 The pH of a solution is related to the EMF (millivolts) of a pH electrode system according to the operational definition for a two-point calibration:

$$pH(X) = pH(S_1) + \frac{E_X - E_{S_1}}{E_{S_2} - E_{S_1}} [pH(S_2) - pH(S_1)]$$
(1)

System of Units (SI): The Modern Metric System

Current edition approved Aug. 1, 2008. Published September 2008. Originally approved in 1989. Last previous edition approved in 2002 as D 5015 - 02.

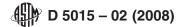
Copyright © ASTM International, 100 Barr Harbor Drive, PO Box C700, West Conshohocken, PA 19428-2959, United States.

<sup>&</sup>lt;sup>1</sup> This test method is under the jurisdiction of ASTM Committee D-22 on Sampling and Analysis of Atmospheres and is the direct responsibility of Subcommittee D22.06 on Atmospheric Deposition.

Current edition approved Jan. 15, 1995. Published March 1995. Originally published as D5015-89. Last previous edition D5015-89.

<sup>&</sup>lt;sup>1</sup>This test method is under the jurisdiction of ASTM Committee D22 on Air Quality and is the direct responsibility of Subcommittee D22.03 on Ambient Atmospheres and Source Emissions.

<sup>&</sup>lt;sup>2</sup> For referenced ASTM standards, visit the ASTM website, www.astm.org, or contact ASTM Customer Service at service@astm.org. For Annual Book of ASTM Standards , Vol 11.01.volume information, refer to the standard's Document Summary page on the ASTM website.



where: pH (X) = pH of an unknown sample, pH (S<sub>1</sub>) = pH of a Standard Solution 1, pH (S<sub>2</sub>) = pH of a Standard Solution 2,  $E_X$  = EMF (mV) measured in an unknown sample,  $E_{S_1}$  = EMF (mV) measured in Standard Solution 1, and  $E_{S_2}$  = EMF (mV) measured in Standard Solution 2.

## 5. Significance and Use

5.1 The accurate measurement of pH in atmospheric wet deposition is an essential and critically important component in the monitoring of atmospheric wet deposition for trends in the acidity and overall air quality. Atmospheric wet deposition is, in general, a low ionic strength, unbuffered solution. Special precautions, as detailed in this test method, are necessary to ensure accurate pH measurements (1)  $.^3$  Special emphasis must be placed on minimizing the effect of the residual liquid junction potential bias.

5.2 This test method is applicable only to the measurement of pH in atmospheric wet deposition. Its use in other applications may result in inaccuracies.

5.3 Fig. 1 provides a frequency distribution of precipitation pH values measured in conjunction with a national monitoring program within the United States. These data are an indication of the range of pH values common to atmospheric wet deposition.

#### 6. Interferences

6.1 The pH meter and the associated electrodes reliably measure pH in nearly all aqueous solutions and in general are not subject to solution interferences from color, turbidity, oxidants, or reductants.

6.2 The pH of an aqueous solution is affected by the temperature. The electromotive force (EMF) between the glass and the reference electrode is a function of temperature as well as pH. Temperature effects can be approximately compensated for automatically or manually depending on the pH meter selected.

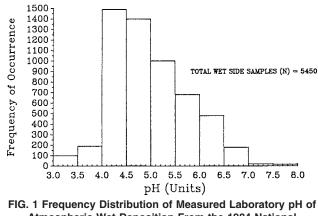
6.3 Organic materials dispersed in water appear to poison the glass electrode, particularly when analyzing low ionic strength solutions. Difficulty encountered when standardizing the electrode(s), erratic readings, or slow response times may be an indication of contamination of the glass bulb or the liquid junction of the reference electrode. To remove these coatings, refer to the manual accompanying the probe for the manufacturer's recommendations.

6.4 When analyzing samples that have low ionic strengths, such as wet deposition, an effect known as "residual junction potential" can lead to errors as large as 0.3 pH units. This error occurs when the junction potential of the sample differs greatly from that of the standard. These conditions are frequently met in wet deposition analyses when the electrodes are calibrated with high ionic strength standard reference buffers. In many cases, this error has been reduced by using a reference electrode with a ceramic junction (2, 3).

6.5 To speed electrode equilibration, the sample should be agitated prior to measurement. Care must be taken, however, to avoid introducing a source of error known as "residual streaming potential" that can result in a significant difference between the stirred and unstirred pH of the sample (4). The magnitude of the streaming potential is dependent on the electrodes and on the stirring rate. Differences in pH for stirred and unstirred wet deposition samples when the electrode assembly has been calibrated only with quiescent reference standards average 0.05 pH units at a stirring rate of four revolutions per second.

<sup>3</sup> Annual Book of ASTM Standards, Vol 11.03.

<sup>3</sup> The boldface numbers in parentheses refer to the list of references at the end of this standard.



Atmospheric Wet Deposition From the 1984 National Atmospheric Deposition Program (NADP)/National Trends Network (NTN)

# D 5015 – 02 (2008)

6.5.1 Eliminate the errors associated with residual streaming potentials by agitating all calibration standards and wet deposition samples thoroughly to speed electrode equilibration and then allowing each aliquot to become quiescent before taking a pH reading.

6.5.2 If magnetic stirring is used, take care not to contaminate the sample when inserting the stirring bar. Maintain an air space between the surface of the stirring motor and the sample container to prevent heating the wet deposition sample.

6.6 Laboratories used for the measurements of pH should be free from gaseous and particulate contaminants that may affect the true solution pH. Fumes from mineral acids such as hydrochloric acid, sulfuric acid, and nitric acid should be kept isolated from areas where pH measurements are made as well as alkaline fumes from solutions such as ammonia.

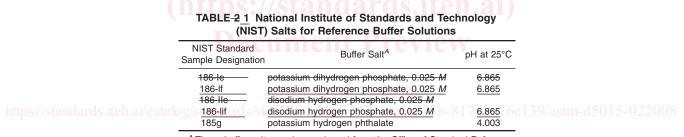
# 7. Apparatus and Equipment

7.1 Laboratory pH Meter—The meter may have either an analog or digital display with a readability of at least 0.01 pH units. A meter that has separate calibration and slope adjustment features and is electrically shielded to avoid interferences from stray currents or static charge is necessary. It may be powered by battery or 110  $\frac{V ac line}{VAC}$ ; if battery powered, the meter must have a battery check feature. A temperature compensator control for measurements at temperatures other than 25°C is desirable.

7.2 *Sensing Electrode*—Select a general purpose glass electrode that meets the performance criteria described in 12.2. This electrode type is characterized by a quick response, and has a useful range from 2 to 11 pH units. This electrode should be used exclusively for atmospheric wet deposition measurements.

7.3 *Reference Electrode*—The reference electrode recommended for wet deposition analysis is one equipped with a ceramic junction with controlled leakage of the internal electrolyte fill solution. The ceramic construction minimizes differences in potential between high ionic strength buffers and low ionic strength samples thus reducing errors from residual junction potential (1). Table 1 lists three possibilities for suitable reference electrodes that have been found to be satisfactory. Other electrodes having similar characteristics are also suitable. This electrode should be used exclusively for atmospheric wet deposition measurements.). This electrode should be used exclusively for atmospheric wet deposition measurements.

7.4 *Combination Electrode*—The combination electrode combines the indicating and reference elements in a single unit. A ceramic reference junction is recommended (see 7.3). Since sample volume requirements are a consideration when analyzing wet deposition samples, combination electrodes are more convenient than separate glass and reference electrodes. This electrode should be used exclusively for atmospheric wet deposition measurements and must meet the criteria stated in 12.2-.



<sup>A</sup> These buffer salts can be purchased from the Office of Standard Reference Materials, National Institute of Standards and Technology, Gaithersburg, MD 20899.

7.5 *Temperature Control*—Use either a constant temperature water bath, a temperature compensator, or a thermometer (see Specification E 1) to verify that all standards and samples are maintained at temperatures within  $\pm 1^{\circ}$ C of one another. If a thermometer is used, select one capable of being read to the nearest 1°C and covering the range from 0 to 40°C.

7.6 *Stirring Device (Optional)*—Electric or water-driven. If an electric stirrer is selected, leave an air gap or place an insulating pad between the stirrer surface and the solution container to minimize heating of the sample. Use a fluorocarbon-coated stirring bar.

7.7 *Storage of Electrodes*—When not in use, soak the electrodes in a solution that is 0.1 mol/L of potassium chloride and 0.1 mmol/L of hydrochloric acid. Do not store the electrodes in buffers, concentrated acids, concentrated potassium chloride, basic solutions, or distilled water. Some manufacturers recommend dry storage for specific types of electrodes. If the electrode is of this specific type, store dry. Use these electrodes exclusively for atmospheric wet deposition measurements.

#### 8. Reagents and Materials

8.1 *Purity of Reagents*—Use reagent or higher grade chemicals for all solutions. All reagents shall conform minimally to the specifications of the Committee on Analytical Reagents of the American Chemical Society (ACS)<sup>4</sup>where such specifications are available.

<sup>&</sup>lt;sup>4</sup> Annual Book of ASTM Standards, Vol 14.03. Reagent Chemicals, American Chemical Society Specifications, American Chemical Society, Washington, DC. For suggestions on the testing of reagents not listed by the American Chemical Society, see Analar Standards for Laboratory Chemicals, BDH Ltd., Poole, Dorset, U.K., and the United States Pharmacopeia and National Formulary, U.S. Pharmaceutical Convention, Inc. (USPC), Rockville, MD.