## INTERNATIONAL STANDARD

ISO 10552

Third edition 2014-10-01

# Timekeeping instruments — Crowns and sealed tubes — Designs and dimensions

*Instruments horaires — Couronnes et tubes étanches — Constructions et dimensions* 

### iTeh STANDARD PREVIEW (standards.iteh.ai)

ISO 10552:2014 https://standards.iteh.ai/catalog/standards/sist/21cd6109-2608-4790-a888-0d126b18130d/iso-10552-2014



## iTeh STANDARD PREVIEW (standards.iteh.ai)

ISO 10552:2014 https://standards.iteh.ai/catalog/standards/sist/21cd6109-2608-4790-a888-0d126b18130d/iso-10552-2014



#### COPYRIGHT PROTECTED DOCUMENT

© ISO 2014

All rights reserved. Unless otherwise specified, no part of this publication may be reproduced or utilized otherwise in any form or by any means, electronic or mechanical, including photocopying, or posting on the internet or an intranet, without prior written permission. Permission can be requested from either ISO at the address below or ISO's member body in the country of the requester.

ISO copyright office
Case postale 56 • CH-1211 Geneva 20
Tel. + 41 22 749 01 11
Fax + 41 22 749 09 47
E-mail copyright@iso.org
Web www.iso.org

Published in Switzerland

Coı	ntent	ts	Page
Fore	word		iv
1	Scop	oe	1
2	Norr	mative references	1
3	Terms and definitions		
4	<b>Sym</b> 4.1 4.2	Crowns Sealed tubes	1
5	<b>Crov</b> 5.1 5.2	wns and sealed tubes — Designs and dimensions Crowns with one gasket Sealed tubes	
6	Desi	ignations	3

## iTeh STANDARD PREVIEW (standards.iteh.ai)

ISO 10552:2014 https://standards.iteh.ai/catalog/standards/sist/21cd6109-2608-4790-a888-0d126b18130d/iso-10552-2014

#### Foreword

ISO (the International Organization for Standardization) is a worldwide federation of national standards bodies (ISO member bodies). The work of preparing International Standards is normally carried out through ISO technical committees. Each member body interested in a subject for which a technical committee has been established has the right to be represented on that committee. International organizations, governmental and non-governmental, in liaison with ISO, also take part in the work. ISO collaborates closely with the International Electrotechnical Commission (IEC) on all matters of electrotechnical standardization.

The procedures used to develop this document and those intended for its further maintenance are described in the ISO/IEC Directives, Part 1. In particular the different approval criteria needed for the different types of ISO documents should be noted. This document was drafted in accordance with the editorial rules of the ISO/IEC Directives, Part 2 (see www.iso.org/directives).

Attention is drawn to the possibility that some of the elements of this document may be the subject of patent rights. ISO shall not be held responsible for identifying any or all such patent rights. Details of any patent rights identified during the development of the document will be in the Introduction and/or on the ISO list of patent declarations received (see www.iso.org/patents).

Any trade name used in this document is information given for the convenience of users and does not constitute an endorsement.

For an explanation on the meaning of ISO specific terms and expressions related to conformity assessment, as well as information about ISO's adherence to the WTO principles in the Technical Barriers to Trade (TBT) see the following URL: Foreword - Supplementary information

The committee responsible for this document is ISO/TC 114, Horology, Subcommittee SC 7, Overall dimensions.

ISO 10552:2014

This third edition cancels and replaces the second edition (ISO 10552:2012), which has been technically revised.

### Timekeeping instruments — Crowns and sealed tubes — **Designs and dimensions**

#### 1 Scope

This International Standard specifies designs and dimensions of crowns and sealed tubes and their tolerances.

This International Standard is applicable to crowns and sealed tubes of mechanical, electromechanical, and electronic wristwatches of water-resistant designs.

#### **Normative references**

The following documents, in whole or in part, are normatively referenced in this document and are indispensable for its application. For dated references, only the edition cited applies. For undated references, the latest edition of the referenced document (including any amendments) applies.

ISO 286-1, Geometrical product specifications (GPS) — ISO code system for tolerances on linear sizes — Part 1: Basis of tolerances, deviations and fits

ISO 6426-2, Horological vocabulary — Part 2: Technical and commercial definitions

ISO 22810, Horology — Water-resistant watches ds.iteh.ai)

#### ISO 10552:2014

Terms and definitions iteh.ai/catalog/standards/sist/21cd6109-2608-4790-a888-

Od126b18130d/iso-10552-2014

For the purposes of this document, the terms and definitions given in ISO 6426-2 apply.

#### **Symbols**

#### 4.1 Crowns

- $D_1$ outer diameter of the crown (types 1, 2, and 3)
- $D_2$ diameter of the thread (types 1, 2, and 3)
- $D_3$ diameter of the crown hub (types 1, 2, and 3)
- countersink reaming diameter for water-resistant tube into the crown (types 1, 2, and 3)  $D_4$
- $\mathcal{C}$ height of the knurled surface (types 1, 2, and 3)
- $F_1$ protrusion of the crown hub (types 1 and 3)
- $F_2$ sinking of the crown hub (type 2)
- positional dimension of the groove (type 3)  $F_3$
- height of the crown (types 1, 2, and 3) Н
- $P_1$ countersink depth of crown for water-resistant tube (types 1, 2, and 3)
- $P_2$ the tapped part shall be at least three threads long (types 1, 2, and 3)

#### 4.2 Sealed tubes

- $d_1$  fitting diameter (type 1) or head diameter (types 2, 3, and 4)
- $d_2$  diameter of the hole for the winding stem (type 3)
- $d_3$  fitting diameter (types 2 and 3)
- $d_4$  diameter of the hole (types 1, 2, and 4) or of the bore (type 3) for the crown hub
- *l* total length (types 1, 2, 3, and 4)
- $l_1$  length of protrusion of the sealed tube (type 1) or height of the head (types 2, 3, and 4)
- $l_2$  depth of the hollow for the crown hub (type 3)

#### 5 Crowns and sealed tubes — Designs and dimensions

#### 5.1 Crowns with one gasket

Dimensions *C* and *H* (see Figure 1) are variable depending on the customer's specifications.

Other dimensions and tolerances are specified in  $\underline{\text{Tables 1}}$  and  $\underline{\text{2}}$ . Tolerances are specified in accordance with ISO 286-1.

The minimum depth,  $P_1$ , of the crowns (see Figure 1) shall be greater than the length,  $l_1$ , of the sealing tubes (see Figure 2).

The inside diameter of the gaskets of the crowns of types 1 and 2 (see Figure 1) shall be 0,20 mm to 0,25 mm less than the diameter,  $d_1$ , of the sealing tubes of types 1, 2, and 3 (see Figure 2).

For crowns of types 1 and 2 (see Figure 1), the finished thickness after drilling (H minus  $P_2$ ) shall be not less than 0,60 mm.

For crowns of type 1 (see Figure 1), the protrusion,  $F_1$ , of the crown hubs shall be 0,50 mm (tol. js12).

For crowns of type 2 (see Figure 1), the end of the crown hubs,  $F_2$ , shall be recessed 0,10 mm (tol. js12) into the crown with tubes of types 1 and 2, and 0,20 mm (tol. js12) with tubes of type 3.

For crowns of types 1 and 2 (see <u>Figure 1</u> and <u>Table 1</u>), the diameter of the crown hub,  $D_3$ , shall be defined as:

- $D_3 = d_4 0.08$  mm, and
- $D_3 \ge D_2 + 0.27$  mm.

For crowns of type 3 (see Figure 1 and Table 2), the protrusion,  $F_1$ , of the crown hubs shall be between 1,60 mm and 2,60 mm (tol. js12).

For crowns of type 3 (see Figure 1 and Table 3), the positional dimension,  $F_3$ , of the groove shall be between 1,40 mm and 2,00 mm (tol. js12).

#### 5.2 Sealed tubes

In order to maintain a flat surface at the external tube end for types 1, 2, and 3 (see Figure 2), for dimensions with  $d_1$  = 1,50 mm and 1,60 mm, the tube edge curvature shall be shifted (towards the tube end) while remaining tangent to the outer surface indicated by the diameter  $d_1$ .

Dimensions and tolerances for tubes of types 1, 2, 3, and 4 are specified in Tables 3 to 5.

For tubes with wall thicknesses of less than 0.125 mm, the tube shall be soldered.

For stepped tubes, the minimum length of step shall be not less than the stepped diameter.

The total length, *l*, of the tube shall be specified in each case. Values from 0,10 mm, in 0,10 mm graduations, are recommended.

The control of sealibility shall be carried out on watches completed in accordance with ISO 22810.

The use of two gaskets is permissible for crowns of types 1, 2, and 3.

The following dimensions are not recommended for gold tubes:

- tubes of types 1 and 2:  $d_1 = 1,50$  mm;  $d_1 = 1,60$  mm;
- tubes of type 3:  $d_1$  = 1,50 mm;
- tubes of type 4:  $d_1$  = 1,40 mm.

#### 6 Designations

The abbreviated designation of a sealed crown is  $D_1 \times D_2 \times D_3 \times P_1 \times F_1$  type ... ISO 10552.

#### **EXAMPLES**

 $4,00 \times S 0,80 \times 1,17 \times 0,50$  type 1 ISO 10552.

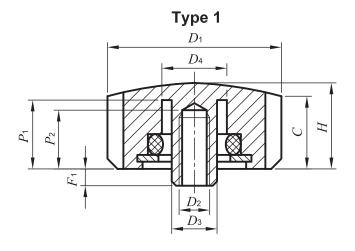
4,00 × S 0,80 × 1,05 × 1,80 type 3 ISO 10552.

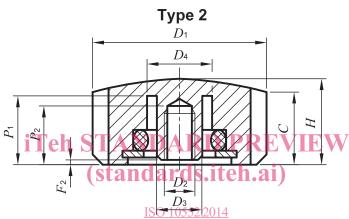
The abbreviated designation of a sealed tube is  $d_1 \times l_1 \times l$  type ... ISO 10552. (**standards.iteh.ai**)

#### **EXAMPLE**

2,00 × 1,90 × 3,50 type 2 ISO 10552. ISO 10552:2014

https://standards.iteh.ai/catalog/standards/sist/21cd6109-2608-4790-a888-0d126b18130d/iso-10552-2014





https://standards.iteh.ai/catalog/standards/sist/21cd6109-2608-4790-a888-0d126b18130d/iso-10552-2014

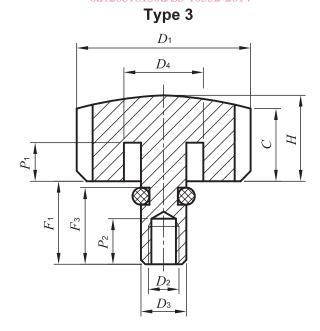


Figure 1 — Crowns

Table 1 — Crowns of types 1 and 2  $\,$ 

Dimensions in millimetres

	$D_1$	$D_2$	$P_1$
	js13		js12
	3,00	S 0,80	1,50
		S 0,90	2,00
			2,20
			2,40
	3,50	S 0,80	1,50
		S 0,90	2,00
			2,20
			2,40
	4,00	S 0,80	1,60
		S 0,90	2,00
		S 1,00	2,20
			2,40
	4,50	S 0,90	1,60
iT	eh STANI	DAR <sup>1</sup> <sup>9</sup> PR	2,00 2,20
	(stand	ards.iteh.a	2,40
	5,00	S 0,90 O 10552:2014	1,60
https://sta	<u>IS</u> ındards.iteh.ai/catalog/s	<u>0 10552:2014</u> standard\$/ <mark>3</mark> is991cd610	9-2608- <b>2</b> , <b>00</b> )-a888-
T	0d126b18	130d/iso-10552-2014	2,20
			2,40
	5,50	S 0,90	1,60
		S 1,00	2,00
			2,20
			2,40
	6,00	S 0,90	1,60
		S 1,00	2,00
			2,20
			2,40
	6,50	S 0,90	1,60
		S 1,00	2,00
			2,20
			2,40
	7,00	S 0,90	1,60
		S 1,00	2,00
			2,20
			2,40