

Designation: E1226-09 Designation: E1226 - 10

Standard Test Method for Pressure and Rate of Pressure Rise for Combustible Dusts Explosibility of Dust Clouds¹

This standard is issued under the fixed designation E1226; the number immediately following the designation indicates the year of original adoption or, in the case of revision, the year of last revision. A number in parentheses indicates the year of last reapproval. A superscript epsilon (ε) indicates an editorial change since the last revision or reapproval.

INTRODUCTION

The primary objective for the laboratory determination of the dust deflagration index, K_{St} , the maximum pressure, P

Particulate solids of combustible materials present a significant risk of dust explosion if suspended in air and subjected to an ignition source. The methods of this standard can be used to determine if a dispersed dust cloud is "explosible" and, if so, to what degree it is explosible, i.e. its "explosibility." Knowledge that a dust may be explosible if dispersed as a dust cloud is important in the conduct of a process hazard safety review. Contained herein is a screening test procedure for the purpose of determining whether a dust sample is explosible.

If a dust is explosible, the explosibility parameters, maximum explosion pressure, P_{max} , and the maximum rate of pressure rise, $(dP/dt)_{;\text{maximum rate of pressure rise, }(dP/dt)_{;\text{maximum rate of pressure rise, }(dP/dt)_{\text{max}}$, is the use of these values for the design of protection systems. These parameters provide a measure of the potential severity of a deflagration of a combustible dust-air mixture. These parameters are a function of many factors, such as the turbulence, concentration, and homogeneity of the dust-air mixture; the type, energy, and location of the ignition source; the geometry of the test vessel; the particle size distribution of the dust; and the initial temperature and pressure of the tested mixture. Therefore, it is necessary to develop a standard laboratory test method, the data from which can be referenced against data from large-scale testing. For information on the sizing of deflagration vents, see NFPA 68.

This test method describes procedures for explosibility testing of dusts in laboratory chambers that have volumes of 20 L or greater. It is the purpose of this test method to provide information that can be used to predict the effects of an industrial scale deflagration of a dust-air mixture without requiring large-scale tests.; and explosibility index, K_{St} , are useful in the design of explosion prevention and control measures as described in national (NFPA) and international (ISO, CEN and others) explosion protection standards.

1. Scope

- 1.1This test method is designed to determine the deflagration parameters of a combustible dust-air mixture within a near-spherical closed vessel of 20 L or greater volume. The parameters measured are the maximum pressure and the maximum rate of pressure rise.
- 1.2Data obtained from this test method provide a relative measure of deflagration characteristics. The data have also been shown to be applicable to the design of protective measures, such as deflagration venting (1).
- 1.3This test method should be used to measure and describe the properties of materials in response to heat and flame under controlled laboratory conditions and should not be used to describe or appraise the fire hazard or fire risk of materials, products, or assemblies under actual fire conditions. However, results of this test may be used as elements of a fire risk assessment that takes into account all of the factors that are pertinent to an assessment of the fire hazard of a particular end use.
- 1.1 Purpose. The purpose of this test method is to provide standard test methods for characterizing the "explosibility" of dust clouds in two ways, first by determining if a dust is "explosible," meaning a cloud of dust dispersed in air is capable of propagating

¹ This test method is under the jurisdiction of ASTM Committee E27 on Hazard Potential of Chemicals and is the direct responsibility of Subcommittee E27.05 on Explosibility and Ignitability of Dust Clouds.

Current edition approved Nov. 15, 2009. Published January 2010. Originally approved in 1988. Last previous edition approved in 2005 as E1226-05 e1. DOI: 10.1520/E1226-09.

Current edition approved Jan. 1, 2010. Published March 2010. Originally approved in 1988. Last previous edition approved in 2009 as E1226 – 09. DOI: 10.1520/E1226-09.



a deflagration; or, if explosible, determining the degree of "explosibility," meaning the potential explosion hazard of a dust cloud as characterized by the dust explosibility parameters, maximum explosion pressure, P_{max} ; maximum rate of pressure rise, $\frac{dP}{dt}$ and explosibility index, K_{St} .

- 1.2 Limitations. Results obtained by the application of the methods of this standard pertain only to certain combustion characteristics of dispersed dust clouds. No inference should be drawn from such results relating to the combustion characteristics of dusts in other forms or conditions (e.g., ignition temperature or spark ignition energy of dust clouds, ignition properties of dust layers on hot surfaces, ignition of bulk dust in heated environments, etc.)
- 1.3 Use. It is intended that results obtained by application of this test be used as elements of an explosion risk assessment that takes into account other pertinent risk factors; and in the specification of explosion prevention systems (see, for example NFPA 68, NFPA 69, and NFPA 654) when used in conjunction with approved or recognized design methods by those skilled in the art.

Note 1—Historically, the evaluation of the deflagration parameters of maximum pressure and maximum rate of pressure rise has been done using a 1.2-L Hartmann Apparatus. Test Method E789, which describes this method, has been withdrawn. The use of data obtained from the test method in the design of explosion protection systems is not recommended.

1.4

1.4 The values stated in SI units are to be regarded as standard. No other units of measurement are included in this standard.

1.5 This standard does not purport to address all of the safety concerns, if any, associated with its use. It is the responsibility of the user of this standard to establish appropriate safety and health practices and determine the applicability of regulatory limitations prior to use.

2. Referenced Documents

2.1 ASTM Standards:²

D3173 Test Method for Moisture in the Analysis Sample of Coal and Coke

D3175 Test Method for Volatile Matter in the Analysis Sample of Coal and Coke

E789 Test Method for Dust Explosions in a 1.2-Litre Closed Cylindrical Vessel

E1445 Terminology Relating to Hazard Potential of Chemicals

E1515 Test Method for Minimum Explosible Concentration of Combustible Dusts

2.2 NFPA Publication:³

NFPA 68Guide for Deflagration Venting- Standard on Explosion Protection By Deflagration Venting

NFPA 69 Standard on Explosion Prevention Systems

NFPA 654 Standard for the Prevention of Fire and Dust Explosions from the Manufacturing, Processing, and Handling of Combustible Particulate Solids

2.3 VDI Standard:

VDI-3673 Pressure Release of Dust Explosions⁴

2.4 ISO Standard:

ISO 6184/1 Explosion Protection Systems, Part 1, Determination of Explosion Indices of Combustible Dusts in Air⁵

3. Terminology

3.1

3.1 For determination of terms relating to hazard potential of chemicals see Terminology E1445.

3.2 Definitions of Terms Specific to This Standard:

3.1.1

3.2.1 $P_{\rm ex}$ —the maximum explosion pressure (above the pressure in the vessel at the time of ignition) reached during the course of a single deflagration test (see Fig. 1).

3.1.2

3.2.2 P_{max} —the maximum pressure (above pressure in the vessel at the time of ignition) reached during the course of a deflagration for the optimum concentration of the dust tested. P_{max} is determined by a series of tests over a large range of concentrations (see Fig. 2). It is reported in bar.

² The boldface numbers in parentheses refer to a list of references at the end of this test method.

² For referenced ASTM standards, visit the ASTM website, www.astm.org, or contact ASTM Customer Service at service@astm.org. For *Annual Book of ASTM Standards* volume information, refer to the standard's Document Summary page on the ASTM website.

³ For referenced ASTM standards, visit the ASTM website, www.astm.org, or contact ASTM Customer Service at service@astm.org. For Annual Book of ASTM Standards volume information, refer to the standard's Document Summary page on the ASTM website.

³ Available from National Fire Protection Association (NFPA), 1 Batterymarch Park, Quincy, MA 02169-7471, http://www.nfpa.org.

Available from National Fire Protection Association (NFPA), 1 Batterymarch Park, Quincy, MA 02169-7471, http://www.nfpa.org.

⁴ Available from Beuth Verlag, D-1000 Berlin, Federal Republic of Germany or American National Standards Institute (ANSI), 25 W. 43rd St., 4th Floor, New York, NY 10036, http://www.ansi.org.

⁵ Available from Beuth Verlag, D-1000 Berlin, Federal Republic of Germany or American National Standards Institute (ANSI), 25 W. 43rd St., 4th Floor, New York, NY 10036, http://www.ansi.org.

⁵ Available from International Organization for Standardization (ISO), 1, ch. de la Voie-Creuse, Case postale 56, CH-1211, Geneva 20, Switzerland, http://www.iso.ch. or from Available from American National Standards Institute (ANSI), 25 W. 43rd St., 4th Floor, New York, NY 10036, http://www.ansi.org.

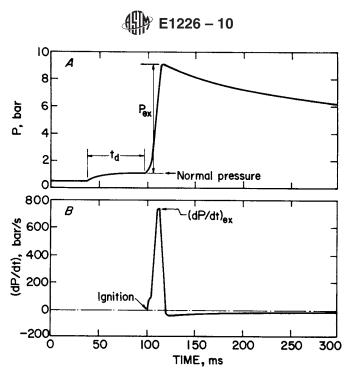


FIG. 1 Typical Recorder Tracings of Absolute Pressure, *P*, and Rate of Pressure Rise, *dP/dt*, for a Dust Deflagration in a 20-L Chamber

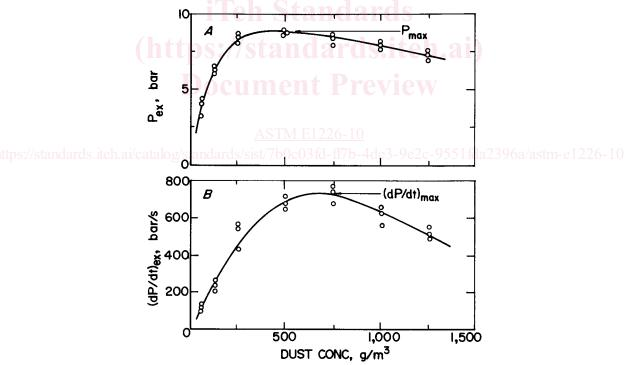
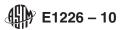


FIG. 2 $P_{\rm max}$ and $(dP/dt)_{\rm max}$ as a Function of Concentration for a Typical Dust in a 20-L Chamber

 $\frac{3.1.3}{3.2.3}$ (dP/dt)_{ex}—the maximum rate of pressure rise during the course of a single deflagration test (see Fig. 1).

 $3.2.4 (dP/dt)_{\text{max}}$ —maximum value for the rate of pressure increase per unit time reached during the course of a deflagration for the optimum concentration of the dust tested. It is determined by a series of tests over a large range of concentrations (see Fig. 2). It is reported in bar/s.

Note 2—Recorder tracings of pressure (absolute) and rate of pressure rise for a typical dust deflagration in a 20-L chamber are shown in Fig. 1. The maximum values, P_{max} and $(dP/dt)_{\text{max}}$ for a dust are determined by testing over a large range of concentrations as shown in Fig. 2.



3.1.5

3.2.5 deflagration index, K_{St} —maximum dP/dt normalized to a 1.0-m³ volume. It is measured at the optimum dust concentration. K_{St} is defined in accordance with the following cubic relationship:

(1) $KSt = (dP/dt) \max V13$

where:

P = pressure, bar,

t = time, s,

= volume, m^3 , and

 K_{St} = bar m/s.

3.1.63.2.6 ignition delay time, t_d —experimental parameter defined as the time interval between the initiation of the dust dispersion procedure (the time at which the dispersion air starts to enter the chamber) in an experimental apparatus and the activation of the ignition source (see Fig. 1). The ignition delay time characterizes the turbulence level prevailing at ignition under the defined test conditions.

3.2.7 Pressure Ratio (PR), n—PR = $(P_{ex.a} - \Delta P_{ignitor})/P_{ignition}$

4. Summary of Test Method

- 4.1 A dust cloud is formed in a closed combustion chamber by an introduction of the material with air.
- 4.2 Ignition of this dust-air mixture is then attempted after a specified delay time by an ignition source located at the center of the chamber.
 - 4.3 The pressure time curve is recorded on a suitable piece of equipment.

5. Significance and Use

- 5.1 This test method provides a procedure for performing laboratory tests to evaluate deflagration parameters of dusts.
- 5.2 The data developed by this test method may be used for the purpose of sizing deflagration vents in conjunction with the nomographs published in NFPA 68, ISO 6184/1, or VDI 3673.
- 5.3 The values obtained by this testing technique are specific to the sample tested and the method used and are not to be considered intrinsic material constants.
- 5.4 For hard-to-ignite dusts with low K_{Sr} -values, a very strong ignitor may overdrive a 20-L chamber, as discussed in E1515 and Ref 2. If a dust has measurable (nonzero) P_{max} and K_{Sr} -values with a 5000 or 10 000-J ignitor but not with a 2500-J ignitor in a 20-L chamber, this may be an overdriven system. In this case, it is recommended that the dust be tested with a 10 000-J ignitor in a larger chamber such as a 1-m³ chamber to determine if it is actually explosible.

6. Interferences

6.1 In certain industrial situations where extreme levels of turbulence may be encountered, such as the rapid introduction of expanding gases resulting from combustion in connected piping or operations where hybrid mixtures (combustible dusts and combustible gases or vapors) are encountered, the use of the deflagration indices based on this test method for the sizing of deflagration vents may not be possible.

7. Apparatus

- 7.1 The equipment consists of a closed steel combustion chamber with an internal volume of at least 20 L, spherical or cylindrical (with a length to diameter ratio of approximately 1:1) in shape.
 - 7.2 The apparatus must be capable of dispersing a fairly uniform dust cloud of the material.
- 7.3 The pressure transducer and recording equipment must have a combined response rate greater than the maximum measured rates of pressure rise.
- 7.4 An example of a chamber and specific procedures that have been found suitable are shown in Appendix X1. This chamber has been calibrated as described in Section 10.
 - 7.5 Examples of other test chambers that have not yet been calibrated are listed in Appendix X2.

8. Safety Precautions

- 8.1 Prior to handling a dust material, the toxicity of the sample and its combustion products must be considered. This information is generally obtained from the manufacturer or supplier. Appropriate safety precautions must be taken if the material has toxic or irritating characteristics. Tests using this apparatus should be conducted in a ventilated hood or other area having adequate ventilation.
 - 8.2 Before initiating a test, a physical check of all gaskets and fittings should be made to prevent leakage.
 - 8.3 All enclosures containing electrical equipment should be connected to a common ground. Shielded cables should be used.
- 8.4 If chemical ignitors are used as an ignition source, safety in handling and use is a primary consideration. Ignition by electrostatic discharge must be considered a possibility. When handling these ignitors, eye protection must be worn at all times. A grounded, conductive tabletop is recommended for preparation. Federal, state, and local regulations for the procurement, use, and storage of chemical ignitors must be followed.



- 8.5 All testing should initially be conducted with small quantities of sample to prevent overpressurization due to high energy material.
- 8.6 In assembling the electrical circuitry for this apparatus, standard wiring and grounding procedures must be followed. If a high-voltage spark circuit is used, it presents an electric shock hazard and adequate interlocking and shielding must be employed to prevent contact.
 - 8.7 The operator should work from a protected location in case of vessel or electrical failure.
- 8.8 The vessel should be designed and fabricated in accordance with the ASME Boiler and Pressure Vessel Code, Section VIII. A maximum allowable working pressure (MAWP) of at least 15 bar is recommended.

9. Sampling, Test Specimens, and Test Units

- 9.1 It is not practical to specify a single method of sampling dust for test purposes because the character of the material and its available form affect selection of the sampling procedure. Generally accepted sampling procedures should be used as described in MNL 32.6
- 9.2 Tests may be run on an as-received sample. However, due to the possible accumulation of fines at some location in a processing system, it is recommended that the test sample be at least 95 % minus 200 mesh (75 µm).
 - 9.3 To achieve this particle fineness (≥95 % minus 200 mesh), the sample may be ground or pulverized or it may be sieved.
- Note 3—The operator should consider the thermal stability of the dust during any grinding or pulverizing. In sieving the material, the operator must verify that there is no selective separation of components in a dust that is not a pure substance.
- Note 4—It may be desirable in some cases to conduct dust deflagration tests on materials as sampled from a process because process dust streams may contain a wide range of particle sizes or have a well-defined specific moisture content, materials consisting of a mixture of chemicals may be selectively separated on sieves and certain fibrous materials which may not pass through a relatively coarse screen may produce dust deflagrations. When a material is tested in the as-received state, it should be recognized that the test results may not represent the most severe dust deflagration possible. Any process change resulting in a higher fraction of fines than normal or drier product than normal may increase the explosion severity.
- 9.4 The moisture content of the test sample should not exceed 5 % in order to avoid test results of a given dust being noticeably influenced.
- Note 5—There is no single method for determining the moisture content or for drying a sample. ASTM lists many methods for moisture determination in the *Annual Book of ASTM Standards*. Sample drying is equally complex due to the presence of volatiles, lack of or varying porosity (see Test Methods D3173 and D3175), and sensitivity of the sample to heat. Therefore, each must be dried in a manner that will not modify or destroy the integrity of the sample. Hygroscopic materials must be desiccated.

10. Calibration and Standardization Document Preview

- 10.1 The objective of this test method is to develop data that can be correlated to those from the 1-m³ chamber (described in ISO 6184/1 and VDI 3673) in order to use the nomograms (see 5.2).
- 10.2 Because a number of factors (concentration, uniformity of dispersion, turbulence of ignition, sample age, etc.) can affect the test results, the test vessel to be used for routine work must be standardized using dust samples whose K_{St} and P_{max} parameters are known in the 1-m³ chamber. Samples used for standardization should provide a wide range of K_{St} values. A minimum of five different dust samples are required over each of the following three K_{St} ranges: 1–200, 201–300, and >300 bar m/s. The P_{max} value for each dust must agree to within ± 10 % with the 1-m³ value and the K_{St} value must agree to within ± 20 %.
- 10.3 In cases where the test apparatus will not be used to determine deflagration indices of dusts within certain dust classes, it is permissible to reduce the number of standardization dusts tested in these ranges.
- 10.4 The calibration and standardization procedure for a chamber will normally involve varying the dispersion procedure (especially the dispersion and delay time) so that the measured data are comparable to those from the 1-m³ chamber. Once the specific dispersion procedures (that produce data comparable to those from the 1-m³ chamber) have been determined, they are fixed for future testing.
- 10.5 Average measured values from three calibrated 20-L chambers for lycopodium dust (the reticulate form, Lycopodium clavatum, a natural plant spore having a narrow size distribution with a mean diameter of \sim 28- μ m) are:

$$P_{\text{max}}$$
 = 7.0 bar
 $(dP/dt)_{\text{max}}$ = 555 bar/s
 K_{St} = 151 bar m/s

Data were obtained from two calibrated 20-L chambers for Pittsburgh seam bituminous coal dust (\sim 80 % minus 200 mesh, \sim 50 % minus 325 mesh, 36 % volatility).

$$P_{\text{max}}$$
 = 7.0 bar
 $(dP/dt)_{\text{max}}$ = 430 bar/s
 K_{St} = 117 bar m/s

⁶ Available from International Organization for Standardization (ISO), 1, ch. de la Voie-Creuse, Case postale 56, CH-1211, Geneva 20, Switzerland, http://www.iso.ch. or from Available from American National Standards Institute (ANSI), 25 W. 43rd St., 4th Floor, New York, NY 10036, http://www.ansi.org.

⁶ MNL 32 — ASTM Manual on Test Sieving Methods is available from ASTM Headquarters, 100 Barr Harbor Drive, W. Conshohocken, PA 19428.



10.6 Dust deflagration data in the 1-m³ chamber at Basel, Switzerland are:

lycopodium:	$P_{max} \ K_{St}$	= 6.9 bar = 157 bar m/s
Pittsburgh seam bituminous coal:		
	P_{max}	= 7.0 bar
	Kst	= 95 bar m/s

Dust deflagration data for other dusts measured in the 1-m³ chamber are listed in Refs (3), (4).

10.7 In addition to the initial calibration and standardization procedure, at least one suitable dust should be retested quarterly to verify that the dispersion, turbulence, and ignition characteristics of the system have not changed.

11. Procedure

- 11.1 These general procedures are applicable for all suitable chambers. The detailed procedures specific to each chamber are listed in the corresponding appendix.
 - 11.2 Inspect equipment to be sure it is thoroughly cleaned and in good operational condition.

Note 6—A high frequency of operation (20 to 40 explosions per day) can increase the operating temperature in some chambers to approximately 40 to 50° C. It has been determined that a reduction of up to 15% in P_{max} will result if the operating temperature in the chamber rises to this range.

11.3 Ensure that the oxygen content of the dispersion air is 20.95 \pm 0.2 %. Higher or lower oxygen content will affect the P_{max} and K_{St} values.

Note 7—The oxygen content of some synthetic air cylinders may range from 19 to 26 %.

- 11.4 Place a weighed amount of dust in the storage chamber or main chamber according to detailed instructions in the appendixes.
 - 11.5 Place ignition source in the center of the apparatus.
 - 11.6 Seal chamber, all valves must be closed.
- 11.7 Partially evacuate chamber so that after addition of dispersing air, the desired normal pressure in the chamber of 1 bar absolute will be reached prior to initiation of the deflagration test.
 - 11.8 Actuate the timing circuit to conduct the test.
- Note 8—The dust sample is automatically dispersed through a dispersion system in the chamber. The deflagration is then initiated when a defined ignition delay time has elapsed. This effective ignition delay time, t_d , is the length of time between the first pressure rise due to dust dispersion and the moment normal pressure has been reached in the chamber and ignition is activated (see Fig. 1). The length of this time defines the degree of turbulence and in many cases the concentration of the dust dispersed in the chamber at the moment of ignition.
- 11.9 The pressure time curve is recorded on a suitable piece of equipment, such as a storage oscilloscope or highspeed chart recorder. The explosion data, $P_{\rm ex}$ and $(dP/dt)_{ex}$, can be obtained in accordance with Fig. 1.
- 11.10 After the test, open a valve to vent pressure from the chamber. Open the chamber, remove residue and thoroughly clean the chamber and dispersion system.
- 11.11 It is recommended that an initial concentration of 250 g/m³ be tested (see 9.2). This concentration may be systematically increased by an equivalent of 250 g/m³ (for example, 500, 750, 1000 g/m³ etc.) until curves are obtained for both $(dP/dt)_{ex}$ and P_{ex} that clearly indicate an optimum value has been reached (see Fig. 2). Two additional test series are run at the concentrations where the maximums were found and at one concentration on each side of the maximums.

Note 9—The $(dP/dt)_{\text{max}}$ and P_{max} values are normally obtained in the 500 to 1250-g/m ³ range. In many cases the P_{max} and $(dP/dt)_{\text{max}}$ values are not found at the same concentrations.

11.12 If it is indicated that the optimum concentration for $(dP/dt)_{\text{max}}$ or P_{max} is less than 250 g/m³, the tested concentration may be halved; (125, 60, 30 g/m³) until the optimum value is obtained.

12. Calculation

- 12.1 Pressure and rates of pressure rise are determined from pressure-time records. Fig. 1 is a typical record from which these values are obtained. The value of P_{ex} , for a test at a given concentration, is the highest deflagration pressure (absolute) minus the pressure at ignition (normally 1 bar), as shown in Fig. 1A. The value of $(dP/dt)_{ex}$ for a given test is the maximum slope of the pressure trace (Fig. 1A) or the highest value on the rate of pressure rise trace (Fig. 1B).
- 12.2 The reported values for P_{max} and $(dP/dt)_{\text{max}}$ are the averages of the highest values (over the range of concentrations) for each of the three test series (see Table X1.2). The highest value may not occur at the same concentration for each of the three test series.
- 12.3 The deflagration index, K_{St} , is calculated from $(dP/dt)_{max}$ and the chamber volume, V, using the cubic relationship (see 3.1.63.2.7).
 - 12.4 Verification of Measurements:
- 12.4.1 Time between the onset of dust dispersion and the electrical activation of the ignition source gives the ignition delay time, t_d . Variation between tests should not exceed ± 10 %.
- 12.4.2 The highest dP/dt and P values are compared for each of the three test series (see Table X1.2). These values should not vary more than one concentration interval between test series. If the variation is greater, the tests should be repeated.