# INTERNATIONAL STANDARD

Fourth edition 2020-12

## Acoustics — Rating of sound insulation in buildings and of building elements —

Part 1: Airborne sound insulation

iTeh STAcoustique — Évaluation de l'isolement acoustique des immeubles et des éléments de construction — Stand 1: Isolement aux bruits aériens

<u>ISO 717-1:2020</u> https://standards.iteh.ai/catalog/standards/sist/d1c7e1ff-4ebc-4f02-a5a4df4da2d54e7ff/iso-717-1-2020



Reference number ISO 717-1:2020(E)

## iTeh STANDARD PREVIEW (standards.iteh.ai)

ISO 717-1:2020 https://standards.iteh.ai/catalog/standards/sist/d1c7e1ff-4ebc-4f02-a5a4df4da2d54e7f/iso-717-1-2020



#### **COPYRIGHT PROTECTED DOCUMENT**

© ISO 2020

All rights reserved. Unless otherwise specified, or required in the context of its implementation, no part of this publication may be reproduced or utilized otherwise in any form or by any means, electronic or mechanical, including photocopying, or posting on the internet or an intranet, without prior written permission. Permission can be requested from either ISO at the address below or ISO's member body in the country of the requester.

ISO copyright office CP 401 • Ch. de Blandonnet 8 CH-1214 Vernier, Geneva Phone: +41 22 749 01 11 Email: copyright@iso.org Website: www.iso.org

Published in Switzerland

Page

## Contents

Forew	ord	iv
Introd	uction	<b>v</b>
1	Scope	1
2	Normative references	1
3	Terms and definitions	
4	Procedure for evaluating single-number quantities4.1General4.2Reference values4.3Sound spectra4.4Method of comparison4.5Calculation of spectrum adaptation terms	2 4 4 4 4
5	Statement of results5.1General5.2Statement of performance of building elements5.3Statement of requirements and of performance of buildings	9 9
Annex	A (informative) Use of spectrum adaptation terms	11
Annex	B (informative) Terms and spectra for an enlarged frequency range	13
Annex Annex	C (informative) Examples of the calculation of single-number quantities and spectrum adaptation terms. D (normative) Single-number rating for improvement of sound reduction index by linings.	16
Annex	ISO 717-1:2020 E (normative) Standard basic elements for measuring the improvement of airborne sound insulation by linings <sub>df4da2d54e7f/iso-717-1-2020</sub>	21
Biblio	graphy	

## Foreword

ISO (the International Organization for Standardization) is a worldwide federation of national standards bodies (ISO member bodies). The work of preparing International Standards is normally carried out through ISO technical committees. Each member body interested in a subject for which a technical committee has been established has the right to be represented on that committee. International organizations, governmental and non-governmental, in liaison with ISO, also take part in the work. ISO collaborates closely with the International Electrotechnical Commission (IEC) on all matters of electrotechnical standardization.

The procedures used to develop this document and those intended for its further maintenance are described in the ISO/IEC Directives, Part 1. In particular the different approval criteria needed for the different types of ISO documents should be noted. This document was drafted in accordance with the editorial rules of the ISO/IEC Directives, Part 2 (see <a href="https://www.iso.org/directives">www.iso.org/directives</a>).

Attention is drawn to the possibility that some of the elements of this document may be the subject of patent rights. ISO shall not be held responsible for identifying any or all such patent rights. Details of any patent rights identified during the development of the document will be in the Introduction and/or on the ISO list of patent declarations received (see <a href="https://www.iso.org/patents">www.iso.org/patents</a>).

Any trade name used in this document is information given for the convenience of users and does not constitute an endorsement.

For an explanation of the voluntary nature of standards, the meaning of ISO specific terms and expressions related to conformity assessment, as well as information about ISO's adherence to the World Trade Organization (WTO) principles in the Technical Barriers to Trade (TBT), see <a href="https://www.iso.org/iso/foreword.html">www.iso.org/iso/foreword.html</a>.

This document was prepared by Technical Committee ISO/TC 43, *Acoustics*, Subcommittee SC 2, *Building acoustics*, in collaboration with the European Committee for Standardization (CEN) Technical Committee CEN/TC 126, *Acoustic properties of building elements and of buildings*, in accordance with the Agreement on technical cooperation between ISO and CEN (Vienna Agreement).

This fourth edition cancels and replaces the third edition (ISO 717-1:2013), which has been technically revised.

The main changes compared to the previous edition are as follows:

- ISO 10140-1:2016, G.6 relocated into this document;
- ISO 10140-5:2010, Annex B relocated into this document;
- references updated.

A list of all parts in the ISO 717 series can be found on the ISO website.

Any feedback or questions on this document should be directed to the user's national standards body. A complete listing of these bodies can be found at <u>www.iso.org/members.html</u>.

### Introduction

Methods of measurement of airborne sound insulation of building elements and in buildings have been standardized e.g. in ISO 10140-2 and ISO 16283-1. The purpose of this document is to standardize a method whereby the frequency-dependent values of airborne sound insulation can be converted into a single number characterizing the acoustical performance.

References to standards which provide data for single-number evaluation are meant to be examples and therefore are not complete.

## iTeh STANDARD PREVIEW (standards.iteh.ai)

ISO 717-1:2020 https://standards.iteh.ai/catalog/standards/sist/d1c7e1ff-4ebc-4f02-a5a4df4da2d54e7ff/iso-717-1-2020

# iTeh STANDARD PREVIEW (standards.iteh.ai)

ISO 717-1:2020 https://standards.iteh.ai/catalog/standards/sist/d1c7e1ff-4ebc-4f02-a5a4df4da2d54e7f/iso-717-1-2020

# Acoustics — Rating of sound insulation in buildings and of building elements —

# Part 1: Airborne sound insulation

#### 1 Scope

This document

- a) defines single-number quantities for airborne sound insulation in buildings and of building elements such as walls, floors, doors, and windows,
- b) takes into consideration the different sound level spectra of various noise sources such as noise sources inside a building and traffic outside a building, and
- c) gives rules for determining these quantities from the results of measurements carried out in one-third-octave or octave bands for example in accordance with ISO 10140-2 and ISO 16283-1.

The single-number quantities in accordance with this document are intended for rating airborne sound insulation and for simplifying the formulation of acoustical requirements in building codes. An additional single-number evaluation in steps of 0,1 dB is indicated for the expression of uncertainty (except for spectrum adaptation terms). The required numerical values of the single-number quantities are specified according to varying needs, <u>The single-number quantities are based on results of measurements in one-third-octave bands or octave bands</u>7e1ff-4ebc-4f02-a5a4-

For laboratory measurements made in accordance with ISO 10140-2, single-number quantities are calculated using one-third-octave bands only.

The rating of results of measurements carried out over an enlarged frequency range is dealt with in <u>Annex B</u>.

#### 2 Normative references

The following documents are referred to in the text in such a way that some or all of their content constitutes requirements of this document. For dated references, only the edition cited applies. For undated references, the latest edition of the referenced document (including any amendments) applies.

ISO 10140-1:2016, Acoustics — Laboratory measurement of sound insulation of building elements — Part 1: Application rules for specific products

ISO 10140-2:2010, Acoustics — Laboratory measurement of sound insulation of building elements — Part 2: Measurement of airborne sound insulation

ISO 10140-5:2010, Acoustics — Laboratory measurement of sound insulation of building elements — Part 5: Requirements for test facilities and equipment

ISO 10848-2:2017, Acoustics — Laboratory and field measurement of flanking transmission for airborne, impact and building service equipment sound between adjoining rooms — Part 2: Application to Type B elements when the junction has a small influence

ISO 15186-1:2000, Acoustics — Measurement of sound insulation in buildings and of building elements using sound intensity — Part 1: Laboratory measurements

ISO 16283-1:2014, Acoustics — Field measurement of sound insulation in buildings and of building elements — Part 1: Airborne sound insulation

ISO 16283-1:2014/Amd 1:2017, Acoustics — Field measurement of sound insulation in buildings and of building elements — Part 1: Airborne sound insulation — Amendment 1

ISO 16283-3:2016, Acoustics — Field measurement of sound insulation in buildings and of building elements — Part 3: Façade sound insulation

#### 3 Terms and definitions

For the purposes of this document, the following terms and definitions apply.

ISO and IEC maintain terminological databases for use in standardization at the following addresses:

— ISO Online browsing platform: available at <a href="https://www.iso.org/obp">https://www.iso.org/obp</a>

— IEC Electropedia: available at http://www.electropedia.org/

#### 3.1

#### single-number quantity

<for airborne sound insulation rating> value, in decibels, of the reference curve at 500 Hz after shifting it in accordance with the method specified in this document

Note 1 to entry: Terms and symbols for the single-number quantity used depend on the type of measurement. Examples are listed in <u>Table 1</u> for airborne sound insulation properties of building elements and in <u>Table 2</u> for airborne sound insulation in buildings. In general, new single-number quantities are derived in a similar way.

#### 3.2

### (standards.iteh.ai)

#### spectrum adaptation term

value, in decibels, to be added to the single-number  $rating (e.g. R_w)$  to take account of the characteristics of particular sound spectra https://standards.iteh.ai/catalog/standards/sist/d1c7e1ff-4ebc-4f02-a5a4-

df4da2d54e7f/iso-717-1-2020

Note 1 to entry: Two sound spectra are defined (in one-third-octave bands and in octave bands) in this document.

Note 2 to entry: Annex A gives information on the purpose of introducing these two spectrum adaptation terms C and  $C_{tr}$ .

#### 4 Procedure for evaluating single-number quantities

#### 4.1 General

The values obtained in accordance with e.g. ISO 10140-2 and ISO 16283-1 are compared with reference values (see 4.2) at the frequencies of measurement within the range 100 Hz to 3 150 Hz for one-third-octave bands and 125 Hz to 2 000 Hz for octave bands.

The comparison shall be carried out as specified in 4.4.

Furthermore, two spectrum adaptation terms shall be calculated (see <u>4.5</u>) based on two typical spectra within the frequency range as quoted above. These two terms may optionally be supplemented by additional spectrum adaptation terms covering (if need be and if measured data are available) a wider frequency range between 50 Hz and 5 000 Hz.

Derived from one-third-oct	Defined in		
Single-number quantity	Term and symbol	Defined in	
Weighted sound reduction index, $R_{\rm w}$	Sound reduction index, R	ISO 10140-2:2010	Formula (2)
Weighted normalized flanking level difference, <i>D</i> <sub>n,f,w</sub>	Normalized flanking level difference, D <sub>n,f</sub>	ISO 10848-2:2017	3.1
Weighted element-normalized level difference, <i>D</i> <sub>n,e,w</sub>	Element-normalized level difference, D <sub>n,e</sub>	ISO 10140-2:2010	Formula (5)
Weighted joint sound insulation index, <i>R</i> <sub>s,w</sub>	Joint sound insulation index, R <sub>s</sub>	ISO 10140-1:2016, Annex J	Formula (J.1).
Weighted intensity sound insulation index, <i>R</i> <sub>I,W</sub>	Intensity sound insulation index, R <sub>I</sub>	ISO 15186-1:2000	Formula (7)

# Table 1 — Single-number quantities of airborne sound insulation properties of building elements

#### Table 2 — Single-number quantities of airborne sound insulation in buildings

Derived from one third octave band va	Defined in		
Single-number quantity	Term and symbol	Denned	111
Weighted apparent sound reduction index, <i>R</i> <sup>'</sup> w Ceb STA	Apparent sound reduction	ISO 16283-1:2014/ Amd 1:2017	Formula (4)
Weighted apparent sound reduction index, $R'_{45^\circ,w}$ (Stat	Apparent sound reduction	ISO 16283-3: 2016	3.12
Weighted apparent sound reduction index, <i>R</i> ′ <sub>tr,s,w</sub>	Apparent sound reduction ISO 717 <sup>index</sup> R' <sub>tr,s</sub>	ISO 16283-3: 2016	3.13
Weighted normalized level difference, i/ca $D_{n,w}$ df4d	italog/standNormalizede1ff-4ebc- a2d54leveldifference.Dn	150-10140-2:2010	Formula (5)
Weighted standardized level difference, $D_{nT,w}$	Standardized level difference, D <sub>nT</sub>	ISO 16283-1:2014	Formula (2)
Weighted standardized level difference, $D_{ls,2m,nT,w}$ or $D_{tr,2m,nT,w}$	Standardized level differ- ence, $D_{ls,2m,nT}$ or $D_{tr,2m,nT}$	ISO 16283-3:2016	3.15
Weighted normalized level difference, $D_{1s,2m,n,w}$ or $D_{tr,2m,n,w}$	Normalized level difference, D <sub>ls,2m,n</sub> or D <sub>tr,2m,n</sub>	ISO 16283-3:2016	3.16

#### 4.2 Reference values

The set of reference values used for comparison with measurement results shall be as given in <u>Table 3</u>. The reference curves are shown in <u>Figure 1</u> and <u>Figure 2</u>.

Frequency	7	Reference values		
		d	В	
Hz		One-third-octave bands	Octave bands	
100		33		
125		36	36	
160		39		
200		42		
250		45	45	
315		48		
400		51		
500		52	52	
630		53		
800	<b>T</b> leh	SIANI34ARD PR		
1 000		(stand <sup>55</sup> <sub>56</sub> ds.iteh.	55	
1 250		56		
1 600		<u>IS56717-1:2020</u>		
2 000	https://standa	ards.iteh.ai/catalog <b>56</b> andards/sist/d1c7e		
2 500		df4da2d5467f/iso-717-1-2020	D	
3 150		56		

Table 3 — Reference values for airborne sound

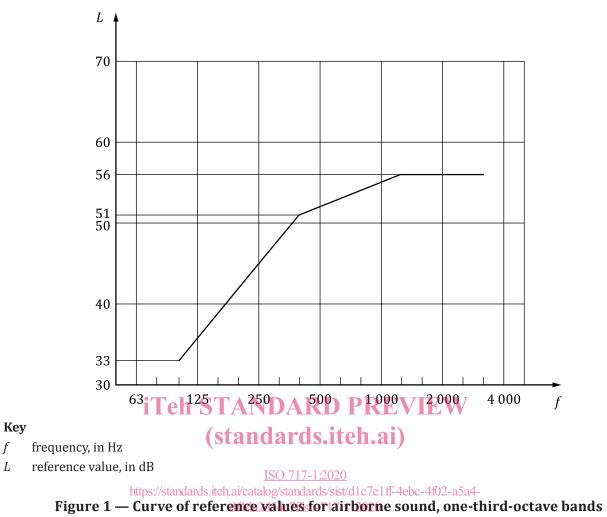
#### 4.3 Sound spectra

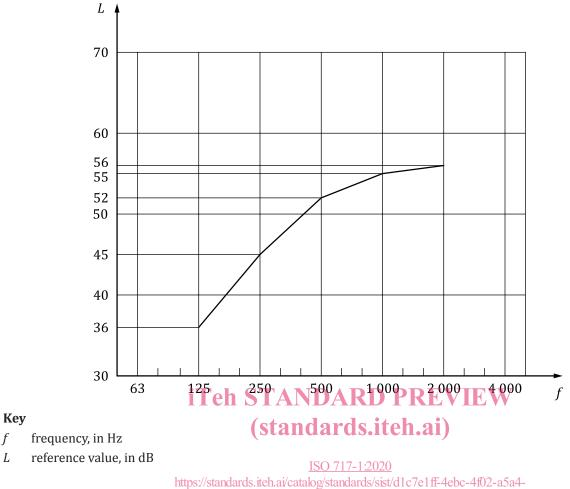
The set of sound spectra in one-third-octave bands and octave bands to calculate the spectrum adaptation terms shall be as given in <u>Table 4</u> and shown in <u>Figure 3</u> and <u>Figure 4</u>. The spectra are A-weighted and the overall spectrum level is normalized to 0 dB.

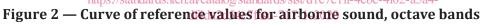
#### 4.4 Method of comparison

To evaluate the results of a sound insulation measurement in one-third-octave bands (or octave bands), the measurement data shall be given to one decimal place<sup>1</sup>). Shift the relevant reference curve in increments of 1 dB (0,1 dB for the expression of uncertainty) towards the measured curve until the sum of unfavourable deviations is as large as possible, but not more than 32,0 dB (measurement in 16 one-third-octave bands) or 10,0 dB (measurement in 5 octave bands).

<sup>1)</sup> ISO 10140-2 and ISO 16283-1 state that the results shall be reported "to one decimal place". However, if the octave or one-third-octave values have been reported with more than one decimal digit, the values should be reduced to one decimal place before use in the calculation of the single number rating. This is done by taking the value in tenths of a decibel closest to the reported values: XX,XYZ ZZ ... is rounded to XX,X if Y is less than 5 and to XX,X + 0,1 if Y is equal to or greater than 5. Software developers should ensure that this reduction applies to the true input values and not only to the displayed precision (as shown on the screen or printed on paper). Generally this can be implemented by the following sequence of instructions: multiply the (positive) number XX,XYZ ZZ ... by 10 and add 0,5, take the integer part and then divide the result by 10. For further details see ISO 80000-1<sup>[1]</sup>.







Frequency	Sound levels, <i>L</i> <sub>i,j</sub>			
	dB			
Hz	Spectrum No. 1 to calculate C		Spectrum No. 2	to calculate C <sub>tr</sub>
	One-third octave	Octave	One-third octave	Octave
100	-29		-20	
125	-26	-21	-20	-14
160	-23		-18	
200	-21		-16	
250	-19	-14	-15	-10
315	-17		-14	
400	-15		-13	
500	-13	-8	-12	-7
630	-12		-11	
800	-11		-9	
1 000	-10	-5	-8	-4
1 250	-9		-9	
NOTE All levels are A weighted and the overall spectrum level is normalized to 0 dB.				

Table 4 — Sound level spectra to calculate the adaptation terms

f

L