	Style Definition: Heading 1: Indent: Left: 0 pt, First line: 0 pt, Tab stops: Not at 21.6 pt
	Style Definition: Heading 2: Font: Bold, Tab stops: Not at 18 pt
	Style Definition: Heading 3: Font: Bold
- [[]]	Style Definition: Heading 4: Font: Bold
	Style Definition: Heading 5: Font: Bold
	Style Definition: Heading 6: Font: Bold
	Style Definition: ANNEX
	Style Definition: AMEND Terms Heading: Font: Bold
	Style Definition: AMEND Heading 1 Unnumbered: Font: Bold

ISO TC 261 Secretariat: DIN

Date: 2023-<mark>06-25<u>xx</u></mark>

Additive manufacturing for construction — Qualification principles — Structural and infrastructure elements

<u>Fabrication additive pour la construction — Principes de qualification — Eléments de structure et</u> <u>d'infrastructure</u>

iTeh STANDARD PREVIEW (standards.iteh.ai)

ISO/ASTM FDIS 52939

https://standards.iteh.ai/catalog/standards/sist/983f8a18-8d3f-4108-bb74-8979f5d069cc/isoastm-fdis-52939

© ISO/ASTM International 2023	Formatted: Pattern: Clear
All rights reserved. Unless otherwise specified, or required in the context of its implementation, no part of this publication may be reproduced or utilized otherwise in any form or by any means, electronic or mechanical, including photocopying, or posting on the internet or an intranet, without prior written permission. Permission can be requested from either ISO at the address below or ISO's member body in the country of the requester. In the United States, such requests should be sent to ASTM International.	Formatted: Pattern: Clear
ISO copyright office ASTM International	
CP 401 • Ch. de Blandonnet 8 100 Barr Harbor Drive, PO Box C700	
CH-1214 Vernier, Geneva West Conshohocken, PA 19428-2959, USA	
Phone: +41 22 749 01 11 Phone: +610 832 9634	
Fax: +41 22 749 09 47 Fax: +610 832 9635	
Email: <u>copyright@iso.org</u> copyright@iso.org Email: khooper@astm.org	
Website: www.iso.org Website: www.astm.org	

(standards.iteh.ai)

ISO/ASTM FDIS 52939

https://standards.iteh.ai/catalog/standards/sist/983f8a18-8d3f-4108-bb74-8979f5d069cc/isoastm-fdis-52939

© ISO/ASTM International 2023 – All rights reserved

Contents

Foreword		¥
Introd	luction	*
1	Scope	L
- -	Normative references	
4		E Contraction of the second
3	-Terms and definitions	E Contraction of the second
4	Constructability, Assessment and Review	£
4.1	General	÷
4.2	AC feasibility assessment	
4.3	-Validation plan	÷
5	Infrastructure of the AC cell	\$
6	Qualification of the additive construction process	Z
6.1	Quality-relevant process steps within the additive construction process	
6.2	Data preparation	
6.3	Requirements for the material management.	
6.4	System related pre-processing	1
6.5 —	Built Process guidance1	L .
6.6 —	System (default) post-processing1	<u>}</u>
6.7	Process qualification	2
7	Quality assurance	ŧ.
7.1	General 1	1 = 4 00 = 0 = 10 00 /
7.2	Personnel requirements1	ob74-8979f5d069cc/iso-
7.3	-Documentation and tracing of the process steps	F
7.4	Quality controls	
7.5	-Delivery and Logistics	-
Anney	A (informative) Supplementary Information1	Z
	-AC Element specific post-processing	Z
	AC Structure-related final processing	
		-
	AC Element testing (separate individual or random sample testing)1	2
	-Example of series qualification1	Z
A.3	Overview: Standards framework for AC centers (on/off site)	}
A.4	Notes on process deviations	1
A.4.1	General2	1
<u>A 4 2</u>	Appearance on the AC element	1
	: B (informative) AC Exemplary Quality Assurance Examples	
		7
	C (informative) Examples of Quality Assurance steps in Built Process Guidance	4
Anney	: D (informative) Specific Process Examples	F Contraction of the second
Biblio	graphy	<u>liv</u>

 $\ensuremath{\textcircled{}}$ ISO/ASTM International 2023 – All rights reserved

Introductionv		
1	<u>Scope1</u>	
2	Normative references1	
3	Terms and definitions1	
4	Constructability, Assessment and Review	
<u>4.1</u>	General	
4.2	AC feasibility assessment	
<u>4.3</u>	Validation plan	
5	Infrastructure of the AC cell	
6	Qualification of the additive construction process	
6.1	Quality-relevant process steps within the additive construction process	
6.2	Data preparation	
6.3	Data preparation 8 Requirements for the material management 9	
6.4	System related pre-processing	
6.5	Built Process guidance	
6.6	System (default) post-processing12	
6.7	Process gualification	
7	Quality assurance	
7.1	General	
7.2	Personnel requirements	
7.3	Documentation and tracing of the process steps14	
7.4	Quality controls	
7.5	Delivery and Logistics	
Anne	x A (informative) Supplementary Information17	
Anne	x B (informative) AC Exemplary Quality Assurance Examples	
Annex C (informative) Examples of Quality Assurance steps in Built Process Guidance		
Annex D (informative) Specific Process Examples		
Bibliography		

© ISO/ASTM International 2023 – All rights reserved

Foreword

ISO (the International Organization for Standardization) is a worldwide federation of national standards bodies (ISO member bodies). The work of preparing International Standards is normally carried out through ISO technical committees. Each member body interested in a subject for which a technical committee has been established has the right to be represented on that committee. International organizations, governmental and non-governmental, in liaison with ISO, also take part in the work. ISO collaborates closely with the International Electrotechnical Commission (IEC) on all matters of electrotechnical standardization.

The procedures used to develop this document and those intended for its further maintenance are described in the ISO/IEC Directives, Part 1. In particular, the different approval criteria needed for the different types of ISO documentsdocument should be noted. This document was drafted in accordance with the editorial rules of the ISO/IEC-___Directives, Part 2 (see www.iso.org/directives).

Attention is drawnISO draws attention to the possibility that some of the elements implementation of this document may be involve the subjectuse of (a) patent(s). ISO takes no position concerning the evidence, validity or applicability of any claimed patent rights- in respect thereof. As of the date of publication of this document, ISO had not received notice of (a) patent(s) which may be required to implement this document. However, implementers are cautioned that this may not represent the latest information, which may be obtained from the patent database available at www.iso.org/patents. ISO shall not be held responsible for identifying any or all such patent rights.-Details of any patent rights identified during the development of the document will be in the Introduction and/or on the ISO list of patent declarations received (see www.iso.org/patents).

Any trade name used in this document is information given for the convenience of users and does not constitute an endorsement.

For an explanation of the voluntary nature of standards, the meaning of ISO specific terms and expressions related to conformity assessment, as well as information about ISO's adherence to the World Trade Organization (WTO) principles in the Technical Barriers to Trade (TBT), see <u>www.iso.org/iso/foreword.html</u>.

The committee responsible for this This document iswas prepared by Technical Committee ISO/TC 261, Additive manufacturing, in cooperation with ASTM Committee F42, Additive Manufacturing Technologies, on the basis of a partnership agreement between ISO and ASTM International with the aim to create a common set of ISO/ASTM standards on Additive Manufacturing and in collaboration with the European Committee for Standardization (CEN) Technical Committee CEN/TC 438, Additive manufacturing, in accordance with the Agreement on technical cooperation between ISO and CEN (Vienna Agreement).

Any feedback or questions on this document should be directed to the user's national standards body. A complete listing of these bodies can be found at <u>www.iso.org/members.html</u>.

Formatted: Adjust space between Latin and Asian text, Adjust space between Asian text and numbers

74-8979f5d069cc/iso-

ſ	Formatted: English (United States)
ſ	Formatted: Font: Italic

Formatted: Font: Italic

Introduction

I

I

The construction sector is increasingly facing challenges with respect to <u>laborlabour</u> shortages, project delays, increased lead times, excessive material use, large amounts of waste and adverse CO_2 footprint impacts. Furthermore, from a market perspective, the global construction demand is increasing especially as the housing crisis continues and infrastructure projects (whether new or sustaining existing structures) are on the increase. <u>Additive construction (AC) also known as Additiveadditive</u> manufacturing for construction (AMC) and 3D construction printing (3DCP) has the potential to address these issues directly.

Of late, AC has made great strides. Printed elements could potentially prove to be more durable, more sustainable, more eco-friendly, cheaper (en masse), and faster to deliver than conventional construction approaches. However, without AC standards, approval, certification, and risk mitigation are unattainable.

The purpose of this document is to outline the requirements necessary as a basis for production and delivery of high quality additively manufactured structures (residential or infrastructure) in the construction sector.

Important steps of the AC process are specified. These steps will be controlled and monitored to ensure high quality printed structures for on-site or off-site use. This document is not intended to be technology- or material-specific, and therefore sub-processes are applicable depending on the approach used. However, it should be noted that printed element(s) should be approved by a locally certified engineer and adhere to both local and regional specifications and requirements.

(standards.iteh.ai)

Formatted: Font: Not Bold

ISO/ASTM FDIS 52939

https://standards.iteh.ai/catalog/standards/sist/983f8a18-8d3f-4108-bb74-8979f5d069cc/isoastm-fdis-52939

© ISO/ASTM International 2023 - All rights reserved

INTERNATIONAL STANDARD

Additive manufacturing for construction — Qualification principles — Structural and infrastructure elements

1 Scope

This document specifies quality assurance requirements for additive construction (AC) concerning building and construction projects in which additive manufacturing techniques are used for construction. The requirements are independent of the material(s) and process category used.

This document does not apply to metals.

This document specifies the criteria for additive construction processes, quality-relevant characteristics, and factors along AC system operations. It further specifies activities and sequences within an AC cell (additive construction site) and project.

This document applies to all additive manufacturing technologies in building and construction (load bearing and non-load bearing), structural and infrastructure building elements for residential and commercial applications and follows an approach oriented to the process.

This document does not cover environmental, health and safety aspects that apply to printing facility setup, material handling, operating of robotic equipment, and packing of equipment and/or elements for shipping but should be applied based on material supplier guidelines, robotic solution operating guidelines, and local and regional requirements.

This document does not cover design approvals, material properties characterization and testing.

https://standards.iteh.ai/catalog/standards/sist/983f8a18-8d3f-4108-bb74-8979f5d069cc/iso-

2 Normative references

astm-fdis-52939

The following documents are referred to in the text in such a way that some or all of their content constitutes requirements of this document. For dated references, only the edition cited applies. For undated references, the latest edition of the referenced document (including any amendments) applies.

<<u>std>ISO 14001, Environmental management systems — Requirements with guidance for use</u></std>

<std>ISO 21930, Sustainability in buildings and civil engineering works Core rules for environmen product declarations of construction products and services</std>

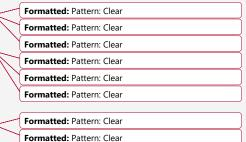
<std>ISO/ASTM 52900, Additive manufacturing — General principles — Fundamentals an vocabulary

<std>ISO/ASTM 52950, Additive manufacturing — General principles — Overview of dat processing</std>

3 Terms and definitions

For the purposes of this document, the terms and definitions given in <u>ISO/ASTM 52900 and the</u> following apply.

© ISO/ASTM International 2023 - All rights reserved



ISO and IEC maintain terminology databases for use in standardization at the following addresses:

- ISO Online browsing platform: available at https://www.iso.org/obp
- IEC Electropedia: available at <u>https://www.electropedia.org/</u>https://www.electropedia.org/

3.1

additive manufacturing for construction

AMC

process to join materials to make structural and non-structural elements/components and systems from 3D model data usually by depositing material layer upon layer as opposed to subtractive and formative manufacturing methodologies

3.2 additive construction

AC

I

term to describe all relevant disciplines and knowledge for the construction segment using additive manufacturing process categories

Note 1 to entry: The use of the technologies covers all relevant construction sectors, e.g., for example large scale real estate projects, entire buildings and building elements, civil infrastructure, and disaster relief.

Note 2 to entry: AC describes all relevant knowledge disciplines, for example: architecture, engineering, structural engineering, materials engineering, robot operator, project management, construction management, facility management, etc.

Note 3 to entry: Other terms used interchangeably are: Digital Construction (DC), Construction 4.0, Advanced Manufacturing in Construction (AMC), Construction 3D Printing (C3DP) and 3D Construction Printing (3DCP).

Note 4 to entry: Building materials include:

cementitious variations such as concrete and mortar, polymer modified pastes,

https://standards.iteh.ai/catalog/standards/sist/983f8a18-8d3f-4108-bb74-8979f5d069cc/iso-

composite materials.

astm-fdis-5293

Note 5 to entry: Intrinsic to the current definition is a high degree of robotic automation, a reduced degree of human intervention during the construction process, and minimal waste due to as-needed material delivery systems.

Note 6 to entry: As of this writing in 2023, the field of AC is rapidly evolving, and novel materials and methods are very likely to become included in this definition.

Note 7 to entry: AC is used on-site or off-site (e.g., modular factory-based production).

3.3 layer deposition application of a single layer

...

3.4 AC cell

printing solution deployed on site for in-situ printing (includes material mixing and placement systems)

3.5 Ma

Materialmaterial deposition device

© ISO/ASTM International 2023 – All rights reserved

a-numerically controlled assembly, including mixing and delivery mechanisms for raw materials, binders, and additives; places the mixture based on a digital simulation entered in the assembly's electronic programs, without the need for direct human intervention or for using moulds 3.6 physical production physical totality of the build space, elements located on the build space, and production related support structures and plant in the build space of the system 3.7 virtual production run computer/digital simulation of the *physical production* (3.7) run (print file) Formatted: Pattern: Clear EXAMPLE Printing simulation. 3.8 dry production run process of running the build program with no materials to verify the first layer toolpath and other critical points of the program; and can be part of calibration process 3.9 construction process digital and physical AC operations, from setup of the robot through completion of the final printed element, including quality assurance testing and verification 3.10 mechanical, electrical and plumbing Commented [eXtyles1]: The term "mechanical, electrical MEP and plumbing" has not been used anywhere in this document building systems required for heating, ventilation, and air conditioning; electrical power and communication supply; and water supply and sewage removal, respectively 3.11 printed element construction 3D printed component, whether constructed on-site (in-situ) or off-site, that gets incorporated into a building or structure, as a complete infrastructure component EXAMPLE Walls, columns, beams, etc. 3.12 printability ability of the material to be easily delivered to the print head, processed by the print head-{__e.g. extrudability (3.14))13), and meet consistent layer shape stability (3.15), buildability (3 Formatted: Pattern: Clear requirements, and if applicable pumpability (3.15) Formatted: Font: Not Italic Formatted: Font: Italic 3.13 extrudability Formatted: Font: Italic ability of the material to smoothly be ejected through the printing nozzle without inducing any blockage of the conduits or significant damage to the material quality 3.14 layer shape stability Commented [eXtyles2]: The term "layer shape stability' is used only in terms and definitions section ability of the deposited layer to preserve its shape and withstand the increasing loads coming fro

© ISO/ASTM International 2023 - All rights reserved

superposed/subsequent layers with controlled deformation to

3.15

buildability

ability of a print to preserve vertical and lateral stability under increasing loads coming from superposed/subsequent layers with controlled deformation

3.16<u>15</u>

pumpability

a-material paste criterion that is related to the concrete extrusion and workability, as it is important to ensure that the materials have a continuous easy-flowing behaviour from the source to the printing material deposition device/nozzle-

Note 1 to entry: Pumpability ensures the materials can be pumped easily and continuously without creating clogging issues inside the delivery system.

4 Constructability, assessment and review

4.1 General

Verification of the AC element requirements shall be specified and verified before the data preparation. The results shall be transferred in a definite sequence with associated production specifications including specific requirements in respect to the quality control (for load and non-load bearing elements). It is recommended that any asset monitoring and/or management be based on locally applicable standards/codes/regulations which could be based on numerical verification analysis.

If the production request is incomplete (for example missing technical drawing) or an initial commissioning is associated with restrictions, the customer shall be notified to correct the problem.

Figure 1 shows the individual steps for checking the feasibility and qualification phase as a prerequisite for the serial production with AC.

O/ASTM FDIS 52939

https://standards.ite<mark>52939_ed1fig1.EPS</mark> and ards/sist/983f8a18-8d3f-4108-bb74-8979f5d069cc/iso-

astm-1018-52959

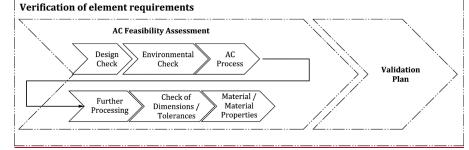


Figure 1 — Steps involved in verification of AC element requirement

4.2 AC feasibility assessment

AC feasibility, including AC element requirements, shall be evaluated by suitable personnel (e.g., technology experts or instructed persons, obtaining relevant permits from local authorities, classified and registered as required by authorities having jurisdiction and proven to have designed and

© ISO/ASTM International 2023 - All rights reserved

Formatted: Note, Adjust space between Latin and Asian text, Adjust space between Asian text and numbers

Formatted: Pattern: Clear

accomplished successfully a specific number of 3D printed elements (e.g., 5) with the same construction process and comparable dimensions and complexity).

The necessary production competence is only available in the direct AC environment. It is important to include all element requirements in the feasibility check. The evaluation shall include the following steps:

- a) Design check: the process-relevant design directives should be consulted to evaluate the design's AC feasibility and comply with national, regional, and local codes. In addition, process-relevant AC restrictions such as minimum wall thicknesses and reinforcement requirements shall also be taken into consideration.
- b) Environmental check: for the environmental dimension, material selection and design stages are regarded as crucial to the sustainability performance of a built element throughout its life cycle. It is important to perform a sustainability assessment of the building material or the building product itself, in accordance with ISO 21930 and ISO 14001 following a cradle-to-grave approach of a life cycle analysis (LCA) and track macro-indicators, for both internal use and to elaborate Environmental Product Declarations (EPDs) of building products after validation. Environmental checks/studies shall be done in compliance with all national, regional, and local requirements.

Core indicators to use are:

- global warming potential (CO₂ equivalent emissions);
- greenhouse gas (GHG) emissions that have a potential impact on the climate.

Other relevant indicators may be:

 Pollution potential: freshwater resources that have a potential impact on the depletion of freshwater resources (in case no metallic material will be used in the paste mix design, using other than freshwater, such as sea water, or treated water may be envisaged in the process, based on the usage of the printed element, and its interaction/exposure to end users).

stm-fdis-52939

- Fossil fuel depletion potential (oil equivalent): consumption of non-renewable raw materials and non-renewable primary energy.
- Ozone depletion potential (CFC-11 to air): release of gases that have a potential impact on the stratospheric ozone layer.
- Amount of waste generated by type: total volume of non-hazardous and hazardous wastes that has a potential impact on the generation of waste for disposal acidification potential (SO₂ to air) - potential impact on the acidification of land and water resources.
- Freshwater eutrophication potential (P to freshwater): potential impact on the eutrophication of water bodies.
- c) AC process: it is also necessary for qualified engineers to check whether the desired element, and element properties to be attained, are AC feasible with the process parameters already qualified, or whether adaptations are necessary to attain AC feasibility. AC specific process category risks also need to be evaluated by qualified engineers to achieve dedicated component requirements. Refer to Table A.1 for specific processes and materials.
- Formatted: Pattern: Clear
- d) **Further processing**: if a further (semi-)automated manufacturing step occurs, it is necessary to check whether the design is appropriate for this, if auxiliaries cannot be used. If subtractive or

© ISO/ASTM International 2023 - All rights reserved

Formatted: Pattern: Clear Formatted: Pattern: Clear Formatted: Pattern: Clear Formatted: Pattern: Clear Formatted: Font: Not Italic

finishing processes are then carried out to attain the required manufacturing tolerances, corresponding design details shall be provided as early as the data processing, if necessary.

e) **Check of dimensions/tolerances**: the tolerances specified in the design shall be attainable in the selected AC process. Post-treatment shall be considered before the start of the AC process.

 $\mathsf{EXAMPLE}\ 1$ $% \mathsf{Any}\ \mathsf{special}\ \mathsf{considerations}\ \mathsf{for}\ \mathsf{reinforcement}\ \mathsf{and/or}\ \mathsf{MEP}\ \mathsf{integration},\ \mathsf{starting},\ \mathsf{stopping},\ \mathsf{or}\ \mathsf{skipping}\ \mathsf{in}\ \mathsf{the}\ \mathsf{AC}\ \mathsf{process}.$

f) Material/material properties: AC feasibility shall be considered beyond the selected technology, depending on the material, material mix design, and over the entire AC process. The specified material properties shall be incorporated here. Local standard tolerances for fire resistance, load/compressive strength, tension, shrinkage, creep, and resistance to environmental effects such as moisture, cyclic freezing, and ultraviolet (UV) radiation etc. should be followed.

EXAMPLE 2 Materials that exhibit different AC constraints.

An individual element evaluation shall then be conducted to define the necessary measures for quality assurance. Based on the method for quality assurance already implemented as well as the risk analysis for the relevant application, it is necessary to check whether separate measures for element-related quality control are necessary (see <u>7.4</u>).

4.3 Validation plan

The requirements of the direct manufacturing environment include the qualification plan for the series element. The prerequisite is qualification of the material for a definite AC process. A qualification plan shall be formulated for the elements and associated test methods according to the relevant work and/or procedural steps as specified by the customer. The element(s) production is validated in a stage process (see A.2 or JSO/ASTM 52901). Each phase is successfully completed upon signing by suitable personnel.

The methodical recording of the element requirements can be derived from (e.g_{π_z} <u>ISO/ASTM 52901</u>). This makes it possible to derive which validations can be necessary beyond this document.</sub>

5 Infrastructure of the AC cell

astm-fdis-52939

The following requirements are relevant for the infrastructure of the AC cell:

a) **Equipment:** EHS (Environmental, Health and Safety) checks and management should comply with existing local and regional statutory on-site and off-site standards for all equipment. Some examples are listed below:

Clear
Clear

6

Formatted: Pattern: Clear

X	Formatted: Pattern: Clear
λ	Formatted: Pattern: Clear
1	Formatted: Pattern: Clear
1	Formatted: Pattern: Clear
-	Formatted: Pattern: Clear
ļ	Formatted: Pattern: Clear
$\ $	Formatted: Pattern: Clear
//	Formatted: Pattern: Clear
$\ $	Formatted: Pattern: Clear
Ŋ	Formatted: Pattern: Clear
//	Formatted: Pattern: Clear
Ŋ	Formatted: Pattern: Clear
/	Formatted: Pattern: Clear
//	Formatted: Pattern: Clear
/	Formatted: Pattern: Clear
X	Formatted: Pattern: Clear
X	Formatted: Pattern: Clear
λ	Formatted: Pattern: Clear
X	Formatted: Pattern: Clear
λ	Formatted: Pattern: Clear
1	Formatted: Pattern: Clear
1	Formatted: Pattern: Clear
-	Formatted: Pattern: Clear

- ISO_13854;
 ISO_13857;
 ISO_14118;
 ISO_14119;
 ISO_14120;
 EN_60204-1;
 ISO_10218-1;
 ISO_10218-2;
 EN_60204-1.
- b) **Safety at work**: a safe working environment with consideration of the statutory regulations shall be ensured. This includes personnel instruction concerning the occupational safety measures and equipment.

The users of this document should refer to appropriate safety management guidance and local legislation and regulation to gain a full understanding of specific requirements.

The following is a summary of some of the safety management aspects AC should consider.

- 1-1 Safety legislation holds operators to account for the protection of their employees, the public and the environment in relation to their industrial activities. While legislation and regulations vary in each country or region, the basic principles of safety management are common and should be common practice for all AC companies.
- 2.] Operators shall possess safety management arrangements that identify responsible and accountable persons within their organization. The safety management arrangements will also detail the processes in place to ensure that safety is achieved for all operations of the company and considering all hazards that are associated with AC. Safety management arrangements should be proportionate to risk and complexity of the operation.
- 3.1 The central aim of safety management is to identify all foreseeable hazards and reduce risks to a level that is tolerable and as low as reasonably practicable or achievable. Risk control measures are used to achieve this in various ways across the safety discipline.
- 4.] As the operator of robotic AC equipment and associated machinery and materials, operator shall consider and ensure the safety of all aspects of operation including, but not limited to:
 - the printing location, factory or site-based;
 - the machinery being used and interfaces between machinery;
 - emergency and accident arrangements and response including first aid requirements;
 - safety signage;
 - safe handling and storage of materials;

© ISO/ASTM International 2023 - All rights reserved

-	Formatted: Pattern: Clear
_	Formatted: Pattern: Clear
_	Formatted: Pattern: Clear
	Formatted: Pattern: Clear
$\overline{\}$	Formatted: Pattern: Clear
$\langle \rangle$	Formatted: Pattern: Clear
$\langle \rangle$	Formatted: Pattern: Clear
$\langle \rangle$	Formatted: Pattern: Clear
$\langle ,$	Formatted: Pattern: Clear
Υ,	Formatted: Pattern: Clear
$\langle \rangle$	Formatted: Pattern: Clear
()	Formatted: Pattern: Clear
$\langle \rangle \langle$	Formatted: Pattern: Clear
///	Formatted: Pattern: Clear
	Formatted: Pattern: Clear
$\langle \rangle$	Formatted: Pattern: Clear
	Formatted: Pattern: Clear
	Formatted: Pattern: Clear
$\ $	Formatted: Pattern: Clear

4-897/9t5d069cc/1so-

- construction site safety requirements and PPE requirements;
- process warnings and cautions;
- installation and use of barriers and guards;
- adequate safety training and provision of adequate safety information;
- safety discipline and safety culture;
- duty of care for workers;
- reporting near misses;
- learning from experience;
- consideration of public safety;
- keeping auditable records for safety decisions.
- c) **System installation**: the AC system shall be installed by qualified personnel (see 7.2). Evidence of installed conditions shall be documented (e.g., service report, final acceptance report, reports on modification to the system, designation of the machine type including version status of the software components and, if applicable, version status of the hardware components, machine identification number, etc.). All staff delivering the product to be deemed appropriately trained with maintained and retained record as part of a QMS system with the process steps recorded.
- d) Maintenance: all maintenance activities shall be completed and documented.

The machine installation and maintenance refer to systems of the process control as well as all devices relating to systems and parts [e.g., material storage, mixer, pump, UV system (if applicable)].

- e) **Production environment**: system manufacturer specifications shall be adopted with respect to ambient and installation conditions.
- f) IT infrastructure: for an AC factory setup, ensure security of the server landscape, provision of the IT hardware, safety and archiving systems, etc. (e.g₇₂ according to <u>JSO/IEC_27001</u>) as outlined (but not limited) to the below shall be followed:
 - floor load capacity and evenness of the ground, absence of vibration;
 - extensive availability, minimum distance to neighboringneighbouring systems and equipment;
 - controlled or permissible temperature, humidity, light conditions, air particle components;
 - cleanliness of the AC environment;
 - logged installation conditions and qualification of the production system;
 - logs covering all other quality-relevant influencing factors regarding the function of a system.

The AC management system ensures that the correct steps occur in the qualified sequence with the corresponding parameters. This includes planning the machine capacity utilization and material stock

© ISO/ASTM International 2023 – All rights reserved

Formatted: Pattern: Clear

Formatted: Pattern: Clear

Formatted: Pattern: Clear

8

l

corresponding to a specified minimum level. A system for planning the bottlenecks shall be demonstrated.

6 Qualification of the additive construction process

6.1 Quality-relevant process steps within the additive construction process

It is recommended that a quality management system (e.g₇₂ ISO 9001) is in place when the AC element manufacturer applies this standard. Additionally, this standard can be used to establish a quality management system specifically relevant to AC technology.

In order to ensure high quality within an AC cell, the complete process chain (see <u>6.2 to 6.7</u>) of the production process and personnel requirements (see <u>7.2</u>) shall be considered.

The relevant areas of the process chain are shown in Figure 2. These comprise:

- Quality assurance: preventive measures that ensure the required element quality over the entire process chain (see Annex B for a proposed approach for AC quality assurance);
- Data preparation: digital processing occurring before additive construction (see <u>A.3</u>);
- Material management: material flows occurring before and during the printing process (see <u>B.3);</u>
- System related pre-processing: manual activities occurring in the immediate environment of the printing system and serving to initiate the controlling of the process (see A.3);
- Process guidance (build cycle): complete machine cycle in which elements are produced additively (see A.3);
- Default post-processing: activities occurring in the environment of the production system and performed downstream of the process control (see A.1);
- Element specific post-processing: activities on the element after the process guidance (see <u>Annex A</u>, <u>Annex B</u> and <u>Annex C</u>).

52939_ed1fig2.EPS

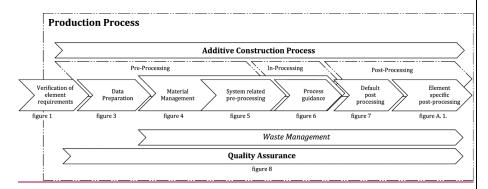


Figure 2 — Quality assured process in AC on-site or off-site

© ISO/ASTM International 2023 - All rights reserved

Formatted: Pattern: Clear

Formatted: Pattern: Clear Formatted: Pattern: Clear