INTERNATIONAL STANDARD



Fourth edition 2023-12

Glassware — Hydrolytic resistance of the interior surfaces of glass containers —

Part 1: Determination by titration method and classification

Verrerie — Résistance hydrolytique des surfaces internes des récipients en verre —

Partie 1: Détermination par analyse titrimétrique et classification

ISO 4802-1:2023

https://standards.iteh.ai/catalog/standards/sist/41ff4a6f-78c3-4467-92c9-25ccc8964e33/iso-4802-1-2023



Reference number ISO 4802-1:2023(E)

iTeh Standards (https://standards.iteh.ai) Document Preview

ISO 4802-1:2023

https://standards.iteh.ai/catalog/standards/sist/41ff4a6f-78c3-4467-92c9-25ccc8964e33/iso-4802-1-2023



COPYRIGHT PROTECTED DOCUMENT

© ISO 2023

All rights reserved. Unless otherwise specified, or required in the context of its implementation, no part of this publication may be reproduced or utilized otherwise in any form or by any means, electronic or mechanical, including photocopying, or posting on the internet or an intranet, without prior written permission. Permission can be requested from either ISO at the address below or ISO's member body in the country of the requester.

ISO copyright office CP 401 • Ch. de Blandonnet 8 CH-1214 Vernier, Geneva Phone: +41 22 749 01 11 Email: copyright@iso.org Website: <u>www.iso.org</u>

Published in Switzerland

Page

Contents

Fore	word		iv
Intro	ductio	n	V
1	Scop	e	1
2	Normative references Terms and definitions Principle Reagents		1 4
3			
4			
5			
6		Apparatus	
7	Sample preparation		
/	7.1 Sample size		
	7.2	Determination of the filling volume	
	/12	7.2.1 Flat-bottomed containers ≤ 20 mm outer flange diameter (except ampoules,	
		syringes and cartridges)	6
		7.2.2 Flat-bottomed containers >20 mm outer flange diameter	7
		7.2.3 Round-bottomed containers	
		7.2.4 Lipped containers.7.2.5 Ampoules.	
		7.2.6 Syringes and cartridges	
8	Procedure		
U	 8.1 General 8.2 Cleaning of samples 		-
	8.3	Filling and heating	8
	8.4 Analysis of the extraction solutions		9
	8.5	Test to determine whether the containers have been surface-treated	10
9 s://sta	Expression of results		
	9.1	it Determination	
	9.2	Classification	10
	9.3	Distinction between containers of hydrolytic resistance container class HC_T 1 and hydrolytic resistance container class HC_T 2	10
	9.4	Designation	
10	Test report		
11		Reproducibility	
		- IV	

Foreword

ISO (the International Organization for Standardization) is a worldwide federation of national standards bodies (ISO member bodies). The work of preparing International Standards is normally carried out through ISO technical committees. Each member body interested in a subject for which a technical committee has been established has the right to be represented on that committee. International organizations, governmental and non-governmental, in liaison with ISO, also take part in the work. ISO collaborates closely with the International Electrotechnical Commission (IEC) on all matters of electrotechnical standardization.

The procedures used to develop this document and those intended for its further maintenance are described in the ISO/IEC Directives, Part 1. In particular, the different approval criteria needed for the different types of ISO document should be noted. This document was drafted in accordance with the editorial rules of the ISO/IEC Directives, Part 2 (see www.iso.org/directives).

ISO draws attention to the possibility that the implementation of this document may involve the use of (a) patent(s). ISO takes no position concerning the evidence, validity or applicability of any claimed patent rights in respect thereof. As of the date of publication of this document, ISO had not received notice of (a) patent(s) which may be required to implement this document. However, implementers are cautioned that this may not represent the latest information, which may be obtained from the patent database available at <u>www.iso.org/patents</u>. ISO shall not be held responsible for identifying any or all such patent rights.

Any trade name used in this document is information given for the convenience of users and does not constitute an endorsement.

For an explanation of the voluntary nature of standards, the meaning of ISO specific terms and expressions related to conformity assessment, as well as information about ISO's adherence to the World Trade Organization (WTO) principles in the Technical Barriers to Trade (TBT), see www.iso.org/iso/foreword.html.

This document was prepared by Technical Committee ISO/TC 76, *Transfusion, infusion and injection, and blood processing equipment for medical and pharmaceutical use.*

This fourth edition cancels and replaces the third edition (ISO 4802-1:2016), which has been technically revised.

The main changes are as follows:

- adding a complete description of the categories HC_T 1, HC_T 2, HC_T 3, HC_T B, HC_T D;
- aligning the autoclaving to the Ph. Eur.;
- including containers up to 0,5 ml filling volume.

A list of all parts in the ISO 4802 series can be found on the ISO website.

Any feedback or questions on this document should be directed to the user's national standards body. A complete listing of these bodies can be found at <u>www.iso.org/members.html</u>.

Introduction

This document is largely based on a test method approved by the International Commission on Glass (ICG), Technical Committee 2, *Chemical Durability and Analysis*, for measuring the hydrolytic resistance of the interior surfaces of glass containers.

The European Pharmacopoeia Commission has adopted the principle of the determination by titration and has set up a classification for glass containers for injectable preparations, which is included in this document. In addition, this document contains a classification of containers other than for injectable preparations.

According to international interlaboratory tests, this document specifies the test conditions in more detail than the European Pharmacopoeia in order to increase the reproducibility of the test results. In particular, the autoclaving cycle is described in detail.

The hydrolytic resistance of the inner glass surface is evaluated by determination of the released alkali reacting ions. According to their hydrolytic resistance, glass containers are classified in defined categories.

HC_T1 glass containers are suitable for most preparations whether or not for parenteral administration.

HC_T2 glass containers are suitable for most acidic and neutral, aqueous preparations whether or not for parenteral administration.

 $\rm HC_T3$ glass containers are in general suitable for non-aqueous preparations for parenteral administration, for powders for parenteral administration (except for freeze-dried preparations) and for preparations not for parenteral administration.

HC_TB glass containers are in general suitable for drinking ampoules (Container Class HGB 2 according to ISO 719).

HC_TD glass containers are in general suitable for lower demands on hydrolytic resistance (Container Class HGB 4 and HGB 5 according to ISO 719).

https://standards.iteh.ai/catalog/standards/sist/41ff4a6f-78c3-4467-92c9-25ccc8964e33/iso-4802-1-2023

iTeh Standards (https://standards.iteh.ai) Document Preview

<u>ISO 4802-1:2023</u> https://standards.iteh.ai/catalog/standards/sist/41ff4a6f-78c3-4467-92c9-25ccc8964e33/iso-4802-1-2023

Glassware — Hydrolytic resistance of the interior surfaces of glass containers —

Part 1: **Determination by titration method and classification**

1 Scope

This document specifies:

- a) a method for determining the hydrolytic resistance of the interior surfaces of glass containers when subjected to attack by water at (121 ± 1) °C for (60 ± 1) min. The resistance is measured by titration of a known aliquot portion of the extraction solution produced with hydrochloric acid solution, in which case the resistance is inversely proportional to the volume of acid required;
- b) a classification of glass containers according to the hydrolytic resistance of the interior surfaces determined by the methods specified in this document.

2 Normative references Teh Standards

The following documents are referred to in the text in such a way that some or all of their content constitutes requirements of this document. For dated references, only the edition cited applies. For undated references, the latest edition of the referenced document (including any amendments) applies.

ISO 385, Laboratory glassware — Burettes

ISO 648, Laboratory glassware — Single-volume pipettes

ISO 719, Glass — Hydrolytic resistance of glass grains at 98 °C — Method of test and classification

ISO 720, Glass — Hydrolytic resistance of glass grains at 121 °C — Method of test and classification

ISO 1773, Laboratory glassware — Narrow-necked boiling flasks

ISO 3819, Laboratory glassware — Beakers

ISO 9187-1, Injection equipment for medical use — Part 1: Ampoules for injectables

3 Terms and definitions

For the purposes of this document, the following terms and definitions apply.

ISO and IEC maintain terminology databases for use in standardization at the following addresses:

- ISO Online browsing platform: available at <u>https://www.iso.org/obp</u>
- IEC Electropedia: available at <u>https://www.electropedia.org/</u>

3.1

ampoule

small, normally flat-bottomed container having stems in many different forms

Note 1 to entry: Ampoules are usually thin-walled and have a capacity normally up to 30 ml. They are intended to be closed, after filling, by flame sealing.

3.2

bottle

flat-bottomed container, made from moulded glass

Note 1 to entry: Bottles are normally thick-walled and have a capacity usually of more than 5 ml. They may be of circular or other geometric cross-section. Bottles are sealed with a closure made from a material other than glass, and not by flame-sealing.

3.3

brimful capacity

volume of water required to fill a container, placed on a flat, horizontal surface

3.4

container

article made from glass to be used as primary packaging material intended to come into direct contact with a pharmaceutical preparation

EXAMPLE Bottles, vials, syringes, ampoules and cartridges. See also <u>Figure 1</u>.

Note 1 to entry: These containers are made from borosilicate or soda-lime-silica glass.

3.5

filling volume

defined volume of water to fill the test specimen

Note 1 to entry: For the determination of the filling volume, see <u>7.2</u>. The filling volume is a test-specific quantity that is used to compare container sets from different sources or lots. It has no relation to the nominal product volume.

3.6

borosilicate glass

silicate glass having a very high hydrolytic resistance due to its composition, containing significant amounts of boric oxide

Note 1 to entry: Borosilicate glass contains a mass fraction of boric oxide usually between 5 % and 13 %. This glass type can also contain aluminium oxide and/or alkaline earth oxides.

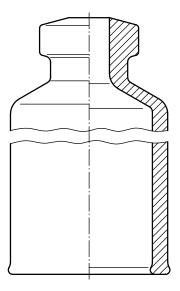
Note 2 to entry: Neutral glass is a borosilicate glass having a very high hydrolytic resistance and a high thermal shock resistance. When tested in accordance with ISO 720, it meets the requirements of class HGA 1. Containers properly made from this glass conform with hydrolytic resistance container class HC_T 1 of this document.

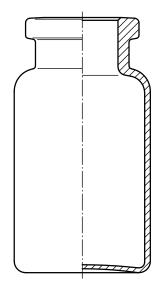
3.7

soda-lime-silica glass

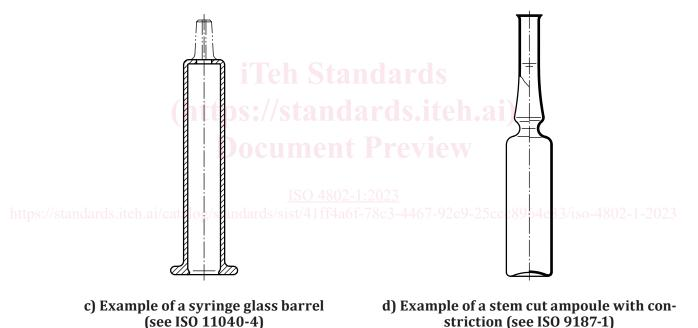
silicate glass containing a mass fraction up to approximately 15 % of alkali metal oxides – mainly sodium oxide – and a mass fraction up to about 15 % of alkaline earth oxides, mainly calcium oxide

Note 1 to entry: Containers made from this glass have a moderate hydrolytic resistance due to the chemical composition of the glass, and conform with hydrolytic resistance container class HC_T 3.

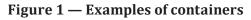




a) Example of a glass cylinder for a pen-injector b) Example of an injection vial made of glass / cartridge (see ISO 13926-1) tubing (see ISO 8362-1)



2



3.8

surface treatment

treatment of the internal surface of glass containers with reagents in order to achieve a de-alkalized surface and to produce a significantly lower release of alkali metal ions (and alkali earth metal ions)

Note 1 to entry: Surface treatment is used, for example, in order to change a soda-lime-silica glass container of hydrolytic resistance class HC_T 3 to a container of hydrolytic resistance class HC_T 2 container. Treated containers are rinsed before use.

3.9

vial

small, flat-bottomed container, made from tubing or from moulded glass

Note 1 to entry: Vials are normally thick-walled and have a capacity up to 100 ml. They are normally sealed with a closure made from a material other than glass, and not by flame-sealing.

4 Principle

This test method is a surface test applied to glass containers as produced and/or as delivered.

The containers to be tested are filled with specified water to a specified capacity. They are loosely capped and then heated under specified conditions. The degree of the hydrolytic attack is measured by titration of the extraction solutions. The measurement data shall be classified according to the limits defined in appropriate container specific limit values in accordance with <u>Table 2</u>.

Dependent on different glass types, specific limit values are defined in the following:

The hydrolytic resistance is evaluated by determination of the released alkali reacting ions. According to their hydrolytic resistance, glass containers are classified as follows:

 HC_T1 glass containers: neutral glass, borosilicate glass with a high hydrolytic resistance due to the chemical composition of the glass itself;

NOTE 1 In the Ph.Eur. $3.2.1^{[12]}$ and the USP <660>^[15], the hydrolytic resistance classification are designated Type I.

 HC_T2 glass containers: usually of soda-lime-silica glass with a high hydrolytic resistance resulting from suitable treatment of the inner surface;

NOTE 2 In the Ph.Eur. 3.2.1^[12] and the USP <660>^[15] the hydrolytic resistance classification are designated Type II.

— HC_T3 glass containers: usually of soda-lime-silica glass with only moderate hydrolytic resistance;

NOTE 3 In the Ph.Eur. 3.2.1^[12] and the USP <660>^[15] the hydrolytic resistance classification are designated Type III.

- HC_TB glass containers: usually made of borosilicate or soda-lime-silica glass composition with higher hydrolytic resistance (container class: HGB 2 according to ISO 719);
- HC_TD glass containers: usually made of soda-lime-silica glass with low hydrolytic resistance (container class: HGB 4 or HGB 5 according to ISO 719).

https://standards.iteh.ai/catalog/standards/sist/41114a61-78c3-4467-92c9-25ccc8964e33/iso-4802-1-2023 The index "T" indicates that the measures for the classification are based on titration.

5 Reagents

During the test, unless otherwise stated, use only reagents of recognized analytical grade.

5.1 Test water, to be prepared as follows:

Prepare the test water from purified water (5.6) by multiple distillations. Remove the carbon dioxide by boiling for at least 15 min before use in a boiling flask (6.3) of fused silica or borosilicate glass, and cool.

NOTE 1 Any other suitable method can be used, e.g. preparation of carbon dioxide-free water according to Ph.Eur. $3.2.1^{[12]}$ and USP $660^{[15]}$.

When tested immediately before use, water prepared as described above shall produce an orangered (not violet-red or yellow) colour corresponding to the neutral point of methyl red indicator of pH 5,5 \pm 0,1 when 0,05 ml of methyl red indicator solution (5.5) is added to 50 ml of the water to be examined.

This water may also be used as the reference solution (see 8.4).

The conductivity of the water shall not exceed 1 $\mu\text{S/cm},$ determined at 25 °C by an in-line conductivity meter.