

Designation: D6763 - 08 (Reapproved 2014)

# Standard Guide for Testing Exterior Wood Stains and Clear Water Repellents<sup>1</sup>

This standard is issued under the fixed designation D6763; the number immediately following the designation indicates the year of original adoption or, in the case of revision, the year of last revision. A number in parentheses indicates the year of last reapproval. A superscript epsilon  $(\varepsilon)$  indicates an editorial change since the last revision or reapproval.

## 1. Scope

1.1 This guide covers the selection and use of procedures for testing exterior wood stains and clear water repellents. This includes both water borne and solvent borne semitransparent and opaque stains and clear water repellents. The properties that can be examined or, in some cases, the relevant test procedures are listed in 2.1 and 2.2.

Note 1—The term "opaque stain" is defined as a pigmented composition intended for use on wooden surfaces to produce a uniform finish that obscures the grain and color of the wood, but not its surface texture; also called solid color or solid hide.

Note 2—The term "semitransparent" is defined as a pigmented composition intended for use on wooden surfaces to produce a uniform finish that does not fully obscure the grain or the texture of the wood.

Note 3—The term "clear" is defined as a transparent composition intended for use on wooden surfaces to produce a uniform finish that does not obscure the grain or texture of the wood.

- 1.1.1 Discussion—When applied to woods that differ in color, there is a color difference between stained substrates.
- 1.2 The values stated in inch-pound units are to be regarded as standard. The values given in parentheses are mathematical conversions to SI units that are provided for information only and are not considered standard.
- 1.3 This standard may involve hazardous materials, operations, and equipment. This standard does not purport to address all of the safety concerns, if any, associated with its use. It is the responsibility of the user of this standard to establish appropriate safety and health practices and determine the applicability of regulatory requirements prior to use.

## 2. Referenced Documents

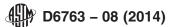
- 2.1 ASTM Standards:<sup>2</sup>
- D16 Terminology for Paint, Related Coatings, Materials, and Applications
- D56 Test Method for Flash Point by Tag Closed Cup Tester
- D93 Test Methods for Flash Point by Pensky-Martens Closed Cup Tester
- D154 Guide for Testing Varnishes
- D185 Test Methods for Coarse Particles in Pigments 5c311-625f-464b-a891-993cb31919d0/astm-d6763-082014
- D215 Practice for the Chemical Analysis of White Linseed Oil Paints (Withdrawn 2005)<sup>3</sup>
- D344 Test Method for Relative Hiding Power of Paints by the Visual Evaluation of Brushouts
- D358 Specification for Wood to Be Used as Panels in Weathering Tests of Coatings (Withdrawn 2014)<sup>3</sup>
- D522 Test Methods for Mandrel Bend Test of Attached Organic Coatings
- D523 Test Method for Specular Gloss
- D562 Test Method for Consistency of Paints Measuring Krebs Unit (KU) Viscosity Using a Stormer-Type Viscometer
- D660 Test Method for Evaluating Degree of Checking of Exterior Paints
- D661 Test Method for Evaluating Degree of Cracking of Exterior Paints
- D662 Test Method for Evaluating Degree of Erosion of Exterior Paints
- D714 Test Method for Evaluating Degree of Blistering of Paints
- D772 Test Method for Evaluating Degree of Flaking (Scaling) of Exterior Paints
- D869 Test Method for Evaluating Degree of Settling of Paint
- D968 Test Methods for Abrasion Resistance of Organic Coatings by Falling Abrasive

<sup>&</sup>lt;sup>1</sup> This guide is under the jurisdiction of ASTM Committee D01 on Paint and Related Coatings, Materials, and Applications and is the direct responsibility of Subcommittee D01.42 on Architectural Coatings.

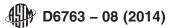
Current edition approved Nov. 1, 2008Sept. 15, 2014. Published December 2008September 2014. Originally approved in 2002. Last previous edition approved in  $\frac{20022008}{2008}$  as  $\frac{2008}{2008}$  DOI:  $\frac{10.1520}{2008}$  DOI

<sup>&</sup>lt;sup>2</sup> For referenced ASTM standards, visit the ASTM website, www.astm.org, or contact ASTM Customer Service@astm.org. For *Annual Book of ASTM Standards* volume information, refer to the standard's Document Summary page on the ASTM website.

<sup>&</sup>lt;sup>3</sup> The last approved version of this historical standard is referenced on www.astm.org.



- D1006 Practice for Conducting Exterior Exposure Tests of Paints on Wood
- D1038 Terminology Relating to Veneer and Plywood
- D1210 Test Method for Fineness of Dispersion of Pigment-Vehicle Systems by Hegman-Type Gage
- D1296 Test Method for Odor of Volatile Solvents and Diluents
- D1475 Test Method For Density of Liquid Coatings, Inks, and Related Products
- D1554 Terminology Relating to Wood-Base Fiber and Particle Panel Materials
- D1640 Test Methods for Drying, Curing, or Film Formation of Organic Coatings at Room Temperature
- D1729 Practice for Visual Appraisal of Colors and Color Differences of Diffusely-Illuminated Opaque Materials
- D1849 Test Method for Package Stability of Paint
- D2196 Test Methods for Rheological Properties of Non-Newtonian Materials by Rotational (Brookfield type) Viscometer
- D2197 Test Method for Adhesion of Organic Coatings by Scrape Adhesion
- D2243 Test Method for Freeze-Thaw Resistance of Water-Borne Coatings
- D2244 Practice for Calculation of Color Tolerances and Color Differences from Instrumentally Measured Color Coordinates
- D2245 Test Method for Identification of Oils and Oil Acids in Solvent-Reducible Paints
- D2369 Test Method for Volatile Content of Coatings
- D2370 Test Method for Tensile Properties of Organic Coatings
- D2371 Test Method for Pigment Content of Solvent-Reducible Paints
- D2372 Practice for Separation of Vehicle From Solvent-Reducible Paints
- D2486 Test Methods for Scrub Resistance of Wall Paints
- D2574 Test Method for Resistance of Emulsion Paints in the Container to Attack by Microorganisms
- D2621 Test Method for Infrared Identification of Vehicle Solids From Solvent-Reducible Paints
- D2697 Test Method for Volume Nonvolatile Matter in Clear or Pigmented Coatings
- D2805 Test Method for Hiding Power of Paints by Reflectometry
- D3168 Practice for Qualitative Identification of Polymers in Emulsion Paints
- D3273 Test Method for Resistance to Growth of Mold on the Surface of Interior Coatings in an Environmental Chamber
- D3274 Test Method for Evaluating Degree of Surface Disfigurement of Paint Films by Fungal or Algal Growth, or Soil and Dirt Accumulation
- D3278 Test Methods for Flash Point of Liquids by Small Scale Closed-Cup Apparatus
- D3359 Test Methods for Measuring Adhesion by Tape Test
- D3456 Practice for Determining by Exterior Exposure Tests the Susceptibility of Paint Films to Microbiological Attack
- D3719 Test Method for Quantifying Dirt Collection on Coated Exterior Panels (Withdrawn 2009)<sup>3</sup>
- D3723 Test Method for Pigment Content of Water-Emulsion Paints by Low-Temperature Ashing
- D3793 Test Method for Low-Temperature Coalescence of Latex Paint Films by Porosity Measurement (Withdrawn 2012)<sup>3</sup>
- D3925 Practice for Sampling Liquid Paints and Related Pigmented Coatings
- D3928 Test Method for Evaluation of Gloss or Sheen Uniformity
- D3960 Practice for Determining Volatile Organic Compound (VOC) Content of Paints and Related Coatings
- D4017 Test Method for Water in Paints and Paint Materials by Karl Fischer Method
- D4060 Test Method for Abrasion Resistance of Organic Coatings by the Taber Abraser
- D4062 Test Method for Leveling of Paints by Draw-Down Method
- D4141 Practice for Conducting Black Box and Solar Concentrating Exposures of Coatings
- D4212 Test Method for Viscosity by Dip-Type Viscosity Cups
- D4214 Test Methods for Evaluating the Degree of Chalking of Exterior Paint Films
- D4287 Test Method for High-Shear Viscosity Using a Cone/Plate Viscometer
- D4400 Test Method for Sag Resistance of Paints Using a Multinotch Applicator
- D4446 Test Method for Anti-Swelling Effectiveness of Water-Repellent Formulations and Differential Swelling of Untreated Wood When Exposed to Liquid Water Environments
- D4585 Practice for Testing Water Resistance of Coatings Using Controlled Condensation
- D4587 Practice for Fluorescent UV-Condensation Exposures of Paint and Related Coatings
- D4958 Test Method for Comparison of the Brush Drag of Latex Paints
- D5326 Test Method for Color Development in Tinted Latex Paints
- D5401 Test Method for Evaluating Clear Water Repellent Coatings on Wood
- D6686 Test Method for Evaluation of Tannin Stain Resistance of Coatings
- D6695 Practice for Xenon-Arc Exposures of Paint and Related Coatings
- E70 Test Method for pH of Aqueous Solutions With the Glass Electrode
- E105 Practice for Probability Sampling of Materials
- E313 Practice for Calculating Yellowness and Whiteness Indices from Instrumentally Measured Color Coordinates
- E1347 Test Method for Color and Color-Difference Measurement by Tristimulus Colorimetry
- G90 Practice for Performing Accelerated Outdoor Weathering of Nonmetallic Materials Using Concentrated Natural Sunlight



2.2 U.S. Federal Standards:<sup>4</sup>

U. S. Federal Test Method Standard No. 141 C

2131 Application of Sprayed Films

2141 Application of Brushed Films

3011 Condition in Container

4203 Reducibility and Dilution Stability

4421 Absorption Test

4541 Working Properties and Appearance of Dried Film

6301 Wet Adhesion (Tape Test)

2.3 Other Documents:

Paint/Coatings Dictionary of the Federation of Societies for Coatings Technology<sup>5</sup>

Paint and Coatings Testing Manual

# 3. Terminology

3.1 For definitions of terms in this guide refer to Terminology D16, D1038, and D1554 and to the FSCT Stain/Coatings Dictionary.

## 4. Conditions Affecting Coatings

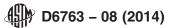
- 4.1 *Moisture*—Wood is porous and will absorb moisture, causing it to swell. As it dries, it will shrink. It is this cycle of shrinking and swelling that causes warping and cracking in the wood substrate. This dimensional instability stresses a coating, affecting its durability. Many semitransparent, opaque, or solid color exterior stains are formulated to repel water to protect wood from ingress of moisture, thereby reducing the tendency of the wood to warp and crack.
- 4.2 Substrate Type—The substrate to be coated can affect not only the application properties of a coating, such as gloss and uniformity, but is also a factor in determining the type of coating to use. For instance, a primer may be required for previously coated wood that will receive opaque stain; or a primer-sealer on previously uncoated wood. Other factors include the type and quality of wood or wood composite (plywood, particle board or hardboard) or pressure treated wood.
- 4.3 Substrate Conditions—Conditions such as species of wood, porosity, degree of weathering, and previous coatings determine the kind of coating that can be applied. The performance of coatings on uncoated new wood can be influenced by the presence of mill glaze and wood grain orientation. The condition of previously stained substrates such as degree of chalk, presence of dirt, mold, and water-soluble or oily contaminants, extractives, film adhesion, and porosity also influence the performance of coatings. Smoothness of the substrate affects the spreading rate, final appearance, and texture.
  - 4.4 Preparation of previously coated or weathered substrates including cleaning, sanitizing, and sanding.
  - 4.5 The application properties are affected by temperature and humidity at the time of application and during drying.
- 4.5.1 For Water Reducible—As these materials contain water, surfaces do not have to be completely dry before application. However, application and surface temperatures lower than 50°F may cause poor film formation.
- 4.5.2 For Solvent Reducible—Surface dampness may adversely effect film uniformity, wetting, and adhesion. Humidity and low temperature have relatively little effect except for slowing the drying.
  - 4.6 Substrate Weathering—Weathering of wood before staining will adversely affect the performance of exterior coatings.
- 4.6.1 Substrate Aspects of the Building—If construction defects or defects due to age are such that excessive moisture from the inside or the outside makes its way through the substrate or if the substrate is in direct contact with damp ground, blistering flaking or peeling may result.
- 4.6.2 Environmental conditions after application, both general for the area and specific, such as under eaves, behind shrubbery, north side and south side exposure are significant weathering factors.

#### 5. Selection of Tests

- 5.1 Because the conditions to which a coating is subjected vary with (1) the surface type: deck, siding, species of wood and (2) the service environment; sheltered, exposed, and horizontal, specialized types of solvent-borne and water-borne coatings have been developed for the different locations. Selection of the referenced methods to be followed must be governed by experience and the requirements in each individual case, together with agreement between the purchaser and the seller.
- 5.2 The purchaser should first determine which properties are the most important. After establishing the requirements or specifications, select the test methods that measure or evaluate those properties. The balance of properties must be considered when establishing the requirements and selecting the tests. The significance of the tests and the normal range of values are presented in the different sections, in most cases.

<sup>&</sup>lt;sup>4</sup> Available from U.S. Government Printing Office Superintendent of Documents, 732 N. Capitol St., NW, Mail Stop: SDE, Washington, DC 20401, http://www.access.gpo.gov.

<sup>&</sup>lt;sup>5</sup> Available from Federation of Societies for Coatings Technology (FSCT), 492 Norristown Rd., Blue Bell, PA 19422-2350, http://www.coatingstech.org.



## 6. Sampling

- 6.1 Prior to sampling, the condition of the container should be checked since damage to it may cause evaporation, skinning or other undesirable effects on the coatings.
- 6.2 Sample in accordance with Practice D3925. Determine the density in pounds per gallon (kilograms/litre) in accordance with Test Method D1475. Continue sampling and determining density until successive results agree within 0.1 lb (45 g) or as agreed upon between the purchaser and seller. Then take samples for testing.
- 6.3 Specify the amount required for a representative sample, the package sizes, and an identification code. A 1-US gal (or 4-L) sample is usually sufficient for the recommended tests, but for guidance in selecting a sampling plan consult Practice E105.

## 7. Liquid Coating Properties

- 7.1 Skinning—Coatings that contain a binder that dries by oxidation may be subject to skin formation in a partially-filled can. Since skins are insoluble in the material they must be removed before use. The referenced test in a partially-filled container indicates the tendency of the material to skin. A typical minimum time for skinning in accordance with this method is 48 h. Examine the original sample for skins, both on and below the surface. Using a well-mixed skin-free portion of the sample, perform a skinning test in accordance with Guide D154.
- 7.2 Condition in Container—Thickening, settling, and separation are undesirable and objectionable if material that has been stored cannot be readily reconditioned and made suitable for application with a reasonable amount of stirring. The referenced method covers procedures for determining changes in properties after storage and lists characteristics that are undesirable and objectionable in a stored stain. Determine condition in the container in accordance with Method 3011 of U. S. Federal Test Method Standard No. 141. (See also 7.12, Package Stability).
- 7.3 Coarse Particles and Foreign Matter—Liquid coatings must be free of coarse particles and foreign matter to be able to form uniform films of good appearance, a typical maximum being 0.5 weight % of the total material. The referenced method with a 325-mesh (45 µm) screen gives the percent of these particles. Determine content of coarse particles and foreign matter in accordance with Test Methods D185.
- 7.4 Density or Weight per Gallon—The density measured in pounds per gallon (kilograms per litre = g/mL) is used to ensure product uniformity from batch to batch, provides a check against the theoretical weight calculated from the formula, and is useful for determining the similarity of two samples. The reference method gives a procedure for measuring the density of the coating at a specified temperature. Most stains have densities of about 8 to 11 lb/gal (1.2 to 1.4 kg/L). Determine density in accordance with Test Method D1475, using a calibrated weight per gallon cup.
- 7.5 Fineness of Dispersion—Generally, the more finely a pigment is dispersed, the more efficiently it is being utilized. One method for measuring the degree of dispersion (commonly referred to as "fineness of grind") is to draw the liquid coating down a calibrated tapered groove varying in depth from 4 to 0 mils (100 to 0  $\mu$ m) (0-8 Hegman units). The depth at which continuous groupings of particles or agglomerates, or both, protrude through the surface of the wet film is taken as the fineness of dispersion value. Higher readings in Hegman units or lower readings in mils or micrometers indicate finer dispersion. Low sheen finishes may have a dispersion value of 2 mils (50  $\mu$ m or 4 Hegman). Determine fineness of dispersion and cleanliness in accordance with Test Method D1210.
- 7.5.1 The referenced method was designed primarily for coatings with good fineness of dispersion, such as high gloss finishes. Some exterior stains, which are typically flat finishes, may contain pigments so coarse that it is impractical to measure the fineness with a grind gage because the agglomerates are carried along by the scraper. The best stains for appearance do not have Hegman readings below 2.
- 7.6 Flash Point—Organic solvents used in these coatings have characteristic temperatures at which they support combustion. This temperature is known as the flash point and is often used for danger classification in shipping by common carrier. It is also used to determine conditions of storage to meet fire regulations and the safety requirements of the US Occupational Safety and Health Act (OSHA). Suitable methods include Test Methods D56, D93, Part B, or D3278.
- 7.7 Odor—Some solvent combinations produce obnoxious odors. Although not specifically designed for liquid coatings Test Method D1296 may be used with the solvent-reducible type. One of the advantages of latex coatings is that they contain little if any organic solvent. Thus latex stains do not have odors characteristic of solvent-borne coatings. However, other ingredients that may be used, such as ammonia, might also be objectionable. Although there is no specific ASTM test method for evaluating odor of water-borne coatings, the industry does attempt to measure this property. Determine whether the stain has an unpleasant or irritating odor as agreed upon between the purchaser and seller, taking adequate precautions to ensure the safety of the operator.
- 7.8 Penetration—On porous surfaces, binder penetration can result in pigment volume concentration changes as the film dries. This may cause appearance to vary. The referenced method provides a rough measure of the wetting and penetrating properties of the binder on a porous surface. Determine the absorption in accordance with Method 4421 of U. S. Federal Test Method Standard No. 141. Stains are formulated to penetrate into the wood substrate in order to help protect the wood. Test methods for penetration are not yet available.

- 7.9 *Colorant Acceptance*—Tintability of white bases with colorants of standardized tinting strength is a trade requirement. If tinting colors are not adequately compatible with tint bases, lighter, darker, or nonuniform shades of colors are produced. Test Method D5326 may be used. Test methods may be agreed upon between the purchaser and seller.
- 7.10 *pH*—Latex stains with low (acidic) pH may corrode metal containers. To avoid this problem, the pH is normally stabilized within the range from about 5 to 10, depending upon the type of latex used and the general formulation. The pH does not necessarily determine the quality of a latex stain and should be used primarily to ensure product uniformity. The pH of a stain can also effect package stability and in-can corrosion. Change in pH during storage may indicate poor stability and an unacceptable change in the properties of a latex stain. Determine pH in accordance with Test Method E70.
- 7.11 Dilution Stability—Dilution with a specified thinner shows whether the materials are compatible and whether the reduced coating is stable. Consequently the suggested diluents should be readily incorporated into the coating without excessive stirring or shaking. The referenced method evaluates the stability of the material that has been reduced by a given amount or to a specified viscosity. Determine dilution stability in accordance with Method 4203 of U. S. Federal Test Method Standard No. 141.
- 7.12 Package Stability—Since stains cannot normally be used immediately after manufacture, they must remain stable in the can for some time. At normal temperatures most stains can be stored for over a year with little change in properties. Although indications of long term package stability can usually be obtained in several days or weeks at an elevated temperature, such as 125°F (50°C) or 140°F (60°C), occasionally the results of the accelerated test do not agree with those at prolonged normal storage conditions. The referenced method predicts the change in consistency and certain other properties of packaged stain when stored at temperatures above freezing. Determine package stability in accordance with Test Method D1849.
- 7.13 Heat Stability—Exposure to high temperatures can be used to test for the stability of a packaged coating that frequently encounters such conditions in service, or as an accelerated test to predict stability when stored at temperatures above freezing. Although an indication of long term package stability can usually be obtained in several days or weeks at an elevated temperature, such as 125°F (50°C) for 1 month or 140°F (60°C) for 2 weeks. Occasionally the results of the accelerated test do not agree with those at prolonged normal storage conditions. In the referenced method the changes in consistency and certain other properties of the accelerated aged material are compared to those occurring in a control kept at normal temperatures for a longer period. When testing for heat stability, as such, changes in viscosity, flow, gloss, pH, foam resistance, color uniformity, and wet adhesion are usually checked. Determine heat stability in accordance with Test Method D1849.
- 7.14 Freeze-Thaw Stability—Water-borne coatings may be subjected to freezing conditions during shipping and storage. Suitably stabilized products can resist three to five cycles of freezing and thawing without showing deleterious changes such as coagulation, graininess (seeding), or excessive viscosity increase. Many latex stains that increase in viscosity can still be considered usable, if other properties that may be affected by a higher viscosity, such as leveling and brushability, are satisfactory. Determine freeze-thaw stability in accordance with Test Method D2243.
- 7.15 Settling—Latex stains are generally resistant to hard settling, but do at times show separation and soft settling. The referenced method covers the degree of pigment suspension in and ease of remixing of a shelf-aged specimen to a homogeneous condition suitable for the intended use. Thin-bodied solvent based stains often settle. The degree of settling and the ease of mixing the settled materials back into a homogeneous stain should be evaluated. Determine settling in accordance with Test Method D869.
- 7.16 *Microorganism Resistance*—Microorganisms in a water-borne coating can cause gassing, putrefactive or fermentative odors, and loss of viscosity. Determine if the stain contains living bacteria and if it is resistant to attack by bacteria in accordance with Test Method D2574.

## 8. Coating Application and Film Formation

- 8.1 Application Properties—Application or working properties of a stain are generally compared to a standard or described by requirements in the product specification. Determine working properties in accordance with Method 4541 of U. S. Federal Test Method Standard No. 141.
- 8.1.1 Brush Application—Stains are primarily brush applied. Even when sprayed, it is recommended to back brush to increase penetration into the wood substrate and to improve color uniformity. Brushed films should be smooth and free of seeds and on vertical surfaces should show no sagging, color streaking, or excessive brush marks. Brush drag should not be excessive although some degree of drag may be desirable for adequate film thickness applications. Siding finishes are tested on vertical surfaces and floor or deck coatings on horizontal surfaces, although evaluation of the later on vertical surfaces may be included when appropriate. The referenced method covers a means for the determination of the brushing properties of a coating. Even though the test is subjective, someone experienced in the art can produce quite consistent results, particularly in the evaluation of drag qualities. Determine the brushing properties in accordance with Method 2141 of U. S. Federal Test Method Standard No. 141. Brush drag for latex paints Test Method D4958 can be performed.
- 8.1.2 Spray Application—Architectural coatings are sometimes applied by spray. Both air and airless spray are used on commercial work. Determine the spray application properties in accordance with Method 2131 of Federal Test Method Standard No. 141. Manual application is very subjective and should be performed only by an individual skilled in the art of using spray equipment.

- 8.2 *Touch-Up Uniformity*—After a stain has dried, areas where less material was applied sometimes become noticeable. If the stain has suitable touch-up properties, additional material can be applied to these areas only, instead of refinishing the complete surface. The color, gloss, and leveling of the touched-up areas and the previously coated area should be uniform. Differences in these properties are often caused by short wet-edge time, poor leveling on recoat, and pigment orientation or flotation during and after application. Determine touch-up properties in accordance with Test Method D3928.
- 8.2.1 Lap Sheen Uniformity—On large surfaces where a coating must be applied in sections, an area of application may extend over an adjacent area, where coating was applied previously. Sheen and color variations may exist in these areas due to a heavier application of the coating. Similar to touch-up uniformity, these areas should be uniform in gloss and leveling so as not to adversely affect the overall appearance of the surface. Determine lap sheen uniformity in accordance with Test Method D3928. Variations in color, opacity, and sheen can be observed at intervals agreed upon. Customary intervals for lap uniformity observations include 10, 15, and 20 min.
- 8.3 Low-Temperature Coalescence—If a latex stain is applied at too low a temperature it will not form a coherent film. The referenced test method determines how well the latex particles fuse together or coalesce to form a continuous film at low temperatures. Determine low-temperature coalescence of a series of coatings or reformulations in accordance with Test Method D3793.
- 8.4 *Rheological Properties*—Rheology is measured to predict the properties of a coating when it is subjected to various external forces, such as brushing, rolling, or spraying. Measurements are made with various instruments, such as Shell or Ford cups, Brookfield or Stormer viscometers. The data taken are used to infer properties such as resistance to sag, flow, leveling, or brush drag.
- 8.4.1 Consistency (Low-Shear Viscosity)—Consistency is important, relating to application and flow, sag, and leveling and should fall within a stated range for satisfactory reproduction of a specific formula. Semitransparent stains are typically thinner and not measurable on a Stormer viscometer. Typically they are measured using efflux cups such as Shell or Ford. Opaque stains are often measured by Stormer or Brookfield viscometers. In the referenced method, consistency is defined as the load in grams to produce a specified rate of shear. The load value is frequently converted to Krebs units (KU) and the Stormer Consistency reported on that basis. Two stains of the same consistency may have quite different rheological properties during application. Determine the consistency in accordance with Test Method D562 or D4212.
- 8.4.2 Rheological Properties of Non-Newtonian Materials—Rheological properties are related to application and flow characteristics of the liquid coating. The referenced methods cover the determination of rheological properties and are particularly suited for coatings that display thixotropic characteristics. They actually measure viscosity under different shear rates. In Test Method D4287 the rate is similar to that occurring during brush application so that the measured viscosity is related to brush drag, spreading rate and film build. Determine rheological properties in accordance with Test Methods D2196 or D4287, or both.
- 8.4.3 Sag Resistance—Some coatings sag and form curtains before the film sets. Measure sag resistance in accordance with Test Method D4400. This test is valid for non-penetrating opaque stains. Stains that penetrate the wood can not be measured by this method.
- 8.4.4 Leveling Properties—Leveling is an important property when smooth, uniform surfaces are to be produced, as it affects hiding and appearance. The referenced method covers the relative leveling characteristics of liquid coatings. Determine leveling in accordance with Test Method D4062. This test is valid for non-penetrating opaque stains. Stains that penetrate the wood can not be measured by this method.
- 8.5 *Drying Properties*—The drying time of a coating is important in determining when a freshly stained surface may be put back in use or re-coated. Slow drying may result in dirt or insect pickup resulting in a poor appearance or, rain or dew may cause a nonuniform appearance. The drying time of a coating is determined by its composition and by atmospheric conditions during drying. Also, some coating formulations dry more slowly with aging. Any of several methods may be used to determine the various stages of film formation or curing. Determine appropriate drying time(s) in accordance with Test Methods D1640.

## 9. Appearance of Dry Film

- 9.1 Color Differences by Visual Comparison—Visual comparison of colors is fast and often acceptable although numerical values are not obtained. The referenced method covers the spectral and geometric characteristics of light source, illuminating and viewing conditions, sizes of specimens, and general procedures to be used in the visual evaluation of color differences of opaque materials relative to their standards. Determine color difference in accordance with Practice D1729.
- 9.2 Color Differences Using Instrumental Measurements—The difference in color between a product and its standard, or reference color, can be measured by instrument. Generally the tolerance is agreed upon by the purchaser and seller and may also be required if a product specification is involved. Color measuring instruments provide numerical values that can be compared to subsequent measurements. The referenced method covers the calculation of instrumental determinations of small color differences observable in daylight illumination between non fluorescent, non metameric, opaque surfaces such as coated specimens. If metamerism is suspected, visual evaluation (9.1) should be used to verify the results. Calculate in accordance with Practice  $\Theta$  2244D2244 the color differences that have been measured instrumentally.

Note 4—For all instrumental evaluations performed in association with exposure tests, when periodic exposures are carried out on the same specimen,