This document is not an ASTM standard and is intended only to provide the user of an ASTM standard an indication of what changes have been made to the previous version. Because it may not be technically possible to adequately depict all changes accurately, ASTM recommends that users consult prior editions as appropriate. In all cases only the current version of the standard as published by ASTM is to be considered the official document.

Designation: A568/A568M - 13a^{£1} A568/A568M - 14

Standard Specification for Steel, Sheet, Carbon, Structural, and High-Strength, Low-Alloy, Hot-Rolled and Cold-Rolled, General Requirements for¹

This standard is issued under the fixed designation A568/A568M; the number immediately following the designation indicates the year of original adoption or, in the case of revision, the year of last revision. A number in parentheses indicates the year of last reapproval. A superscript epsilon (ε) indicates an editorial change since the last revision or reapproval.

This standard has been approved for use by agencies of the U.S. Department of Defense.

 e^1 NOTE—Table X2.3 was editorially updated in October 2013.

1. Scope*

1.1 This specification covers the general requirements for steel sheet in coils and cut lengths. It applies to the following specifications that describe carbon steel, structural steel, and high-strength, low-alloy steel (HSLA) furnished as hot-rolled sheet and cold-rolled sheet: Specifications A414/A414M, A424, A606, A659/A659M, A794, A1008/A1008M, A1011/A1011M, and A1039/A1039M.

1.2 This specification is not applicable to hot-rolled heavy-thickness carbon sheet coils (Specification A635/A635M).

1.3 In case of any conflict in requirements, the requirements of the individual material specification shall prevail over those of this general specification.

1.4 For the purposes of determining conformance with this and the appropriate product specification referenced in 1.1, values shall be rounded to the nearest unit in the right hand place of figures used in expressing the limiting values in accordance with the rounding method of Practice E29.

1.5 Annex A1 lists permissible variations in dimensions and mass (see Note 1) in SI [metric] units. The values listed are not exact conversions of the values listed in the inch-pound tables, but instead are rounded or rationalized values. Conformance to Annex A1 is mandatory when the "M" specification is used.

NOTE 1—The term weight is used when inch-pound units are the standard. However, under SI the preferred term is mass.

1.6 The values stated in either SI units or inch-pound units are to be regarded separately as standard. The values stated in each system may not be exact equivalents; therefore, each system shall be used independently of the other. Combining values from the two systems may result in non-conformance with the standard.

1.7 This specification and the applicable material specifications are expressed in both inch-pound units and SI units. However, unless the order specifies the applicable "M" specification designation (SI units), the material shall be furnished to inch-pound units.

2. Referenced Documents

2.1 ASTM Standards:²

A370 Test Methods and Definitions for Mechanical Testing of Steel Products

A414/A414M Specification for Steel, Sheet, Carbon, and High-Strength, Low-Alloy for Pressure Vessels

A424 Specification for Steel, Sheet, for Porcelain Enameling

A606 Specification for Steel, Sheet and Strip, High-Strength, Low-Alloy, Hot-Rolled and Cold-Rolled, with Improved Atmospheric Corrosion Resistance

*A Summary of Changes section appears at the end of this standard

Copyright © ASTM International, 100 Barr Harbor Drive, PO Box C700, West Conshohocken, PA 19428-2959. United States

¹ This specification is under the jurisdiction of ASTM Committee A01 on Steel, Stainless Steel and Related Alloys and is the direct responsibility of Subcommittee A01.19 on Steel Sheet and Strip.

Current edition approved Oct. 1, 2013Oct. 1, 2014. Published October 2013October 2014. Originally approved in 1966. Last previous edition approved in 2013 as A568/A568M – 13a DOI: 10.1520/A0568_A0568M-13a^{e1}. DOI: 10.1520/A0568_A0568M-14.

² For referenced ASTM standards, visit the ASTM website, www.astm.org, or contact ASTM Customer Service at service@astm.org. For Annual Book of ASTM Standards volume information, refer to the standard's Document Summary page on the ASTM website.

4 A568/A568M - 14

A635/A635M Specification for Steel, Sheet and Strip, Heavy-Thickness Coils, Hot-Rolled, Alloy, Carbon, Structural, High-Strength Low-Alloy, and High-Strength Low-Alloy with Improved Formability, General Requirements for

A659/A659M Specification for Commercial Steel (CS), Sheet and Strip, Carbon (0.16 Maximum to 0.25 Maximum Percent), Hot-Rolled

A700 Practices for Packaging, Marking, and Loading Methods for Steel Products for Shipment (Withdrawn 2014)³

A751 Test Methods, Practices, and Terminology for Chemical Analysis of Steel Products

A794 Specification for Commercial Steel (CS), Sheet, Carbon (0.16 % Maximum to 0.25 % Maximum), Cold-Rolled

A941 Terminology Relating to Steel, Stainless Steel, Related Alloys, and Ferroalloys

A1008/A1008M Specification for Steel, Sheet, Cold-Rolled, Carbon, Structural, High-Strength Low-Alloy, High-Strength Low-Alloy with Improved Formability, Solution Hardened, and Bake Hardenable

A1011/A1011M Specification for Steel, Sheet and Strip, Hot-Rolled, Carbon, Structural, High-Strength Low-Alloy, High-Strength Low-Alloy with Improved Formability, and Ultra-High Strength

A1030/A1030M Practice for Measuring Flatness Characteristics of Steel Sheet Products

A1039/A1039M Specification for Steel, Sheet, Hot Rolled, Carbon, Commercial, Structural, and High-Strength Low-Alloy, Produced by Twin-Roll Casting Process

E11 Specification for Woven Wire Test Sieve Cloth and Test Sieves

E29 Practice for Using Significant Digits in Test Data to Determine Conformance with Specifications

E59 Practice for Sampling Steel and Iron for Determination of Chemical Composition (Withdrawn 1996)³

E290 Test Methods for Bend Testing of Material for Ductility

2.2 Military Standards:⁴

MIL-STD-129 Marking for Shipment and Storage

2.3 Federal Standards:⁴

Fed. Std. No. 123 Marking for Shipments (Civil Agencies)

3. Terminology

3.1 Definitions of Terms Specific to This Standard: Standards

3.1.1 Steel Types:

3.1.2 *carbon steel*—<u>steel</u>, <u>n</u>—designation for steel when no minimum content is specified or required for aluminum, chromium, cobalt, columbium, molybdenum, nickel, titanium, tungsten, vanadium, zirconium, or any element added to obtain a desired alloying effect; when the specified minimum for copper does not exceed 0.40 %; or when the maximum content specified for any of the following elements does not exceed the percentages noted: manganese 1.65, silicon 0.60, or copper 0.60.

⁴ Available from Standardization Documents Order Desk, DODSSP, Bldg. 4, Section D, 700 Robbins Ave., Philadelphia, PA 19111-5098, http://www.dodssp.daps.mil.

3.1.2.1 Discussion-

In all carbon steels small quantities of certain residual elements unavoidably retained from raw materials are sometimes found which are not specified or required, such as copper, nickel, molybdenum, chromium, etc. and so forth. These elements are considered as incidental and are not normally determined or reported.

3.1.3 *high-strength, low-alloy <u>steel-steel, n</u>*-specific group of steels in which higher strength, and in some cases additional resistance to atmospheric corrosion or improved formability, are obtained by moderate amounts of one or more alloying elements.

3.1.4 *Product Types:*

3.1.5 *hot-rolled <u>sheet</u>*-<u>sheet</u>, <u>n</u>-manufactured by hot rolling slabs in a continuous mill to the required thickness and can be supplied in coils or cut lengths as specified.

(1) Hot-rolled carbon steel sheet is commonly classified by size as follows:

	Coils and Cut Len	gths
Width, in.		Thickness, in.
All Widths ^A		0.027 to 0.230, excl

^A Hot-rolled sheet in coils and cut lengths less than 12 in. in width must have cut edges. Hot-rolled material with mill edges 12 in. and less in width is considered hot-rolled strip.

Width, mm	Thickness, mm
All Widths ^A	0.7 to 6.0, excl

^A Hot-rolled sheet in coils and cut lengths less than 300 mm. in width must have cut edges. Hot-rolled material with mill edges 300 mm and less in width is considered hot-rolled strip.

(2) Hot-rolled high-strength low-alloy steel sheet is commonly classified by size as follows:

³ The last approved version of this historical standard is referenced on www.astm.org.

49 A568/A568M - 14

Coils and Cut Lengths

Width, in.	Thickness, in.
All Widths ^A	0.031 to 0.230, excl

^A Hot-rolled sheet in coils and cut lengths less than 12 in. in width must have cut edges. Hot-rolled material with mill edges 12 in. and less in width is considered hot-rolled strip.

Coils and Cut Lengths Width, in. All Widths⁴

Thickness, mm 0.8 to 6.0, excl

^A Hot-rolled sheet in coils and cut lengths less than 300 mm in width must have cut edges. Hot-rolled material with mill edges 300 mm and less in width is considered hot-rolled strip.

Note 2—The changes in width limits with the publication of A568/A568M – 06a result in a change in tensile testing direction for material from 0.180 in. [4.5 mm] to 0.230 in. exclusive [6.0 mm exclusive] over $\frac{48 \text{ in. } 48 \text{ in. } [1200 \text{ mm}]}{1200 \text{ mm}}$ wide. Material formerly tested in the transverse direction will be tested in the longitudinal direction. This is expected to result in some changes in reported properties. The purchaser is advised to discuss this change with the supplier.

3.1.6 *cold-rolled <u>sheet</u>*<u>sheet</u>, <u>n</u>manufactured from hot-rolled descaled coils by cold reducing to the desired thickness, generally followed by annealing to recrystallize the grain structure. If the sheet is not annealed after cold reduction it is known as full hard with a hardness of 84 HRB minimum and can be used for certain applications where ductility and flatness are not required.

(1) Cold-rolled carbon sheet is commonly classified by size as follows:

Width, in.	Thickness, in.
All Widths ^{<i>A,B</i>}	Through 0.142
Width, mm	Thickness, mm
All Widths ^{<i>A,B</i>}	Through 4.0

^A Cold-rolled sheet coils and cut lengths, slit from wider coils with cut edge (only) and in thicknesses through 0.142 in. [4.0 mm] carbon 0.25 % maximum by cast analysis. ^B When no special edge or finish (other than matte, commercial bright, or luster finish) or single strand rolling of widths, or both under 24 in. [600 mm] is not specified or required.

(2) Cold-rolled high-strength low-alloy sheet is commonly classified by size as follows:

Width, in.	Thickness, in.
Through 12 ^A	0.019 through 0.082
Over 12 B	0.020 and over
Width, mm	Thickness, mm
To 300, incl ^A Over 300 ^B	0.5 to 2.0, incl
Over 300 ^B	0.5 and Over

^A Cold-rolled sheet coils and cut lengths, slit from wider coils with cut edge (only) and in thicknesses 0.019 in. [0.5 mm] through 0.082 in. [2.0 mm] carbon 0.25 % maximum by cast analysis.

^BWhen no special edge or finish (other than matte, commercial bright, or luster finish) or single strand rolling of widths, or both under 24 in. [600 mm] is not specified or required.

3.1.6.1 Discussion-

Steel products are available in various thickness, width, and length combinations depending upon equipment and processing capabilities of various manufacturers and processors. Historic limitations of a product based upon dimensions (thickness, width, and length) do not take into account current production and processing capabilities. To qualify any product for a particular product specification requires all appropriate and necessary tests be performed and that the results meet the limits prescribed in that product specification. If the necessary tests required by a product specification cannot be conducted, the product cannot be qualified to that specification. This general requirements specification contains permitted variations for the commonly available sizes. Permitted variations for other sizes are subject to agreement between the customer and the manufacturer or processor, whichever is applicable.

3.1.7 *retests*, n—additional test, or tests, made from the original material when the original test did not meet the appropriate acceptance criteria required by a product specification and the failure was mechanical in natures as described in Section 11.

3.1.8 *resample*, n—additional test or tests made when the test on the original sample did not meet the appropriate acceptance criteria required by the product specification, but possibly requiring that the material in question have an appropriate amount discarded prior to securing the new sample or samples.

3.1.9 *steel manufacturer, n*—the organization that directly controls or is responsible for the melting and refining of steel and the conversion of that steel into semifinished steel products known as slabs either through continuous casting, conventional or compact methods, or ingot casting and subsequent conversion of the ingots to slabs, and for one or more additional operations such as testing, marking, loading for shipment, and certification.



3.1.10 *coil processor*—*processor*, *n*—the organization that directly controls or is responsible for operations involved in processing the coil such as leveling, cutting to length, testing, inspection, blanking, slitting, pickling, cold rolling (cold reduction), heat treating, temper rolling, coating, packaging, marking, loading for shipment, and certification.

3.1.10.1 Discussion-

The processing operations need not be controlled by the organization that hot rolls the slab into a coil. If only one organization controls or is responsible for (or both) the hot rolling and processing operations, that organization is termed the manufacturer. If more than one organization controls or is responsible for (or both) hot rolling and processing operations, the organization controls and is responsible for the hot rolling is termed the hot roll manufacturer and the organization or organizations controlling and responsible for the processing operations is/are termed the processor or processors. Likewise, one organization responsible for the conversion of the hot roll coil and another the manufacturer of the cold roll coil. In such case, the organization responsible for the conversion of the hot roll coil to a cold roll coil and other processing operations will also be termed the cold roll manufacturer and organizations performing additional processing operations to the cold roll coil will be termed the coil processor or coil processors.

3.1.11 *hot roll manufacturer, n*—the organization that directly controls or is responsible for the conversion of steel slabs, by hot rolling into coils, and for one or more additional operations such as leveling, cutting to length, testing, inspection, blanking, slitting, pickling, cold rolling, heat treating, coating, packaging, marking, loading for shipment, and certification.

3.1.12 *cold roll manufacturer*, *n*—the organization that directly controls or is responsible for the conversion of hot roll coils into cold roll coils, and for one or more additional operations such as pickling, annealing, temper rolling, slitting, cutting to length, testing, inspection, blanking, coating, packaging, marking, loading for shipment, and certification.

3.2 Refer to Terminology A941 for additional definitions of terms used in this standard.

4. Materials and Manufacture

4.1 Unless otherwise specified, hot-rolled material shall be furnished hot-rolled, not annealed, not pickled.

4.2 Coil breaks, stretcher strains, and fluting can occur during the user's processing of hot-rolled or hot-rolled pickled sheet. When any of these features are detrimental to the application, the manufacturer shall be notified at time of ordering in order to properly process the sheet.

4.3 Cold-rolled carbon steel sheet is available as discussed in 10.2, 10.3, and in Table 1.

4.4 Unless specified as a full-hard product, cold-rolled sheet is annealed after being cold reduced to thickness. The annealed, cold-rolled sheet can be used as annealed last (dead soft) for unexposed end-use applications. When cold-rolled sheet is used for unexposed applications and coil breaks are a hazard in uncoiling, it may be necessary to further process the material. In this case the manufacturer should be consulted. After annealing, cold-rolled sheet is generally given a light skin pass to impart shape or may be given a heavier skin pass or temper pass to prevent the phenomenon known as stretcher straining or fluting, when formed. Temper passing also provides a required surface texture.

4.5 Temper Rolling:

4.5.1 Unless otherwise specified, cold-rolled sheet for exposed applications shall be temper rolled and is usually specified and furnished in the strain free condition as shipped. See shipped (see Appendix X1, Effect of Aging of Cold-Rolled Carbon Steel Sheet on Drawing and Forming.).

4.5.2 Cold-rolled sheet for unexposed applications may be specified and furnished "annealed last" or "temper rolled." "Annealed last" is normally produced without temper rolling but may be lightly temper rolled during oiling or rewinding. Unexposed temper-rolled material may be specified strain-free or nonfluting. Where specific hardness range or limit or a specified surface texture is required, the application is considered as exposed.

NOTE 3—Skin-passed sheet is subject to an aging phenomenon (see Appendix X1). Unless special killed (nonaging) steel is specified, it is to the user's interest to fabricate the sheet as soon as possible, for optimum performance.

5. Chemical Composition

5.1 Limits:

5.1.1 The chemical composition shall be in accordance with the applicable product specification. However, if other compositions are required for carbon steel, they shall be prepared in accordance with Appendix X2.

5.1.2 Where the material is used for fabrication by welding, care must be exercised in selection of chemical composition or mechanical properties to assure compatibility with the welding process and its effect on altering the properties.

5.2 Cast or Heat Analysis:

5.2.1 An analysis of each cast or heat of steel shall be made by the steel manufacturer to determine the percentage of elements specified or restricted by the applicable specification.



TABLE 1 Cold-Rolled Sheet Steel Class Comparison

	TABLE 1 Cold-Rolled Sheet Steel Class Cor	nparison
	Exposed	Unexposed
Major imperfections:		
Cut lengths	Mill rejects	Mill rejects
Coils	Purchaser accepts within the manufacturer's published	Purchaser accepts within the manufacturer's published
Cons	standards (policy)	standards (policy)
Minor imperfections:		
- Cut lengths	Mill rejections repetitive imperfections. May contain	Purchaser accepts all minor imperfections
Outlengins	random imperfections which the purchaser accepts within the manufacturer's published standards (policy)	
	Purchaser accepts within the manufacturer's published standards (policy)	Purchaser accepts all minor imperfections
Finish	Matte unless otherwise specified	Purchaser accepts all finishes
Special oils	May be specified	May not be specified
Thickness, width and length tolerance:		
	Will be met	Will be met
-Restricted	May be specified	May not be specified
Flatness tolerance:	May be specified	May not be speemed
	Will be met	Will be met (temper rolled) Not guaranteed normally
Glandara	Win De filet	within twice standard (annealed last)
Restricted Squareness	May be specified	May not be specified
	Way be specified Purchaser accepts within the manufacturer's published	Purchaser accepts all
Coil wraps	Furchaser accepts within the manufacturer's published standards (policy)	Furchaser accepts all
Coil wolde	(1))	Durchaser accents within the manufacturer's published
Coil welds	Purchaser accepts within the manufacturer's published	Purchaser accepts within the manufacturer's published
Outside increasting	standards (policy)	standards (policy)
Outside inspection	May be specified	May not be specified
Special testing	May be specified	May not be specified
	TABLE 1 Cold-Rolled Sheet Steel Class Cor	mparison
	Exposed	Unexposed
	i Jah Standard	
Major imperfections:		
Cut lengths	Mill rejects	Mill rejects
	Purchaser accepts within the manufacturer's published	Purchaser accepts within the manufacturer's published
Coils	standards (policy)	standards (policy)
	standards (policy)	standards (policy)
Minor imperfections:		
Cut lengths	Mill rejections repetitive imperfections. May contain	Purchaser accepts all minor imperfections
	random imperfections which the purchaser accepts within	Furchaser accepts all minor imperfections
	the manufacturer's published standards (policy)	
Coils	Purchaser accepts within the manufacturer's published	Purchaser accepts all minor imperfections
	standards (policy) 6/A368M-14	
https://standards.iteh.ai/c	atalog/standa Matte unless otherwise specified	Purchaser accepts all finishes
Special oils	May be specified	May not be specified
Thickness, width and length		
tolerance:		
_Standard	Will be met	Will be met
Restricted	May be specified	May not be specified
Flatness tolerance:		
Standard	Will be met	Will be met (temper rolled) Not guaranteed-normally
		within twice standard (annealed last)
		<i>L</i>
Restricted squareness	May be specified	May not be specified
Osil		Dunchasan 1 1
Coil wraps	Purchaser accepts within the manufacturer's published	Purchaser accepts all
	standards (policy)	
	_	
Coil welds	Purchaser accepts within the manufacturer's published	Purchaser accepts within the manufacturer's published
	standards (policy)	standards (policy)
Outside inspection	May be specified	May not be specified
Special testing	May be specified	May not be specified
opoolar tooting	may be specified	may not be specified

5.2.2 When requested, cast or heat analysis for elements listed or required shall be reported to the purchaser or to his representative. The steel manufacturer, or the hot roll manufacturer, cold roll manufacturer, or processor, if different from the steel manufacturer, is responsible for providing this information to the purchaser or his representative as requested.

出於 A568/A568M – 14

5.3 Product, Check, or Verification Analysis:

5.3.1 Non-killed steels such as capped or rimmed steels are not technologically suited to product analysis due to the nonuniform character of their chemical composition and composition; therefore, the tolerances in Table 2 do not apply. Product analysis is appropriate on these types of steel only when misapplication is apparent or for copper when copper steel is specified.

5.3.2 For steels other than non-killed (capped or rimmed), product analysis may be made by the purchaser. The chemical analysis shall not vary from the limits specified by more than the amounts in Table 2. The several determinations of any element in a cast shall not vary both above and below the specified range.

5.4 Sampling for Product Analysis:

5.4.1 To indicate adequately the representative composition of a cast by product analysis, it is general practice to select samples to represent the steel, as fairly as possible, from a minimum number of pieces as follows: 3 pieces for lots up to 15 tons incl, and 6 pieces for lots over 15 tons (see Practice E59).

5.4.2 When the steel is subject to tension test requirements, samples for product analysis may be taken either by drilling entirely through the used tension test specimens themselves, or as covered in 5.4.3.

5.4.3 When the steel is not subject to tension test requirements, the samples for analysis must be taken by milling or drilling entirely through the sheet in a sufficient number of places so that the samples are representative of the entire sheet or strip. The sampling may be facilitated by folding the sheet both ways, so that several samples may be taken at one drilling. Steel subjected to certain heating operations by the purchaser may not give chemical analysis results that properly represent its original composition. Therefore, users must analyze chips taken from the steel in the condition in which it is received from the steel manufacturer.

5.5 Specimen Preparation—Drillings or chips must be taken without the application of water, oil, or other lubricant, and must be free of scale, grease, dirt, or other foreign substances. They must not be overheated during cutting to the extent of causing decarburization. Chips must be well mixed and those too coarse to pass a No. 10 sieve or too fine to remain on a No. 30 No. 30 sieve are not suitable for proper analysis. Sieve size numbers are in accordance with Specification E11.

5.6 Test Methods—In case a referee analysis is required and agreed upon to resolve a dispute concerning the results of a chemical analysis, the procedure of performing the referee analysis must be in accordance with the latest issue of Test Methods, Practices, and Terminology A751, unless otherwise agreed upon between the manufacturer and the purchaser.

6. Mechanical Properties

6.1 The mechanical property requirements, number of specimens, and test locations, and specimen orientation shall be in accordance with the applicable product specification.

	s/sist/8b61b749-04	1f-4dbe Tole	ance 181 fab3(
Element	Limit, or Maximum of	Under	Over
Liomont	Specified Element, %	Minimum	Maximum
		Limit	Limit
Carbon	to 0.15 incl	0.02	0.03
Gaibon	over 0.15 to 0.40 incl	0.02	0.04
	over 0.40 to 0.80 incl	0.03	0.05
	over 0.80	0.03	0.06
Manganese	to 0.60 incl	0.03	0.03
0	over 0.60 to 1.15 incl	0.04	0.04
	over 1.15 to 1.65 incl	0.05	0.05
Phosphorus		A	0.01
Sulfur		A	0.01
Silicon	to 0.30 incl	0.02	0.03
	over 0.30 to 0.60 incl	0.05	0.05
Copper		0.02	^A
Nickel	to 1.00 incl	^A	0.03
Chromium	to 0.90 incl	^A	0.04
Molybdenum	to 0.20 incl	^A	0.01
Vanadium	to 0.10 incl	0.01 ^{<i>B</i>}	0.01 ^{<i>B</i>}
Columbium (Niobium)	to 0.10 incl	0.01 ^{<i>B</i>}	0.01 ^{<i>B</i>}
Titanium	to 0.15 incl	0.01 ^A	0.01 ^{<i>B</i>}
Aluminum	to 0.10 incl	0.03 ^C	^A
Nitrogen	to 0.030 incl	0.005	0.005

TABLE 2 Tolerances for Product Analysis

^A Where an ellipsis (...) appears in the table, the requirements have not been defined.

^B If the minimum of the range is 0.01 %, the under tolerance is 0.005 %.

 C If the minimum of the range is 0.01 %, the under tolerance is 0.005 % and if the minimum of the range is 0.02 %, the under tolerance is 0.01 %.



6.2 Unless otherwise specified in the applicable product specification, test specimens must be prepared in accordance with Test Methods and Definitions A370.

6.3 Mechanical tests shall be conducted in accordance with Test Methods and Definitions A370.

6.4 Bend tests where required shall be conducted in compliance with Test Method Methods E290.

6.5 To determine conformance with the product specification, a calculated value should be rounded to the nearest 1 ksi tensile strength and yield point or yield strength, and to the nearest unit in the right hand place of figures used in expressing the limiting value for other values in accordance with the rounding off method given in Practice E29.

6.6 Structural sheet steels are commonly fabricated by cold bending. There are many interrelated factors that affect the ability of a given steel to cold form over a given radius under shop conditions. These factors include thickness, strength level, degree of restraint, relationship to rolling direction, chemistry, and microstructure. Each of the appropriate product specifications lists in the appendix the suggested minimum inside radius for cold bending. These radii should be used as minima for 90° bends. They presuppose "hard way" bending (bend axis parallel to rolling direction) and reasonably good shop forming practices. Where possible, the use of larger radii or "easy way" bends are recommended for improved performance.

6.7 Fabricators should be aware that cracks may initiate upon bending a sheared or burned edge. This is not considered to be a fault of the steel but is rather a function of the induced cold-work or heat-affected zone.

7. General Requirements for Delivery

7.1 The products covered by this specification are produced to inch-pound or metric decimal thickness only and the appropriate thickness tolerances apply.

7.2 Steel may be produced as ingot-cast or strand-cast. When different grades of strand-cast steel are sequentially cast, identification and separation of the transition material is required.

8. Dimensions, Tolerances, and Allowances

8.1 Dimensions, tolerances, and allowances applicable to products covered by this specification are contained in Tables 3-20 [Annex A1, Tables A1.1-A1.17]. The appropriate tolerance tables shall be identified in each individual specification.

8.2 The appropriate thickness tolerance tables for measurements taken ³/₈ in. [10 mm] from the edge are found in Section S1 of the Supplementary Requirements in this specification. See the appropriate product specification for instructions on how to specify.

8.3 Flatness Tolerances:

8.3.1 Standard flatness tolerances are contained in Table 13 Tables 13 and 14 and Table 14 for hot-rolled sheet and Table 20 for cold-rolled sheet.

8.3.2 Measurement techniques for flatness characteristics are described in Practice A1030/A1030M.stm-a568-a568m-14

8.3.3 Two alternative methods for flatness determination are the use of I-units and percent steepness. A description of these two alternative methods is contained in Practice A1030/A1030M, as well as Appendix X5.

8.3.3.1 The use of I-units or percent steepness as a flatness standard is subject to negotiation between the purchaser and the producer.

8.3.3.2 Measurement techniques for I-units and I-units, percent steepness, and rejection limits are subject to negotiation between the purchaser and the producer.

TABLE	TABLE 3 List of Tables for Dimensions, Tolerances, and Allowances				
	Carbon ^A and Hig	h-Strength Low-Alloy Steel			
Dimensions		Ta	able No.		
	Hot-Rolled She	et	Cold-Rolled	Sheet	
	Inch-Pound	SI Units	Inch-Pound	SI Units	
	Units		Units		
Camber tolerances	10	A1.7	10, 19	A1.7, A1.16	
Diameter tolerances of sheared circles	9	A1.6	9	A1.6	
Flatness tolerances	13, 14	A1.10, A1.11	20	A1.17	
Length tolerances	8	A1.5	16, 17	A1.13, A1.14	
Out-of-square tolerances	11	A1.8	11	A1.8	
Restricted Squareness tolerances	12	A1.9	12	A1.9	
Restricted squareness tolerances	<u>12</u>	A1.9	<u>12</u>	A1.9	
Thickness tolerances	4, 5, S1.1, S1.2	A1.1, A1.2, S1.4, S1.5	15, S1.3	A1.12, S1.6	
Width tolerances of cut edge	7	A1.4	7, 18	A1.4, A1.15	
Width tolerances of mill edge	6	A1.3			

^A Tolerances for hot-rolled carbon sheet steel with 0.25 % maximum carbon, cast or heat analysis.



TABLE 4 Thickness Tolerances for Hot-Rolled Sheet (Carbon and Structural Steel Only)—5%-in. (Cut Edge) and 1-in. (Mill Edge) Minimum Edge Distance (Coils and Cut Lengths, Including Pickled)

NOTE 1—Thickness is measured at any point across the width not less than $\frac{5}{8}$ in. from a cut edge and not less than 1 in. from a mill edge. This table does not apply to the uncropped ends of mill edge coils.

NOTE 2—Micrometers used for measurement of thickness shall be constructed with anvils and spindles having minimum diameters of 0.188 in. [4.80 mm]. 0.188 in. [4.80 mm]. The tip of the spindle shall be flat, and the tip of the anvil shall be flat or rounded with a minimum radius of curvature of 0.10 in. [2.55 mm]. Micrometers with pointed tips are not suitable for thickness measurements.

Note 3—The thickness of material <2 in. wide shall be measured at mid-width.

			Specified Ordere	d Thickness, in. ^A		
- Specified Width, in.	0.027 to 0.051, incl	Over 0.051 to 0.057, incl	Over 0.057 to 0.071, incl	Over 0.071 to 0.098, incl	Over 0.098 to 0.180, excl	0.180 to 0.230, excl
-		Th	ickness Tolerances Ove	r, in., No Tolerance Und	er ^B	
To 20 incl	0.008	0.008	0.009	0.009	0.010	0.010
Over 20 to 40, incl	0.008	0.008	0.009	0.010	0.010	0.012
Over 40 to 48, incl	0.008	0.009	0.009	0.010	0.012	0.014
Over 48 to 60, incl	^c	0.009	0.010	0.010	0.012	0.015
Over 60 to 72, incl	^c	0.010	0.010	0.012	0.012	0.016
Over 72	^c	^c	^c	0.012	0.012	0.018

^A The specified thickness range captions apply independent of whether the ordered thickness is stated as a nominal or minimum.

^B The tolerances provided in the table are based on minimum thickness (tolerance over, no tolerance under). For nominal thickness, the tolerance is divided equally over and under.

^C Where an ellipsis (. . .) appears in the table, the requirements have not been defined.

TABLE 5 Thickness Tolerances for Hot-Rolled Sheet (High-Strength, Low-Alloy Steel)—%-in. (Cut Edge) and 1-in. (Mill Edge) Minimum Edge Distance (Coils and Cut Lengths, Including Pickled)

NOTE 1—Thickness is measured at any point across the width not less than $\frac{5}{8}$ in. from a cut edge and not less than 1 in. from a mill edge. This table does not apply to the uncropped ends of mill edge coils.

NOTE 2—Micrometers used for measurement of thickness shall be constructed with anvils and spindles having minimum diameters of 0.188 in. [4.80 mm]. 0.188 in. [4.80 mm]. The tip of the spindle shall be flat, and the tip of the anvil shall be flat or rounded with a minimum radius of curvature of 0.10 in. [2.55 mm]. Micrometers with pointed tips are not suitable for thickness measurements.

NOTE 3—The thickness of ma	aterial <2 in, wide shall b	be measured at mid-width.	

			Specifie	ed Ordered Thickness	s, in. ^A		
Specified Width, in.	0.031 to 0.051, incl	Over 0.051 to 0.059, incl	Over 0.059 to 0.070, incl	Over 0.070 to 0.082,	Over 0.082 to 0.098, incl	Over 0.098 to 0.180, excl	0.180 to 0.230, excl
https://standar	ds.iteh.ai/catal	og/standards/s	Thickness Tolerand	es All Over, in., No T	olerance Under ^B	33/astm-a568	3-a568m-14
To 15, incl	0.008	0.009	0.009	0.009	0.009	0.010	0.010
Over 15 to 20, incl	0.008	0.009	0.010	0.010	0.010	0.012	0.012
Over 20 to 32, incl	0.009	0.009	0.010	0.010	0.010	0.012	0.014
Over 32 to 40, incl	0.009	0.009	0.010	0.010	0.012	0.012	0.014
Over 40 to 48, incl	0.009	0.010	0.010	0.010	0.012	0.015	0.015
Over 48 to 60, incl	^C	0.010	0.010	0.010	0.012	0.015	0.015
Over 60 to 72, incl	^C	<i>c</i>	0.012	0.012	0.014	0.016	0.016
Over 72 to 80, incl	^C	^c	^c	0.012	0.014	0.018	0.018
Over 80	^C	^c	^c	<i>c</i>	0.015	0.018	0.018 ^C

^A The specified thickness range captions apply independent of whether the ordered thickness is stated as a nominal or minimum.

^B The tolerances provided in the table are based on minimum thickness (tolerance over, no tolerance under). For nominal thickness, the tolerance is divided equally over and under.

^C Where an ellipsis (. . .) appears in the table, the requirements have not been defined.

9. Finish and Condition

9.1 Hot-rolled sheet has a surface with an oxide or scale resulting from the hot-rolling operation. The oxide or scale can be removed by pickling or blast cleaning when required for press-work operations or welding. Hot-rolled and hot-rolled descaled sheet is not generally used for exposed parts where surface is of prime importance.

9.1.1 Hot-rolled sheet can be supplied with mill edges or cut edges as specified. Mill edges are the natural edges resulting from the hot-rolling operation. They do not conform to any particular contour. They may also contain some edge imperfections, the more common types of which are cracked edges, thin edges (feather), and damaged edges due to handling or processing and which should not extend in beyond the ordered width. These edge conditions are detrimental where joining of the mill edges by welding is practiced. When the purchaser intends to shear or to blank, a sufficient width allowance should be made when purchasing to ensure obtaining the desired contour and size of the pattern sheet. The manufacturer may be consulted for guidance. Cut edges are the normal edges which result from the shearing, slitting, or trimming of mill-edge sheet.

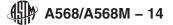


TABLE 6 Width Tolerances^A of Hot-Rolled Mill Edge Sheet (All

Designations) (Coils and Cut Lengths, Including Pickled)

Carl	oon	
Specified Width, in.	Tolerances Over Specified Width, in. No Tolerance Under	
Over 12 to 14 incl	7/16	
Over 14 to 17 incl	1/2	
Over 17 to 19 incl	9⁄16	
Over 19 to 21 incl	5/8	
Over 21 to 24 incl	11/16	
Over 24 to 26 incl	13/16	
Over 26 to 30 incl	15/16	
Over 30 to 50 incl	11/8	
Over 50 to 78 incl	1½	
Over 78	17⁄8	
High-Strengt	h Low-Alloy	
Over 12 to 14 incl	7/16	
Over 14 to 17 incl	1/2	
Over 17 to 19 incl	9⁄16	
Over 19 to 21 incl	5⁄8	
Over 21 to 24 incl	11/16	
Over 24 to 26 incl	13/16	
Over 26 to 28 incl	15/16	
Over 28 to 35 incl	11/8	
Over 35 to 50 incl	11/4	
Over 50 to 60 incl	11/2	
Over 60 to 65 incl	15% 1 ³ / ₄	
Over 70 to 80 incl	17⁄8	
Over 80	2	
10.1.1.1).	the uncropped ends of mill edge coils t Preview Hot-Rolled Cut Edge Sheet (All	
Widths) and Cold-Rolled Sheet (Only)—(All De (Not Resquared, Coils_(Coils_and	Widths Over 12 in. Only) — (All esignations) ^A	
g standards/sist/80010749-	Tolerances Over	
Specified Width in	Specified Width,	
Specified Width, in.	in. No Tolerance	
	Under	
20 indA		
20 inold	1/-	

To 30 incl ^A	1/8
Over 30 to 48 incl	3⁄16
Over 48 to 60 incl	1/4
Over 60 to 80 incl	5⁄16
Over 80	3/8

^A Cold Rolled widths 12 in. and less refer to Table 18.)

9.1.1.1 The ends of plain hot-rolled mill-edge coils are irregular in shape and are referred to as uncropped ends. Where such ends are not acceptable, the purchaser's order should so specify. Processed coils such as pickled or blast cleaned are supplied with square-cut ends.

9.2 Cold-rolled carbon sheet (exposed) is intended for those applications where surface appearance is of primary importance. This class will meet requirements for controlled surface texture, surface quality, and flatness. It is normally processed by the manufacturer to be free of stretcher strain and fluting. Subsequent user roller leveling immediately before fabrication will minimize strain resulting from aging.

9.2.1 Cold-rolled carbon sheet, when ordered for exposed applications, can be supplied in the following finishes:

9.2.1.1 Matte finish is a dull finish, without luster, produced by rolling on rolls that have been roughened by mechanical or chemical means to various degrees of surface texture depending upon application. With some surface preparation matte finish is suitable for decorative painting. It is not generally recommended for bright plating.

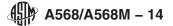


TABLE 8 Length Tolerances of Hot-Rolled Sheet (All Designations)

(Cut Lengths Not Resquared, Lengths, Including Pickled)

Specified Length, in.	Tolerances Over Specified Length, in. No Tolerance Under		
To 15 incl	1/8		
Over 15 to 30 incl	1/4		
Over 30 to 60 incl	1/2		
Over 60 to 120 incl	3/4		
Over 120 to 156 incl	1		
Over 156 to 192 incl	11⁄4		
Over 192 to 240 incl	11/2		
Over 240	1¾		

TABLE 9 Diameter Tolerances of Circles Sheared from Hot-Rolled (Including Pickled) and Cold-Rolled Sheet (Over 12 in. Width) (All Designations)

Constitut Thiskness A in		Tolerances Over Specified Diameter, in. (No Toler- ances Under)		
Specified Thickness, ^A in.	Under 30	Over 30 to 48 incl	Over 48	
0.044 to 0.057 incl Over 0.057 to 0.098 incl	1/16 3⁄32	1/8 5/32	³ ⁄16 7⁄32	
Over 0.098	19 m 1/8 9	3/16	1/4	

^A 0.071 in. minimum thickness for hot-rolled high-strength low-alloy steel sheet.

TABLE 10 Camber Tolerances^A for Hot-Rolled (Including Pickled) and Cold-Rolled Sheet (All Designations) (Cut Lengths, not Resquared)Lengths)

Note 1—Camber is the greatest deviation of a side edge from a straight line, the measurement being taken on the concave side with a straightedge.

Camber Toler-

Cut Length, ft			
log/standards/sist/8b61b	/49-0411-4dbe	-0320-18 tab36	
To 4 incl		1/8	
Over 4 to 6 incl		3/16	
Over 6 to 8 incl		1/4	
Over 8 to 10 incl		5/16	
Over 10 to 12 incl		3/8	
Over 12 to 14 incl		1/2	
Over 14 to 16 incl		5/8	
Over 16 to 18 incl		3/4	
Over 18 to 20 incl		7/8	
Over 20 to 30 incl		11/4	
Over 30 to 40 incl		11/2	
A The compart telerance for colle is 1 in in any 20 ft			

^A The camber tolerance for coils is 1 in. in any 20 ft.

9.2.1.2 Commercial bright finish is a relatively bright finish having a surface texture intermediate between that of matte and luster finish. With some surface preparation commercial bright finish is suitable for decorative painting or certain plating applications. If sheet is deformed in fabrication the surface may roughen to some degree and areas so affected will require surface preparation to restore surface texture to that of the undeformed areas.

9.2.1.3 Luster finish is a smooth bright finish produced by rolling on ground rolls and is suitable for decorative painting or plating with additional special surface preparation by the user. The luster may not be retained after fabrication; therefore, the formed parts will require surface preparation to make them suitable for bright plating.



TABLE 11 Out-of-Square Tolerances of Hot-Rolled Cut-Edge (Including Pickled) and Cold-Rolled Sheet (All Designations) (Cut Lengths Not Resquared)Lengths)

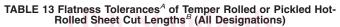
Out-of-square is the greatest deviation of an end edge from a straight line at right angle to a side and touching one corner. It is also obtained by measuring the difference between the diagonals of the cut length. The out-of-square deviation is one half of that difference. The tolerance for all thicknesses and all sizes is 1/16 in. of width or fraction thereof.

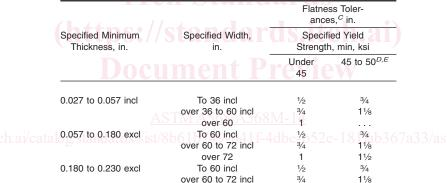
TABLE 12 Restricted Squareness Tolerances of Hot-Rolled (Including Pickled) and Cold-Rolled Sheet (All Designations) (Cut Lengths)

When cut lengths are specified resquared, the width and the length are not less than the dimensions specified. The individual tolerance for over-width, overlength, camber, or out of square should not exceed 1/16 in. up to and including 48 in. in width and up to and including 120 in. in length. For cut lengths wider or longer, the applicable tolerance is 1/8 in.

TABLE 12 Restricted Squareness Tolerances of Hot-Rolled (Including Pickled) and Cold-Rolled Sheet (All Designations) (Cut Lengths)

When cut lengths are specified restricted squareness, the width and the length are not less than the dimensions specified. The individual tolerance for overwidth, over-length, camber, or out-of-square should not exceed $\frac{1}{16}$ in. up to and including 48 in. in width and up to and including 120 in. in length. For cut lengths wider or longer, the applicable tolerance is $\frac{1}{16}$ in.





^A The above table also applies to lengths cut from coils by the consumer when adequate flattening operations are performed.

1

11/2

^B Application of this table to product in coil form is not appropriate unless the coil

over 72

has been rolled out and adequately flattened with all coil set removed.

^C Maximum deviation from a horizontal flat surface.

^D Tolerances for steels with specified minimum yield strength in excess of 50 ksi are subject to negotiation.

^E 0.071 minimum thickness of HSLA

9.3 Cold-rolled carbon sheet, when intended for unexposed applications, is not subject to limitations on degree and frequency of surface imperfections, and restrictions on texture and mechanical properties are not applicable. When ordered as "annealed last," the product will have coil breaks and a tendency toward fluting and stretcher straining. Unexposed cold-rolled sheet may contain more surface imperfections than exposed cold-rolled sheet because steel applications, processing procedures, and inspection standards are less stringent.

9.4 Cold-rolled high-strength low-alloy sheet is supplied with a matte finish, unless otherwise specified.

9.5 The cold-rolled products covered by this specification are furnished with cut edges and square cut ends, unless otherwise specified.

9.6 Oiling:

9.6.1 Plain hot-rolled sheet is customarily furnished not oiled. Oiling must be specified, when required.