

Designation: <del>B283/B283M - 14a</del> <u>B283/B283M - 16</u>

# Standard Specification for Copper and Copper-Alloy Die Forgings (Hot-Pressed)<sup>1</sup>

This standard is issued under the fixed designation B283/B283M; the number immediately following the designation indicates the year of original adoption or, in the case of revision, the year of last revision. A number in parentheses indicates the year of last reapproval. A superscript epsilon  $(\varepsilon)$  indicates an editorial change since the last revision or reapproval.

This standard has been approved for use by agencies of the U.S. Department of Defense.

# 1. Scope\*

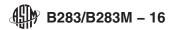
1.1 This specification establishes the requirements for copper and copper alloy die forgings produced by the hot pressing method. The following copper and copper alloys are included:

Copper or Copper Alloy	
UNS No.	Name
C11000	
C11000 C14500	copper
C14500 C14700	copper-tellurium
	copper-sulfur
C27450 C27451	plumbing brass
	plumbing brass
C27453	copper zinc alloy
C35330	leaded brass
C36500	leaded Muntz metal
C37000	free-cutting Muntz metal
C37700	forging brass
C46400	naval brass
C46750	tin brass
0.10200	medium leaded naval brass
C48500	leaded naval brass
C48600	naval brass
C49250	copper-zinc-bismuth alloy
C49255	copper-zinc-bismuth-nickel alloy
C49260	copper-zinc-bismuth alloy
C49300	copper-zinc-tin-bismuth alloy
C49340	copper-zinc-tin-bismuth alloy
https://standards.iteh C49350 alog/s	copper-zinc-tin-bismuth alloy
C49355	bismuth brass
C61900	aluminum bronze
C62300	aluminum bronze, 9 %
C63000	aluminum-nickel bronze
C63200	aluminum-nickel bronze
C64200	aluminum-silicon bronze
C64210	aluminum-silicon bronze, 6.7 %
C65500	high-silicon bronze (A)
C67500	manganese bronze (A)
C67600	
C69300	copper-zinc-silicon
C70620	copper-nickel 90-10
C71520	copper-nickel 70-30
C77400	nickel silver, 45-10
C87700	silicon bronze
C87710	silicon bronze

1.2 *Units*—The values stated in either SI units or inch-pound units are to be regarded separately as standard. The values stated in each system may not be exact equivalents; therefore, each system shall be used independently of the other. Combining values from the two systems may result in non-conformance with the standard.

<sup>&</sup>lt;sup>1</sup> This specification is under the jurisdiction of ASTM Committee B05 on Copper and Copper Alloys and is the direct responsibility of Subcommittee B05.02 on Rod, Bar, Wire, Shapes and Forgings.

Current edition approved Sept. 1, 2014April 1, 2016. Published October 2014June 2016. Originally approved in 1953. Last previous edition approved in 2014 as B283/B283M – 14a. DOI: 10.1520/B0283\_B0283M-14A.10.1520/B0283\_B0283M-16.



Note 1—Nominal composition and relative forgeability ratings are given in Appendix X1. Copper-nickel alloys C70620 and C71520 are intended for welded applications with seawater exposure.

Note 2—Guidelines for design and development of forgings are included in Appendix X2.

Note 3—Wrought product intended for hot forging is described in Specification B124/B124M.

1.3 The following safety caveat pertains only to Section 10 of this specification. This standard does not purport to address all of the safety concerns, if any, associated with its use. It is the responsibility of the user of this standard to establish appropriate safety and health practices and determine the applicability of regulatory limitations prior to use.

#### 2. Referenced Documents

2.1 ASTM Standards:<sup>2</sup>

B124/B124M Specification for Copper and Copper Alloy Forging Rod, Bar, and Shapes

B249/B249M Specification for General Requirements for Wrought Copper and Copper-Alloy Rod, Bar, Shapes and Forgings B846 Terminology for Copper and Copper Alloys

E8/E8M Test Methods for Tension Testing of Metallic Materials

E62 Test Methods for Chemical Analysis of Copper and Copper Alloys (Photometric Methods) (Withdrawn 2010)<sup>3</sup>

E75 Test Methods for Chemical Analysis of Copper-Nickel and Copper-Nickel-Zinc Alloys (Withdrawn 2010)<sup>3</sup>

E478 Test Methods for Chemical Analysis of Copper Alloys

2.2 Other Standards:

ASME Boiler and Pressure Vessel Code<sup>4</sup>

ISO 7602 Determination of Tellurium Content (High Content)—Flame Atomic Absorption Spectrometric Method<sup>5</sup>

JIS H 1068:2005 Method for Determination of Bismuth in Copper and Copper Alloys<sup>6</sup> (Japanese Industrial Standards)

2.3 Military Standards:<sup>7</sup>

MIL-STD-792 Identification Marking Requirements for Special Purpose Components

NAVSEA T9074-AS-GIB-010/271 Requirements for Nondestructive Testing Method

# 3. General Requirements

- 3.1 The following sections of Specification B249/B249M constitute a part of this specification:
- 3.1.1 Terminology,
- 3.1.2 Materials and Manufacture,
- 3.1.3 Workmanship, Finish and Appearance.
- 3.1.4 Sampling,
- 3.1.5 Number of Tests and Retests,
- 3.1.6 Specimen Preparation,
- 3.1.7 Test Methods,
- 3.1.8 Significance of Numerical Limits,
- 3.1.9 Inspection,
- 3.1.10 Rejection and Rehearing,
- 3.1.11 Certification,
- 3.1.12 Test Reports,
- 3.1.13 Packaging and Package Marking, and
- 3.1.14 Supplementary Requirements.
- 3.1.15 In addition, when a section with a title identical to one of those referenced in 3.1, above, appears in this specification, it contains additional requirements that supplement those appearing in Specification B249/B249M.

# 4. Terminology

- 4.1 Definitions:
- 4.1.1 For definitions of terms related to copper and copper alloys, refer to Terminology B846.
- 4.2 Definitions of Terms Specific to This Standard:
- 4.2.1 *hot pressed forging, n*—a product made by pressing a heated blank or section of wrought or cast copper or copper alloy in a closed impression die.

<sup>&</sup>lt;sup>2</sup> For referenced ASTM standards, visit the ASTM website, www.astm.org, or contact ASTM Customer Service at service@astm.org. For *Annual Book of ASTM Standards* volume information, refer to the standard's Document Summary page on the ASTM website.

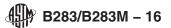
<sup>&</sup>lt;sup>3</sup> The last approved version of this historical standard is referenced on www.astm.org.

<sup>&</sup>lt;sup>4</sup> Available from American Society of Mechanical Engineers (ASME), ASME International Headquarters, Two Park Ave., New York, NY 10016-5990, http://www.asme.org.

<sup>&</sup>lt;sup>5</sup> Available from American National Standards Institute (ANSI), 25 W. 43rd St., 4th Floor, New York, NY 10036, http://www.ansi.org.

<sup>&</sup>lt;sup>6</sup> Available from Japanese Standards Association (JSA), Mita MT Bldg., 3-13-12 Mita, Minato-ku, Tokyo, 108-0073, Japan, http://www.jsa.or.jp.

<sup>&</sup>lt;sup>7</sup> Available from DLA Document Services, Building 4/D, 700 Robbins Ave., Philadelphia, PA 19111-5094, http://quicksearch.dla.mil/.



# 5. Ordering Information

- 5.1 Include the following information when placing orders for products to this specification, as applicable:
- 5.1.1 ASTM designation and year of issue,
- 5.1.2 Copper or Copper Alloy UNS No. designation (Scope),
- 5.1.3 Drawing showing the shape dimensions and tolerances (Dimensions and Permissible Variations),
- 5.1.4 Temper (as specified herein),
- 5.1.5 Quantity: total weight or number of pieces for each form, temper, and copper or copper alloy,
- 5.1.6 When product is purchased for agencies of the U.S. government (as specified herein), and
- 5.1.7 When product must adhere to the requirements of ASME Boiler and Pressure Vessel Code (Mechanical Property Requirements).
  - 5.2 The following requirements are optional and shall be specified in the contract or purchase order.
  - 5.2.1 Certification (as specified herein and Supplementary Requirements),
  - 5.2.2 Mill test report (as specified in B249/B249M), and
  - 5.2.3 Ultrasonic inspection report (Supplementary Requirements).

#### 6. Material and Manufacture

- 6.1 Materials:
- 6.1.1 The material of manufacture shall be a form of rods, billets, or blanks cut from cast or wrought material of one of the copper or copper alloys listed in the Scope of this specification and of purity and soundness as to be suitable for processing in to the products prescribed herein.
  - 6.1.2 In the event heat identification or traceability is required, the purchaser shall specify the details desired.

Note 4—Due to the discontinuous nature of the processing of castings into wrought products, it is not always practical to identify specific casting analysis with a specific quantity of finished material.

- 6.2 *Manufacture*:
- 6.2.1 The product shall be manufactured by hot pressing material between the upper and lower sections of a set of dies conforming to the configuration defined by the purchaser's submitted drawings.
  - 6.2.2 Product of Copper Alloy UNS No. C63000 and C63200 shall be heat treated (as specified herein).

# 7. Chemical Composition

- 7.1 The material shall conform to the chemical composition requirements in Table 1 for the Copper or Copper Alloy UNS No. designation specified in the ordering information.
- 7.2 These composition limits do not preclude the presence of other elements. By agreement between manufacturer and purchaser, limits may be established and analysis required for unnamed elements.
- 7.2.1 For alloys in which copper is listed as "remainder," copper is the difference between the sum of results of all elements determined and 100 %.
- 7.2.2 For alloys in which zinc is listed as "remainder," either copper or zinc may be taken as the difference between the sum of results of all other elements determined and 100 %.
- 7.3 When all elements in Table 1 are determined for Copper Alloy UNS No. C36500, C37000, C46400, C48200, C48500, C48600, the sum of results shall be 99.6 % min, for all other alloys the sum of results shall be 99.5 % min.

# 8. Temper

- 8.1 The standard tempers for products described in this specification are as follows:
- 8.1.1 As hot forged-air cooled M10,
- 8.1.2 As forged-quenched M11,
- 8.1.3 Hot forged and annealed O20.
- 8.2 UNS Alloy Nos. C63000 and C63200 shall be furnished as:
- 8.2.1 Quench hardened and temper annealed, TQ50.
- 8.3 Alloys C70620 and C71520 shall be furnished in the following tempers:
- 8.3.1 As hot forged-air cooled M10, unless,
- 8.3.2 Hot forged and annealed O20 is specified.
- 8.4 Other tempers, shall be subjected to agreement between the manufacturer and the purchaser.

# 9. Mechanical Property Requirements

9.1 Mechanical property requirements are subject to agreement between the manufacturer and the purchaser.

**TABLE 1 Chemical Requirements** 

Copper or	Composition, %													
Copper Alloy UNS No.	Copper	Lead	Tin	Iron	Nickel (incl Co)	Aluminum	Silicon	Manganese	Zinc	Sulfur	Tellurium	Phosphorus	Arsenic	Bismuth
C11000	99.90 <sup>A</sup> min													
C14500 <sup>B</sup>	99.90 <sup>C</sup> min										0.40 - 0.7	$0.004-0.012^{D}$		
C14700 <sup>B</sup>	99.90 <sup>E</sup> min									0.20-0.50		$0.002-0.005^{D}$		
C27450	60.0-65.0	0.25 max		0.35 max					remainder					
C27451	61.0-65.0	0.25 max		0.35 max					remainder			0.05-0.20		
C27453	61.5-63.5	0.25 max	0.15 max	0.15 max					remainder				0.02 - 0.15	
C35330	59.5-64.0	1.5-3.5							remainder				.0225	
C36500	58.0-61.0	0.25 - 0.7	0.25 max	0.15 max					remainder					
C37000	59.0-62.0	0.8 - 1.5		0.15 max					remainder					
C37700	58.0-61.0	1.5-2.5		0.30 max					remainder					
C46400	59.0-62.0	0.20 max	0.50 - 1.0	0.10 max					remainder					
C46750 <sup>F</sup>	59.2-62.5	0.25 max	1.00-1.80	0.10 max	0.50 max				remainder			0.05-0.15		
C48200	59.0-62.0	0.40 - 1.0	0.50 - 1.0	0.10 max					remainder					
C48500	59.0-62.0	1.3-2.2	0.50 - 1.0	0.10 max					remainder					
C48600	59.0-62.0	1.0-2.5	.30-1.5						remainder				.0225	
C49250 <sup>G</sup>	58.0-61.0	0.09 max	0.30 max	0.50 max					remainder					1.8-2.4
C49255 <sup>H</sup>	58.0-60.0	0.01 max	0.50 max	0.10 max	0.10-0.30		0.10 max		remainder			0.10 max		1.7-2.9
C49260 <sup>G</sup>	58.0-63.0	0.09 max	0.50 max	0.50 max			0.10 max		remainder			0.05-0.15		0.50-1.8
C49300 <sup>1</sup>	58.0-62.0	0.01 max	1.0-1.8	0.10 max	1.5 max	0.50 max	0.10 max	0.03 max	remainder			0.20 max		0.50-2.0
C49340 <sup>G</sup>	60.0-63.0	0.09 max	0.50-1.5	0.12 max		TAIL	0.10 max	nain	remainder			0.05-0.15		0.50-2.2
C49350 <sup>J</sup>	61.0-63.0	0.09 max	1.5-3.0	0.12 max			0.30 max		remainder			0.04-0.15		0.50-2.5
C49355 <sup>K</sup>	63.0-69.0	0.09 max	0.50-2.0	0.10 max	ting	• / lata	1.0-2.0	0.10 max	27.0-35.0					0.50-1.5
C61900	remainder	0.02 max	0.6 max	3.0-4.5 <sup>L</sup>	rih2	8.5-10.00	mua	I U.S.II	0.8 max					
C62300	remainder		0.6 max	2.0-4.0	1.0 max	8.5–10.0	0.25 max	0.50 max						
C63000	remainder		0.20 max	2.0-4.0	4.0-5.5	9.0–11.0	0.25 max	1.5 max	0.30 max					
C63200	remainder	0.02 max		$3.5-4.3^{M}$	4.0-4.8	8.7–9.5	0.10 max	1.2-2.0	ew.					
C64200	remainder	0.05 max	0.20 max	0.30 max	0.25 max	6.3–7.6	1.5–2.2	0.10 max	0.50 max				0.09 max	
C64210	remainder	0.05 max	0.20 max	0.30 max	0.25 max	6.3–7.0	1.50-2.0	0.10 max	0.50 max				0.09 max	
C65500	remainder	0.05 max		0.8 max	0.6 max		2.8–3.8	0.50-1.3	1.5 max					
C67500	57.0-60.0	0.20 max	0.50-1.5	0.8–2.0		0.25 max	B283/B28	0.05-0.50	remainder					
C67600	57.0-60.0	0.50-1.0	0.50-1.5	0.40-1.3	//***	111	D203/D20	0.05-0.50	remainder					
C69300	73.0–77.0	0.09 max	0.20 max	0.10 max	0.10 max	ırds.iteh.ai	Ca 2.7-3.4 St	0.10 max	remainder			0.04-0.15		
C70620 <sup>N</sup>	86.5 <sup>A</sup> min	0.02 max		1.0–1.8	9.0–11.0	00 7:500	0 1000	1.0 max	0.50 max	0.02 max		0.02 max		
C71520 <sup>N</sup>	65.0 <sup>A</sup> min	0.02 max		0.40-1.0	29.0–33.0	80e5-63f5	19e1fe63/	ast 1.0 max 3	0.50 max	0.02 max		0.02 max		
C77400	43.0–47.0	0.02 max		0.40 1.0	9.0–11.0				remainder	0.02 max				
C87700°	87.5 min	0.09 max	2.0 max	0.50 max	0.25 max		2.5–3.5	0.8 max	7.0–9.0			0.15 max		
C87710 <sup>O</sup>	84.0 min	0.09 max	2.0 max	0.50 max	0.25 max		3.0-5.0	0.8 max	9.0–11.0			0.15 max		
007710	07.0 111111	0.00 IIIax	L.U IIIAX	0.00 IIIdx	0.20 IIIdx	• • • •	0.0-0.0	U.U IIIAX	J.U -11.U			U. IU IIIdx	• • • •	

A Silver counting as copper.

B Includes oxygen-free or deoxidized grades with deoxidizers (such as phosphorus, boron, lithium, or others) in amount agreed upon.

C This includes copper plus silver plus tellurium plus phosphorus.

<sup>&</sup>lt;sup>D</sup> Other deoxidizers may be used as agreed upon, in which case phosphorus need not be present.

E This includes copper plus silver plus sulfur plus phosphorus.

F Includes antimony 0.05–0.15.

<sup>&</sup>lt;sup>G</sup> Includes cadmium 0.001 % max.

<sup>&</sup>lt;sup>H</sup> Includes cadmium 0.01 max, selenium 0.02–0.07.

<sup>&</sup>lt;sup>1</sup> Includes antimony 0.50 % max, and selenium 0.20 % max.

<sup>&</sup>lt;sup>J</sup> Includes antimony 0.02–0.10 %.


<sup>&</sup>lt;sup>K</sup> Includes Boron 0.001 % max.

<sup>&</sup>lt;sup>L</sup> For boiler code application maximum iron content shall be 4.0 %.

<sup>&</sup>lt;sup>M</sup> Iron content shall not exceed nickel content.

 $<sup>^{\</sup>it N}$  Carbon shall be 0.05 % max.

<sup>&</sup>lt;sup>O</sup>Antimony shall be 0.10 Max.



- 9.2 Product furnished to this specification for UNS Alloy No. C70620 and C71520 and specified to meet the requirements of the *ASME Boiler and Pressure Vessel Code* shall conform to the tensile requirements prescribed in Table 2, when tested in accordance with Test Methods E8/E8M.
- 9.2.1 Acceptance or rejection based upon mechanical properties for UNS Alloy No. C70620 and C71520 shall depend only on tensile strength.

#### 10. Heat Treatment

- 10.1 Product produced from Copper Alloy UNS No. C63200 shall be heat treated as follows:
- 10.1.1 Heat to 1550°F [843°C] minimum for 1 h minimum and quench in water or other suitable medium.
- 10.1.2 Temper Anneal at  $1300 \pm 25^{\circ}$ F [ $704 \pm 14^{\circ}$ C] for 3 to 9 h as required to meet mechanical properties.
- 10.2 Heat treatment of other alloys, if needed, to be established by specific agreement between supplier and purchaser.

# 11. Special Government Requirements

11.1 Product purchased for agencies of the U.S. government shall conform to the additional requirements prescribed in the Supplementary Requirements section of this specification.

# 12. Dimensions Dimensions, Mass, and Permissible Variations

- 12.1 The dimensions and tolerances for forgings shall be those agreed upon between the manufacturer and the purchaser, and such dimensions and tolerances shall be specified on the drawings which form a part of the contract or purchase order.
  - Note 5—Typical tolerances commonly used for forgings are shown in Table X2.1.
  - Note 6—Typical deviations for mismatch, flatness, ejector marks, flash projection, and die parting line are included in the Appendix X2.

# 13. Workmanship, Finish, and Appearance

13.1 The forging process gives to the forgings a surface condition related to the hot forging process itself. Ridges, indentations, folds, shocks from automatic hot forging, smooth flow lines due to brass rod slug positioning and material flow, that do not have deleterious effect in use, shall not be cause for rejection.

# TABLE 2 Tensile Requirements

Diameter or Section Thickness,	Temper Designation	Tensile Strength, min		Yield Strength at 0.5 % Extension Under Load, min		Elongation in 4 × Diameter or	
in. [mm]	Standard Former -	ksi	[MPa] <sup>A</sup>	ksi	[MPa] <sup>A</sup>	- Thickness of Specimen, min, %	
	Copper Allo	y UNS No. (	C27450, C2745	51			
All Sizes	M10 As Hot Forged-Air Cooled	50	[345]	18	[124]	25	
			No. C27453				
All Sizes	M10 As Hot Forged-Air Cooled	49	[340]	29	[200]	30	
nups://standards.iten.ai/			35330 and C37		19e11e03/a	Stm-0283-0283m-10	
Up to 11/2 [38.1], incl	M10 As Hot Forged–Air Cooled	50	[345]	18	[124]	25	
Over 1½ [38.1]	M10 As Hot Forged-Air Cooled	46	[317]	15	[103]	30	
			No. C46400				
All sizes	M10 As Hot Forged–Air Cooled	52	[358]	22	[152]	25	
			No. C46750				
All sizes	M10 As Hot Forged–Air Cooled	45.7	[315]	22.0	[152]	15	
	O20 Hot Forged and Annealed	45.7	[315]	22.0	[152]	15	
	Copper Alloy UNS Nos. C48200, C48						
All sizes	M10 As Hot Forged-Air Cooled	52	[358]	22	[152]	25	
			49340 and C49				
All sizes	M10 As Hot Forged-Air Cooled	50	[345]	20	[140]	20	
			No. C49355				
All Sizes	M10 As Hot Forged-Air Cooled	50	[345]	20	[140]	15	
All Sizes	O20 Hot Forged and Annealed	50	[345]	20	[140]	15	
			No. C64200				
Up to 11/2 [38.1], incl	M10 As Hot Forged-Air Cooled	70	[483]	25	[172]	30	
Over 1½ [38.1]	M10 As Hot Forged–Air Cooled	68	[469]	23	[156]	35	
			No. C69300				
All sizes	M10 As Hot Forged-Air Cooled	65	[450]	26	[180]	15	
	Copper	Alloy UNS I	No. C70620				
Up to 6 [152], incl	M10 As Hot Forged-Air Cooled	45	[310]	18	[124]	30	
Over 6 [152]	M10 As Hot Forged-Air Cooled	40	[276]	15	[103]	30	
All sizes	O20 Hot Forged and Annealed	40	[276]	15	[103]	30	
	Copper	Alloy UNS I	No. C71520				
Up to 6 [152], incl	M10 As Hot Forged – Air Cooled	50	[345]	20	[138]	30	
Over 6 [152]	M10 As Hot Forged – Air Cooled	45	[310]	18	[124]	30	
All sizes	O20 Hot Forged and Annealed	45	[310]	18	[124]	30	
		UNS No. C8	37700 and C87				
All sizes	M10 as Hot Forged-Air Cooled	40	[310]	15	[103]	15	

<sup>&</sup>lt;sup>A</sup> See Appendix X4X5.



13.2 Customer specific requirements for as-forged surface quality shall be by agreement between purchaser and supplier.

#### 14. Test Methods

- 14.1 Chemical Analysis:
- 14.1.1 In case of disagreement, determine the composition using the following methods:

	ASTM Test Method
	E478
	E62
	E62
	JIS H 1068:2005
	E478
<1.3 %	E478, E75 for CuNi
>1.3 %	E478, E75 for CuNi
	E478 (AA)
	E62, E75 for CuNi
<5 %	E478 (photometric)
>5 %	E478 (gravimetric)
	E62
	E62 (perchloric acid)
<1.3 %	E478
>1.3 %	E478
<2 %	E478 (AA)
>2 %	E478 (titrimetric)
	ISO Test Method 7602
	>1.3 %  <5 % >5 %  <1.3 %  >1.3 %  >2 %

14.1.2 Test method(s) to be followed for the determination of element(s) resulting from contractual or purchase order agreement shall be as agreed upon between the manufacturer or supplier and purchaser.

#### 15. Certification

15.1 Certification to this specification is mandatory for product purchased for ASME Boiler and Pressure Vessel applications.

# 16. Keywords

16.1 copper and copper alloy die forgings (hot pressed); die forgings (hot pressed); UNS No. C11000; UNS No. C14500; UNS No. C14700; UNS No. C27450; UNS No. C27451; UNS No. C27453; UNS No. C35330; UNS No. C36500; UNS No. C37000; UNS No. C37700; UNS No. C46400; UNS No. C46750; UNS No. C48200; UNS No. C48500; UNS No. C48600; UNS No. C49250; UNS No. C49255; UNS No. C49260; UNS No. C49300; UNS No. C49340; UNS No. C49350; UNS No. C49355; UNS No. C61900; UNS No. C62300; UNS No. C63200; UNS No. C63200; UNS No. C64200; UNS No. C64210; UNS No. C65500; UNS No. C67500; UNS No. C67600; UNS No. C69300; UNS No. C70620; UNS No. C71520; UNS No. C77400; UNS No. C87700; UNS No. C87710

# SUPPLEMENTARY REQUIREMENTS

The following supplementary requirements shall apply only when specified by the purchaser in the inquiry, contract or order, for agencies of the U.S. government.

- S1. Supplementary Requirements S1, S2, and S4 of ASTM B249/B249M shall apply.
- S2. **Identification Marking**—Individual forgings shall be marked with the producer's name or trademark, this ASTM specification number, the UNS number, and the heat number or serial number. The method and location of marking shall be in accordance with MIL-STD-792. If approved by the purchaser, the forgings may be bundled or boxed and each bundle or box provided with a metal or oil-proof tag showing the above information.
  - S2.1 Sampling—The lot size, portion size, and selection of sample pieces shall be as follows: