

SLOVENSKI STANDARD SIST EN 1021-2:2006

01-marec-2006

BUXca Yý U. SIST EN 1021-2:1995

Pohištvo - Ugotavljanje vžigljivosti oblazinjenega pohištva - 2. del: Vir vžiga: enakovreden plamenu vžigalice

Furniture - Assessment of the ignitability of upholstered furniture - Part 2: Ignition source match flame equivalent iTeh STANDARD PREVIEW

Möbel - Bewertung der Entzündbarkeit von Polstermöbeln - Teil 2: Eine einem Streichholz vergleichbare Gasflamme als Zündquelle SIST EN 1021-2:2006

https://standards.iteh.ai/catalog/standards/sist/016eb669-f6ee-4082-8807-

Ameublement - Évaluation de l'allumabilité des meubles rembourrés - Partie 2: Source d'allumage : flamme équivalente a celle d'une allumette

Ta slovenski standard je istoveten z: EN 1021-2:2006

ICS:

13.220.40	Sposobnost vžiga in obnašanje materialov in proizvodov pri gorenju
97.140	Pohištvo

behaviour of materials and products Furniture

Ignitability and burning

SIST EN 1021-2:2006

en,fr,de

SIST EN 1021-2:2006

iTeh STANDARD PREVIEW (standards.iteh.ai)

<u>SIST EN 1021-2:2006</u> https://standards.iteh.ai/catalog/standards/sist/016eb669-f6ee-4082-8807-7079ba2f901f/sist-en-1021-2-2006

SIST EN 1021-2:2006

EUROPEAN STANDARD NORME EUROPÉENNE EUROPÄISCHE NORM

EN 1021-2

February 2006

ICS 13.220.40; 97.140

Supersedes EN 1021-2:1993

English Version

Furniture - Assessment of the ignitability of upholstered furniture - Part 2: Ignition source match flame equivalent

Ameublement - Évaluation de l'allumabilité des meubles rembourrés - Partie 2: Source d'allumage flamme équivalente à une allumette Möbel - Bewertung der Entzündbarkeit von Polstermöbeln -Teil 2: Eine einem Streichholz vergleichbare Gasflamme als Zündquelle

This European Standard was approved by CEN on 16 December 2005.

CEN members are bound to comply with the CEN/CENELEC Internal Regulations which stipulate the conditions for giving this European Standard the status of a national standard without any alteration. Up-to-date lists and bibliographical references concerning such national standards may be obtained on application to the Central Secretariat or to any CEN member.

This European Standard exists in three official versions (English, French, German). A version in any other language made by translation under the responsibility of a CEN member into its own language and notified to the Central Secretariat has the same status as the official versions.

CEN members are the national standards bodies of Austria, Belgium Cyprus, Czech Republic, Denmark, Estonia, Finland, France, Germany, Greece, Hungary, Iceland, Ireland, Italy, Latvia, Lithuania, Luxembourg, Malta, Netherlands, Norway, Poland, Portugal, Romania, Slovakia, Slovenia, Spain, Sweden, Switzerland and United Kingdom. <u>SIST EN 1021-2:2006</u>

https://standards.iteh.ai/catalog/standards/sist/016eb669-f6ee-4082-8807-7079ba2f901f/sist-en-1021-2-2006



EUROPEAN COMMITTEE FOR STANDARDIZATION COMITÉ EUROPÉEN DE NORMALISATION EUROPÄISCHES KOMITEE FÜR NORMUNG

Management Centre: rue de Stassart, 36 B-1050 Brussels

© 2006 CEN All rights of exploitation in any form and by any means reserved worldwide for CEN national Members. Ref. No. EN 1021-2:2006: E

Contents

Page

	ord	
Introdu	ction	4
1	Scope	5
2	Terms and definitions	5
3	Criteria of ignition	5
4	Principle	6
5	Health and safety of operators	6
6	Apparatus	
7	Preparation and conditioning	11
8	Test assembly	11
9	Ignition source application	12
10	Test report	15
Annex	Test report A (informative) Guidance notes for designers and specifiers	17
Annex	B (informative) Model (eport formar ds.itch.ai)	19
Annex	C (informative) Cleaning of a rig	20
	D (normative) Water soak procedures 1021-2:2006 https://standards.iteh.ai/catalog/standards/sist/016eb669-f6ee-4082-8807- 7079ba2f901f/sist-en-1021-2-2006	

Foreword

This European Standard (EN 1021-2:2006) has been prepared by Technical Committee CEN/TC 207 "Furniture", the secretariat of which is held by UNI.

This European Standard shall be given the status of a national standard, either by publication of an identical text or by endorsement, at the latest by August 2006, and conflicting national standards shall be withdrawn at the latest by August 2006.

This European Standard supersedes EN 1021-2:1993.

According to the CEN/CENELEC Internal Regulations, the national standards organizations of the following countries are bound to implement this European Standard: Austria, Belgium, Cyprus, Czech Republic, Denmark, Estonia, Finland, France, Germany, Greece, Hungary, Iceland, Ireland, Italy, Latvia, Lithuania, Luxembourg, Malta, Netherlands, Norway, Poland, Portugal, Romania, Slovakia, Slovenia, Spain, Sweden, Switzerland and United Kingdom.

iTeh STANDARD PREVIEW (standards.iteh.ai)

<u>SIST EN 1021-2:2006</u> https://standards.iteh.ai/catalog/standards/sist/016eb669-f6ee-4082-8807-7079ba2f901f/sist-en-1021-2-2006

Introduction

This European Standard is one of a series of standards concerned with the ignitability of upholstered furniture using various ignition sources. The ignition source used in this European Standard is a gas flame equivalent to a match flame.

iTeh STANDARD PREVIEW (standards.iteh.ai)

<u>SIST EN 1021-2:2006</u> https://standards.iteh.ai/catalog/standards/sist/016eb669-f6ee-4082-8807-7079ba2f901f/sist-en-1021-2-2006

1 Scope

This European Standard specifies a test method to assess the ignitability of material combinations, such as covers and fillings used in upholstered seating, when subjected to a small flame as an ignition source.

The test measures only the ignitability of a combination of materials used in upholstered seating and not the ignitability of a particular finished item of furniture incorporating these materials. They give an indication of, but cannot guarantee, the ignition behaviour of the finished item of furniture.

NOTE Test specimens prepared from materials taken from furniture that has been used may give different results to the same materials before use.

2 Terms and definitions

For the purposes of this European Standard, the following terms and definitions apply.

2.1

progressive smouldering

exothermic oxidation, not accompanied by flaming, that is self-propagating, i.e. independent of the ignition source. It may or may not be accompanied by incandescence

2.2 iTeh STANDARD PREVIEW

undergoing combustion in the gaseous phase with the emission of light

2.3 Cover

SIST EN 1021-2:2006

2.3.1 https://standards.iteh.ai/catalog/standards/sist/016eb669-f6ee-4082-8807outer cover 7079ba2f901f/sist-en-1021-2-2006

2.3.2

inner cover

thin layer of material used between the outer cover and the upholstery filling. Any inner cover greater than nominally 2 mm thick is part of the filling for test purposes

NOTE The term "interliner" is no longer used because it is non-specific and has been applied to different components within the composite.

2.4

filling

main upholstery material contained by the outer cover and (if used) the inner cover. It may consist of several different materials including any inner cover nominally greater than 2 mm thick

3 Criteria of ignition

3.1 **Progressive smouldering ignition**

For the purposes of European Standard, all the following types of behaviour are considered to be progressive smouldering ignitions:

a) any test assembly that displays escalating combustion behaviour so that it is unsafe to continue and test and active extinction is necessary;

- b) any test assembly that smoulders until it is largely consumed within the test duration;
- c) any test assembly that smoulders to the extremities of the specimen, viz. upper or lower margins, either side or to its full thickness, within the duration of the test;
- d) any test assembly that smoulders after one hour from the beginning of the test;
- e) any test assembly that, on final examination (see 9.3) shows evidence of active smouldering.

NOTE In practice it has been found that there is usually a clear distinction between materials which may char under the influence of the ignition source but which do not propagate further (non-progressive combustion) and those where smouldering develops in extent and spreads (progressive combustion).

3.2 Flaming ignition

For the purposes of this European Standard, all the following types of behaviour are considered to be flaming ignitions:

- a) any test assembly that displays escalating combustion behaviour so that it is unsafe to continue the test and active extinction is necessary;
- b) any test assembly that burns until it is essentially consumed within the test duration;
- c) any test assembly on which any flame front reaches the lower margin, either side or passes through its full thickness within the duration of the test; **REVIEW**
- d) any flaming which continues for more than 120 s after removal of the burner tube. (standards.iten.al)

4 Principle <u>SIST EN 1021-2:2006</u>

https://standards.iteh.ai/catalog/standards/sist/016eb669-f6ee-4082-8807-

To subject an assembly of upholstery materials to a gas flame ignition source. The assembly is arranged to represent in stylised form a junction between a seat and back (or seat and arm) such as might occur in a typical chair. The ignitability of an assembly is determined by applying smokers materials such as a gas flame equivalent to a burning match. The test method measures the ignitability of the overall composite of materials, i.e. outer cover, inner cover, filling etc., as constructed on the test rig. The results shall not be stated as being applicable to the general behaviour of any individual component (see also Annex A).

5 Health and safety of operators

5.1 General

The test method specified in this European Standard presents a considerable hazard; suitable precautions shall be taken.

5.2 Enclosure

For safety, the test should be conducted in a non-combustible fume cupboard. If such a cupboard is not available, a test enclosure should be constructed (see 6.2) so that the operator is protected from the fumes.

5.3 Extinguishers

Adequate means of extinguishing the assembly should be provided, bearing in mind that some combinations may produce severe flaming during the test. A hand and/or fixed water spray which

can be directed over the burning area can be useful. Other means such as suitable fire extinguishers, fire blankets and a bucket of water will assist.

In some cases smouldering may be difficult to extinguish completely and complete immersion in water may be necessary.

6 Apparatus

6.1 Test rig

A suitable test rig is illustrated in Figures 1 and 2. It shall consist of two rectangular frames hinged together and capable of being locked at right angles to each other.

The sides and hinge edges of the frames shall be made from nominal 25 mm x 3 mm flat steel bar and shall securely hold mesh steel platforms set (6 ± 1) mm below the top edge of the frames (mesh size should be such that an open mesh area of approximately 15 mm² to 150 mm² exists).

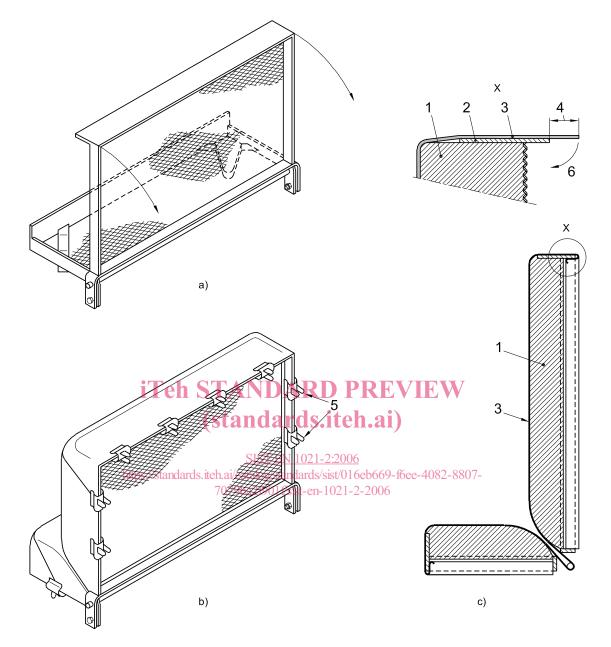
The upper edge of the vertical frame and the front edge of the horizontal frame shall be steel end plates 450 mm x 65 mm x 3 mm to prevent the test filling moving during the assembly of the test specimen (see Figures 1 and 2).

The internal width and height of the back frame shall be $(450 \pm 2) \text{ mm x} (300 \pm 2) \text{ mm}$ and the width and depth of the base frame $(450 \pm 2) \text{ mm x} (150 \pm 2) \text{ mm}$. A standard edging section may be used around the mesh steel platform to give protection and greater rigidity.

The sides of the frame shall extend beyond the back of each frame to provide for the hinge holes and to form the back legs. The hinge rod shall be of nominal 10 mm diameter steel, continuous across the back of the rig and its axis ($22,5 \pm 0,5$) mm beyond the back member of each frame. SIST EN 1021-2:2006

> https://standards.iteh.ai/catalog/standards/sist/016eb669-f6ee-4082-8807-7079ba2f901f/sist-en-1021-2-2006

SIST EN 1021-2:2006



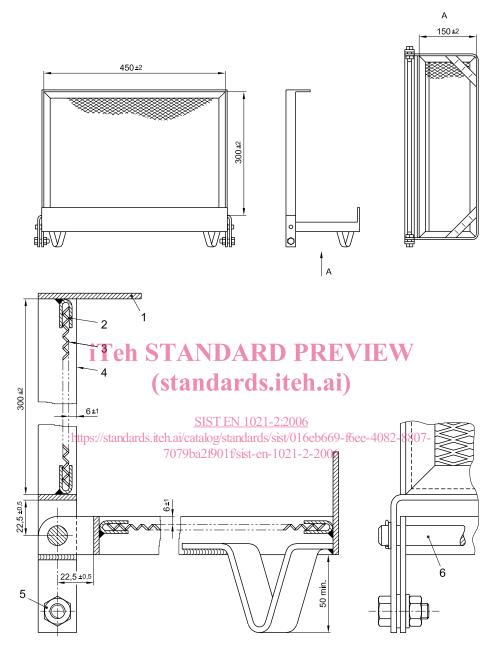
Key

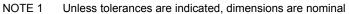
- a) test rig
- b) test rig with cover and fillings
- c) vertical section
- X detail of fitting cover to frame
- 1 filling
- 2 end plate of frame
- 3 cover
- 4 overlap 20 mm
- 5 clips
- 6 fold cover overlap under frame to touch the steel mesh supporting the filling and fasten with clips as below

Figure 1 — Test rig assembly

EN 1021-2:2006 (E)

Dimensions in millimetres





NOTE 2 All parts are made of steel

Key

- 1 end plate of frame 65 mm x 3 mm
- 2 edging section
- 3 expanded metal mesh size 28 mm x 6 mm (see 6.1)
- 4 side member of frame 25 x 3 mm
- 5 M10 bolt, nut and washers
- 6 Ø 10 hinge rod

Figure 2 — Test rig detail