## International Standard



INTERNATIONAL ORGANIZATION FOR STANDARDIZATION●MEЖДУНАРОДНАЯ ОРГАНИЗАЦИЯ ПО СТАНДАРТИЗАЦИИ●ORGANISATION INTERNATIONALE DE NORMALISATION

### Hexagon nuts, style 1 — Product grades A and B

Écrous hexagonaux, style 1 - Classes de produit A et B

First edition - 1979-07-01

## iTeh STANDARD PREVIEW (standards.iteh.ai)

ISO 4032:1979 https://standards.iteh.ai/catalog/standards/sist/130dab77-18cf-4973-93f0-923c7114bab3/iso-4032-1979

UDC 621.882.31

Descriptors: fasteners, nuts, hexagonal nuts, specifications, dimensions, designation.

Ref. No. ISO 4032-1979 (E)

4032-1979 (E

#### **FOREWORD**

ISO (the International Organization for Standardization) is a worldwide federation of national standards institutes (ISO member bodies). The work of developing International Standards is carried out through ISO technical committees. Every member body interested in a subject for which a technical committee has been set up has the right to be represented on that committee. International organizations, governmental and non-governmental, in liaison with ISO, also take part in the work.

Draft International Standards adopted by the technical committees are circulated to the member bodies for approval before their acceptance as International Standards by the ISO Council.

International Standard ISO 4032 was developed by Technical Committee ISO/TC 2, Fasteners, and was circulated to the member bodies in December 1977.

It has been approved by the member bodies of the following countries:

Australia Hungary Poland 2:1979

Belgium India/standards.iteh.ai/cataloghomania/sist/130dab77-18cf-4973-93f0-

Brazil Ireland 923c71 South Africa; Rep.76f
Canada Israel Spain

Chile Italy Sweden
Czechoslovakia Korea, Rep. of Switzerland
Denmark Mexico Turkey

Egypt, Arab Rep. of Netherlands United Kingdom

Finland New Zealand USA Germany, F.R. Norway Yugoslavia

The member bodies of the following countries expressed disapproval of the document on technical grounds:

France USSR

### Hexagon nuts, style 1 — Product grades A and B

# iTeh STANDARD PREVIEW (standards.iteh.ai)

#### **0 INTRODUCTION**

This International Standard is part of the complete ISO product standards series on hexagon drive fasteners. The series comprises:

923c7114bab3/so-403 ISO 261, ISO 898, ISO 965, ISO 4759/1.

- a) Hexagon head bolts (ISO 4014, ISO 4015 and ISO 4016)
- b) Hexagon head screws (ISO 4017 and ISO 4018)
- c) Hexagon nuts (ISO 4032, ISO 4033, ISO 4034, ISO 4035 and ISO 4036)
- d) Hexagon flanged bolts
- e) Hexagon flanged screws
- f) Hexagon flanged nuts
- g) Structural bolting

(in preparation)

#### 1 SCOPE AND FIELD OF APPLICATION

This International Standard gives specifications for hexagon nuts, style 1, with metric dimensions and thread diameters from 1,6 up to and including 36 mm, with product grade A for sizes  $\leq$  M16 and product grade B for sizes > M16.

If, in special cases, specifications other than those listed in this International Standard are required, they should be selected from existing International Standards, for example 150,261, ISO 898, ISO 965, ISO 4759/1.

NOTE - For hexagon nuts style 2, see ISO 4033.

#### 2 REFERENCES

ISO 261, ISO general purpose metric screw threads - General plan.

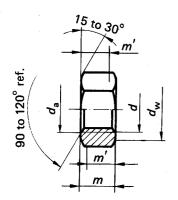
ISO 898, Mechanical properties of fasteners.

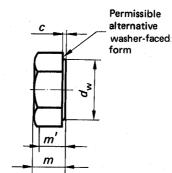
ISO 965, ISO general purpose metric screw threads — Tolerances.

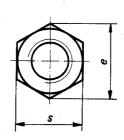
ISO 4759/1, Tolerances for fasteners — Part 1 : Bolts, screws and nuts with thread diameters  $\geq$  1,6  $\leq$  150 mm and product grades A, B and C.

#### ISO 4032-1979 (E)

#### 3 DIMENSIONS







Dimensions in millimetres

Threa	nd size d	M1,6	M2	M2,5	M3	(M3,5)	M4	M5	M6	M8
P	1)	0,35	0,4	0,45	0,5	0,6	0,7	0,8	1	1,25
c	max.	0,2	0,2	0,3	0,4	0,4	0,4	0,5	0,5	0,6
d <sub>a</sub>	min.	1,6	2 1 1	en <sub>2,5</sub>	AI3 DA	K <sub>3,5</sub> / P	KLVI	L <sub>5</sub> V	6	8
	max.	1,84	2,3	2,9(St	ar <sup>3,45</sup> ar	ds.itel	1.46)	5,75	6,75	8,75
 d <sub>w</sub> .	min.	2,4	3,1	4,1	4,6	5,1	5,9	6,9	8,9	11,6
e	min.	3,41	4,32	5,45	6, <u>010 4</u>	032:6,589	7,66	8,79	11,05	14,38
m	max.	1,3	https://st	andards.iteh.a	/catalog/stan	dards/sist/13(	dab37-18cf	497 <b>3</b> -93f0-	5,2	6,8
	min.	1,05	1,35	1,75	2,15	2,55	2,9	4,4	4,9	6,44
m'	min.	0,84	1,08	1,4	1,72	2,04	2,32	3,52	3,92	5,15
s	max.	3,2	4	5	5,5	6	7	8	10	13
	min.	3,02	3,82	4,82	5,32	5,82	6,78	7,78	9,78	12,73

Thread size d		M10	M12	(M14)	M16	M20	M24	M30	M36
P	1)	1,5	1,75	2	2	2,5	3	3,5	4
С	max.	0,6	0,6	0,6	0,8	8,0	0,8	0,8	0,8
d <sub>a</sub>	min.	10	12	14	16	20	24	30	36
	max.	10,8	13	15,1	17,3	21,6	25,9	32,4	38,9
d <sub>w</sub>	min.	14,6	16,6	19,6	22,5	27,7	33,2	42,7	51,1
e	min.	17,77	20,03	23,35	26,75	32,95	39,55	50,85	60,79
m	max.	8,4	10,8	12,8	14,8	18	21,5	25,6	31
	min.	8,04	10,37	12,1	14,1	16,9	20,2	24,3	29,4
m'	min.	6,43	8,3	9,68	11,28	13,52	16,16	19,44	23,52
s	max.	16	18	21	24	30	36	46	55
	min.	15,73	17,73	20,67	23,67	29,16	35	45	53,8

<sup>1)</sup> P = pitch of the thread.

Sizes in brackets should be avoided if possible.

#### **4 SPECIFICATIONS AND REFERENCE STANDARDS**

Material		Steel				
Thread	Tolerance	6Н				
i nread	International Standards	ISO 261, ISO 965				
Mochanical manager	Classes	< M3 : 6 ≥ M3 : 6 — 8 — 10				
Mechanical properties	International Standard	ISO 898/2				
•	Product grade	A for products with $d \le M$ 16 B for products with $d > M$ 16				
Tolerances	International Standard	ISO 4759/1				
. , , ,		as processed				
		Requirements for electroplating are covered in ISO <sup>1)</sup>				
Finish		If different electroplating requirements are desired or if requirements are needed for other finishes, they should be negotiated between customer and supplier.				
Acceptability	iTeh STANI	For acceptance procedure see ISO 1)				

<sup>1)</sup> In preparation.

## (standards.iteh.ai)

#### 5 DESIGNATION

ISO 4032:1979

https://standards.iteh.ai/catalog/standards/sist/130dab77-18cf-4973-93f0-

Example for the designation of a hexagon nut with metric thread 2 # M12 and property class 10:

Hexagon nut ISO 4032 M12-10

#### ANNEX

This annex is included for explanatory and informative purposes only and is not to be considered as part of this International Standard.

This International Standard incorporates some changes, primarily in width across flats, from the previous metric practice in a number of countries. These changes were made to achieve international agreement and to improve product design and utilization of material.

At its meeting in May 1977, ISO/TC 2 studied several technical reports analysing design considerations influencing determination of the best series of widths across flats for hexagon bolts, screws and nuts. A primary technical objective was to achieve a logical ratio between underhead bearing surface area (which determines the magnitude of

TARLE 1

TABLE 1						
Nominal thread diameter mm	Width across flats	Annular bearing area Thread stress area				
5	8	1,08				
6		Hen,44 LAINL				
8	13	1,23 Stand				
	15	0,90				
10	16	1,30 S				
	17 ,	https://standards.iteh.a/catalog/ 1,73 923c71 4				
4.0	18	0,91				
12	19	1,16				
4.4	21	0,96				
.14	22	1,24				
16	24	1,02				
20	30	0,95				
24	36	0,86				
30	46	1,02				
36	55	1,04				

<sup>\*</sup> Calculation based on clearance holes ISO 273 (revised), medium series.

the compressive stress on the bolted members) and the tensile stress area of the screw thread (which governs the clamping force which can be developed by tightening the fastener).  $^{\dagger}$ 

Table 1 lists the ratios for the sizes selected by ISO/TC 2 to be ISO standard (bold type) and in addition four sizes (light type) which currently are being produced and used in substantial quantities in many countries of the world.

The four sizes (widths across flats of 15, 17, 19 and 22 mm) will be phased out of production and use. During a transitional period, to assist designers and manufacturers, and in particular to give needed information for maintenance and repair requirements, the dimensions of the four sizes are given in table 2.

TABLE 2

Thread	l size d	М	10	M12	M14	
P	1)		,5	1,75	2	
d <sub>w</sub>	min.	13,6	15,6	17,4	20,4	
e D	min.	16,64	18,90	21,10	24,49	
	max.	9,10	8,00	10,13	11,83 .	
d <b>s.ite</b> h	1.21min.	8,74	7,64	9,70	11,40	
m'	min.	7,0	6,1	7,8	9,1	
32:1979	max.	15	17	19	22	
ards/sist/130 /iso_4032_19	dab77 <del>-18cf-</del> 379 min.	14,73	16,73	18,67	21,67	

1) P = pitch of the thread.

<sup>†</sup> The calculation technique is presented in TC 2/WG 4 N 43 and the ratios computed for all of the various width across flats/product size combinations examined by ISO/TC 2 are given in document TC 2 N 699.

# iTeh STANDARD PREVIEW (standards.iteh.ai)

ISO 4032:1979 https://standards.iteh.ai/catalog/standards/sist/130dab77-18cf-4973-93f0-923c7114bab3/iso-4032-1979

# iTeh STANDARD PREVIEW (standards.iteh.ai)

ISO 4032:1979 https://standards.iteh.ai/catalog/standards/sist/130dab77-18cf-4973-93f0-923c7114bab3/iso-4032-1979